

## INSTRUCTIONS FOR COMPLETING ROADS & TRANSPORTATION ROAD SIGNS

Print the SIGN CHART to use as a reference guide for coloring.

- 1.) Open the Public Works Week SIGNS TO COLOR and print all or as many of the 12 signs that you want to color.
- 2.) When done attach a straw or popsicle stick (not provided) with tape to the back of the sign.

The next time you are traveling around the County in a car or on the school bus take your SIGN CHART and watch the road for signs on the chart. How many signs can you find? Are they some of the signs you colored?

Enjoy!

County of Ventura
Public Works Agency
Roads & Transportation

#### **SIGN CHART**



STOP SIGN



SPEED LIMIT SIGN



SIGNAL AHEAD SIGN



YIELD SIGN



WORK ZONE SIGN



DETOUR DIRECTIONAL SIGN



FLAGGER AHEAD SIGN



RAILROAD CROSSING SIGN



PEDESTRIAN CROSSING SIGN



INTERSTATE SIGN




WINDING ROAD AHEAD SIGN



HIGHWAY SIGN

## SIGNS


## STOP SIGN




# SPEED LIMIT SIGN

SPED LIMIT

# SIGNAL AHEAD SIGN



## YIELD SIGN



# WORK ZONE SIGN

# WORK ZONE

### **DETOUR SIGN**



# FLAGGER AHEAD SIGN



## RAILROAD CROSSING SIGN



# PEDESTRIAN CROSSING SIGN



## INTERSTATE SIGN



# WINDING ROAD AHEAD SIGN



### **HIGHWAY SIGN**

