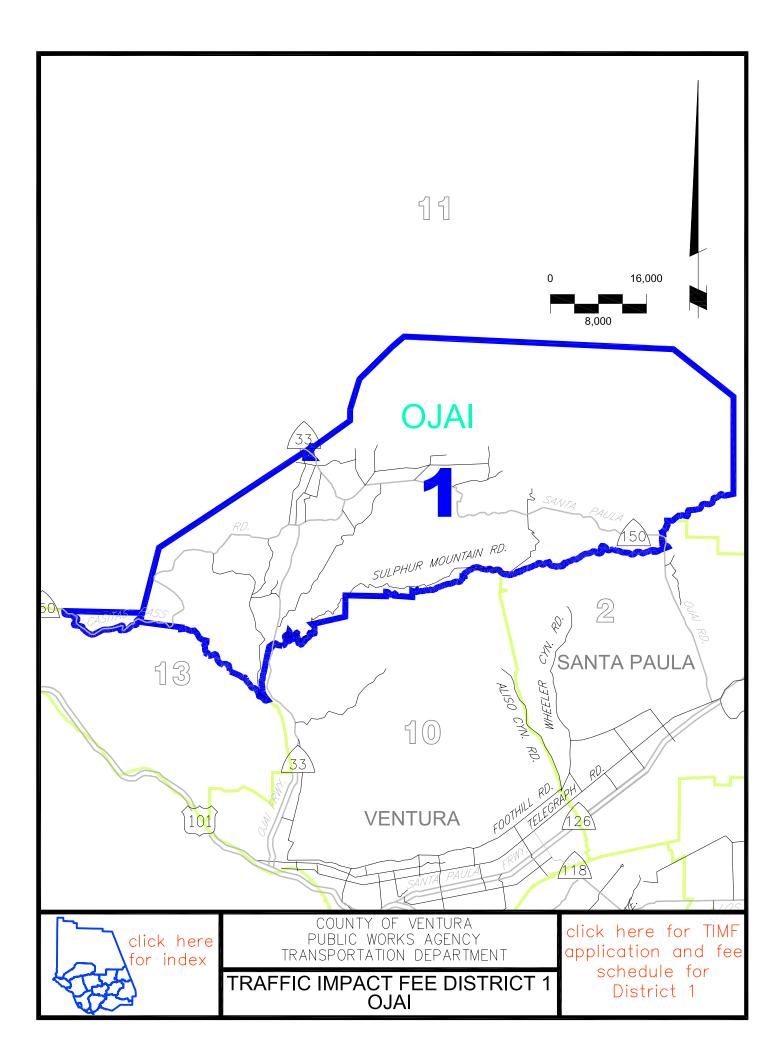


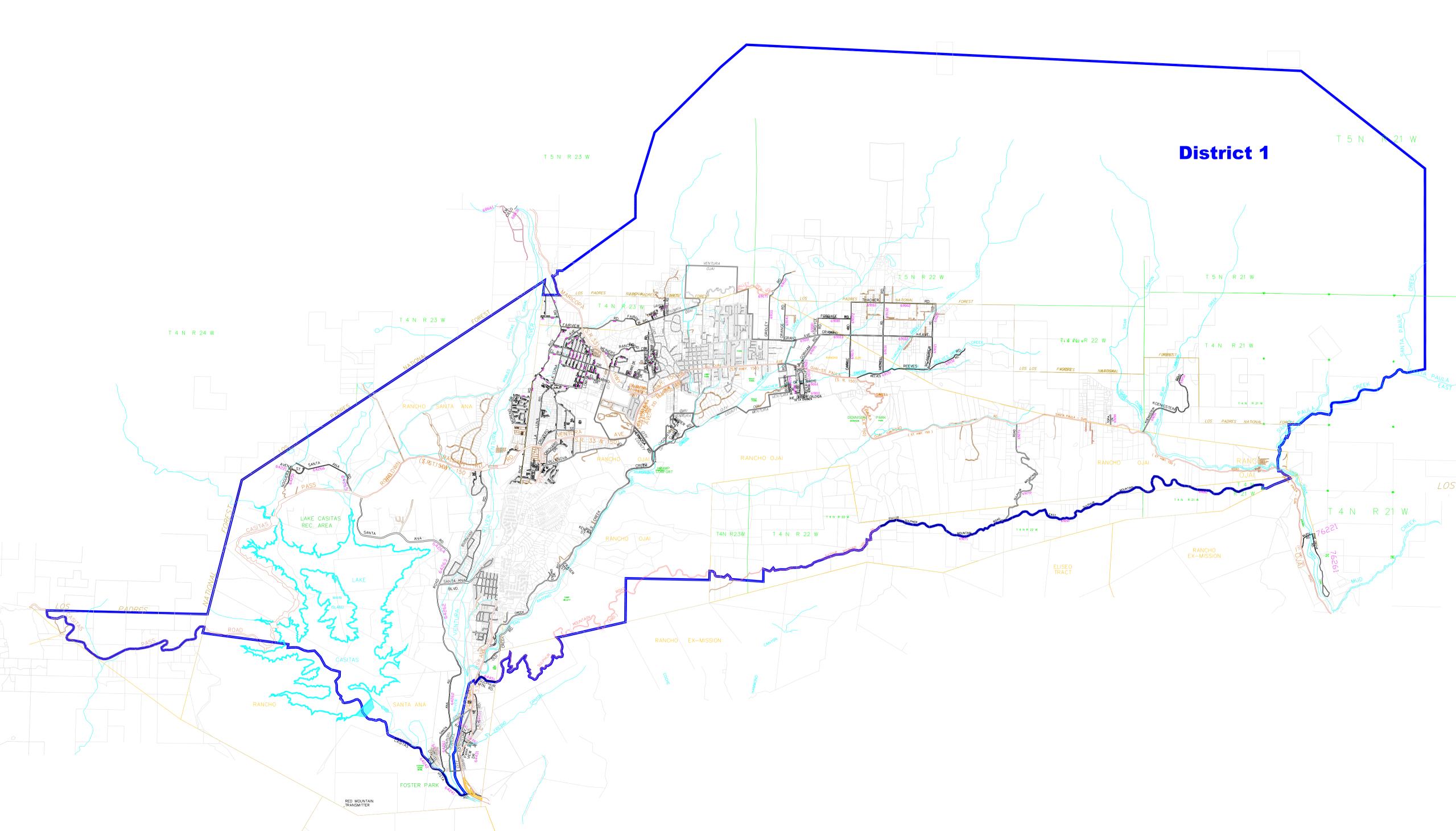
# TIMF DISTRICT FORMS

(click on the area for the TIMF application and fee schedule)

<u>No.</u>	<u>District</u>
1	OJAI
2	SANTA PAULA
3	FILLMORE
4	MOORPARK
5	SIMI VALLEY
6	THOUSAND OAKS
7	CAMARILLO
8	OXNARD
9	PORT HUENEME
10	VENTURA
11	NORTH VENTURA COUNTY
12	CENTRAL VENTURA COUNTY
13	COASTAL AREAS
14	PIRU

District Map Index





					Fee	Number				_	
						Date:				_	
8	TRANS 800 South V	BLIC WORI PORTATION Victoria Avenue, 205) 654-2055	TION FE KS AGENO N DEPART Ventura, CA 9 fax (805) 654	CY FMEN 93003-1 4-5169	<b>T</b> 620			RICT)			
	THIS SECTION	TO BE COM	IPLETED I	BY AP	PLIC	ANT					
Reciprocal Traffic Ventura Traffic Im	nce Number 4246 as approved by the C Agreement, and according to the Chapt pact Mitigation Fee in connection with	the project descr	8 of the Ventu	ıra Cour	nty Ord	inance Code	e, I am p	aying Cou	nty of		
Agent Name:											
Mailing Address:			Mailing Addre								
City & ZIP:		(	City & ZIP: _								
Phone:	<b>4</b>	I	Phone:								
Project Address:											
Project Descripton											
Froject Descripton											
Agent Signature:			Applicant Sig	nature:							
										-1	
										-	
	THIS SECTION TO BE COMP			SPOR			RTMI	ENT			
Land Use	Land Use	Number	Units of	SPOR	Fee	e (\$) per		ENT			
Land Use Category	Land Use Sub-Category		Units of Measure	SPORT	Fee	e (\$) per Unit	<b>RTMI</b> = =	ENT			
Land Use Category	Land Use	Number	Units of Measure DU	SPORT	Fee	e (\$) per	=	ENT			
Land Use Category	Land Use Sub-Category Single Family	Number	Units of Measure	SPORT X X X	Fee	e (\$) per Unit 131.00	=	ENT			
Land Use Category Residential	Land Use Sub-Category Single Family Senior Housing	Number	Units of Measure DU DU	x x x	Fee	e (\$) per Unit 131.00 38.00	= =	ENT		-	
Land Use Category Residential	Land Use Sub-Category Single Family Senior Housing Other Housing	Number	Units of Measure DU DU DU	x x x	Fee \$ \$ \$	e (\$) per Unit 131.00 38.00 94.00	=	ENT			
Land Use Category Residential	Land Use Sub-Category Single Family Senior Housing Other Housing General CommercialRetail	Number	Units of Measure DU DU DU TSF	x x x	Fee \$ \$ \$ \$	e (\$) per Unit 131.00 38.00 94.00 174.00	=				
Land Use Category Residential	Land Use Sub-Category Single Family Senior Housing Other Housing General CommercialRetail General Industrial	Number	Units of Measure DU DU DU TSF TSF	x x x	Fee \$ \$ \$ \$	e (\$) per Unit 131.00 38.00 94.00 174.00 35.00	=				
Land Use Category Residential	Land Use Sub-Category Single Family Senior Housing Other Housing General CommercialRetail General Industrial General Office	Number	Units of Measure DU DU DU TSF TSF	x x x x x x x	Fee \$ \$ \$ \$ \$ \$	e (\$) per Unit 131.00 38.00 94.00 174.00 35.00 141.00 328.00 875.00	=				
Land Use Category Residential	Land Use Sub-Category Single Family Senior Housing Other Housing General CommercialRetail General Industrial General Office Gas Station	Number	Units of Measure DU DU DU TSF TSF TSF VSF	x x x x x x x x x	Fee \$ \$ \$ \$ \$ \$ \$	e (\$) per Unit 131.00 38.00 94.00 174.00 35.00 141.00 328.00 875.00 441.00	=				
Land Use Category Residential	Land Use Sub-CategorySingle FamilySenior HousingOther HousingOther HousingGeneral CommercialRetailGeneral IndustrialGeneral OfficeGas StationAutomatic Car WashSelf Service Car WashHotel	Number	Units of Measure DU DU TSF TSF TSF VSF Site Stall Room	x x x x x x x x x	Fee \$ \$ \$ \$ \$ \$ \$ \$ \$ \$ \$ \$ \$ \$ \$ \$ \$ \$	e (\$) per Unit 131.00 38.00 94.00 174.00 35.00 141.00 328.00 875.00 441.00 100.00	=				
Land Use Category Residential	Land Use Sub-CategorySingle FamilySenior HousingOther HousingGeneral CommercialRetailGeneral IndustrialGeneral OfficeGas StationAutomatic Car WashSelf Service Car WashHotelFood Service Quality	Number	Units of Measure DU DU TSF TSF VSF Site Stall	x x x x x x x x x x x x x x	Fee \$ \$ \$ \$ \$ \$ \$ \$ \$ \$ \$ \$ \$ \$ \$ \$ \$ \$	e (\$) per Unit 131.00 38.00 94.00 174.00 35.00 141.00 328.00 875.00 441.00	=				
Land Use Category Residential	Land Use Sub-CategorySingle FamilySenior HousingOther HousingOther HousingGeneral CommercialRetailGeneral IndustrialGeneral OfficeGas StationAutomatic Car WashSelf Service Car WashHotelFood Service QualityFood Service High TurnoverSitdown	Number	Units of Measure DU DU TSF TSF TSF VSF Site Stall Room	x x x x x x x x x x x x x	Fee \$ \$ \$ \$ \$ \$ \$ \$ \$ \$ \$ \$ \$ \$ \$ \$ \$ \$	e (\$) per Unit 131.00 38.00 94.00 174.00 35.00 141.00 328.00 875.00 441.00 683.00 1,421.00	=				
Land Use Category Residential Commercial/ Industrial	Land Use Sub-CategorySingle FamilySenior HousingOther HousingOther HousingGeneral CommercialRetailGeneral IndustrialGeneral OfficeGas StationAutomatic Car WashSelf Service Car WashHotelFood Service QualityFood Service High Turnover	Number	Units of Measure DU DU DU TSF TSF VSF Site Stall Room TSF	X X X X X X X X X X X X X	Fec \$ \$ \$ \$ \$ \$ \$ \$ \$ \$ \$ \$ \$ \$ \$ \$ \$ \$ \$	e (\$) per Unit 131.00 38.00 94.00 174.00 35.00 141.00 875.00 441.00 100.00 683.00	=				
Land Use Category Residential Commercial/ Industrial	Land Use Sub-CategorySingle FamilySenior HousingOther HousingOther HousingGeneral CommercialRetailGeneral IndustrialGeneral OfficeGas StationAutomatic Car WashSelf Service Car WashHotelFood Service QualityFood Service High TurnoverSitdown	Number	Units of Measure DU DU DU TSF TSF VSF Site Stall Room TSF TSF	X X X X X X X X X X X X X X	Fee \$ \$ \$ \$ \$ \$ \$ \$ \$ \$ \$ \$ \$ \$ \$ \$ \$ \$	e (\$) per Unit 131.00 38.00 94.00 174.00 35.00 141.00 328.00 875.00 441.00 683.00 1,421.00					
Land Use Category Residential Commercial/ Industrial	Land Use Sub-CategorySingle FamilySenior HousingOther HousingOther HousingGeneral CommercialRetailGeneral IndustrialGeneral OfficeGas StationAutomatic Car WashSelf Service Car WashHotelFood Service QualityFood Service High TurnoverSitdownFood Service Fast Food	Number	Units of Measure DU DU TSF TSF VSF Site Stall Room TSF TSF TSF	x x x x x x x x x x x x x x x x x x x	Fec \$ \$ \$ \$ \$ \$ \$ \$ \$ \$ \$ \$ \$ \$ \$ \$ \$ \$ \$	e (\$) per Unit 131.00 38.00 94.00 174.00 35.00 141.00 328.00 875.00 441.00 100.00 683.00 1,421.00 1,991.00					
Land Use Category Residential Commercial/ Industrial	Land Use Sub-CategorySingle FamilySenior HousingOther HousingOther HousingGeneral CommercialRetailGeneral IndustrialGeneral OfficeGas StationAutomatic Car WashSelf Service Car WashHotelFood Service QualityFood Service High TurnoverSitdownFood Service Fast FoodHospitals General	Number	Units of Measure DU DU TSF TSF VSF Site Stall Room TSF TSF TSF	x x x x x x x x x x x x x x x x x x x	Fec \$ \$ \$ \$ \$ \$ \$ \$ \$ \$ \$ \$ \$ \$ \$ \$ \$ \$ \$	e (\$) per Unit 131.00 38.00 94.00 174.00 35.00 141.00 328.00 875.00 441.00 683.00 1,421.00 1,421.00 1,66.00					
Land Use Category Residential Commercial/ Industrial Hospitals Care Facilities	Land Use Sub-CategorySingle FamilySenior HousingOther HousingOther HousingGeneral CommercialRetailGeneral IndustrialGeneral OfficeGas StationAutomatic Car WashSelf Service Car WashHotelFood Service QualityFood Service High TurnoverSitdownFood Service Fast FoodHospitals GeneralConvalescent	Number	Units of Measure DU DU TSF TSF VSF Site Stall Room TSF TSF TSF TSF TSF Bed	x x x x x x x x x x x x x x x x x x x	Fec \$ \$ \$ \$ \$ \$ \$ \$ \$ \$ \$ \$ \$	e (\$) per Unit 131.00 38.00 94.00 174.00 35.00 141.00 328.00 875.00 441.00 100.00 683.00 1,420.00 1,991.00 166.00 23.00					
Land Use Category Residential Commercial/ Industrial Hospitals Care Facilities	Land Use Sub-CategorySingle FamilySenior HousingOther HousingOther HousingGeneral CommercialRetailGeneral IndustrialGeneral OfficeGas StationAutomatic Car WashSelf Service Car WashHotelFood Service QualityFood Service High Turnover SitdownFood Service Fast FoodHospitals GeneralConvalescentDay Care	Number of Units	Units of Measure DU DU TSF TSF VSF Site Stall Room TSF TSF TSF TSF TSF Bed Person	x x x x x x x x x x x x x x x x x x x	Fec \$ \$ \$ \$ \$ \$ \$ \$ \$ \$ \$ \$ \$	e (\$) per Unit 131.00 38.00 94.00 174.00 35.00 141.00 328.00 875.00 441.00 683.00 1,421.00 1,421.00 1,421.00 1,66.00 23.00 13.00					
Land Use Category Residential Commercial/ Industrial Hospitals Care Facilities	Land Use Sub-CategorySingle FamilySenior HousingOther HousingOther HousingGeneral CommercialRetailGeneral IndustrialGeneral OfficeGas StationAutomatic Car WashSelf Service Car WashHotelFood Service QualityFood Service High Turnover SitdownFood Service Fast FoodHospitals GeneralConvalescentDay CareCase by Case	Number of Units	Units of Measure DU DU TSF TSF VSF Site Stall Room TSF TSF TSF TSF TSF Bed Person	x x x x x x x x x x x x x x x x x x x	Fec \$ \$ \$ \$ \$ \$ \$ \$ \$ \$ \$ \$ \$	e (\$) per Unit 131.00 38.00 94.00 174.00 35.00 141.00 328.00 875.00 441.00 683.00 1,421.00 1,421.00 1,421.00 1,421.00 1,66.00 23.00 13.00					8

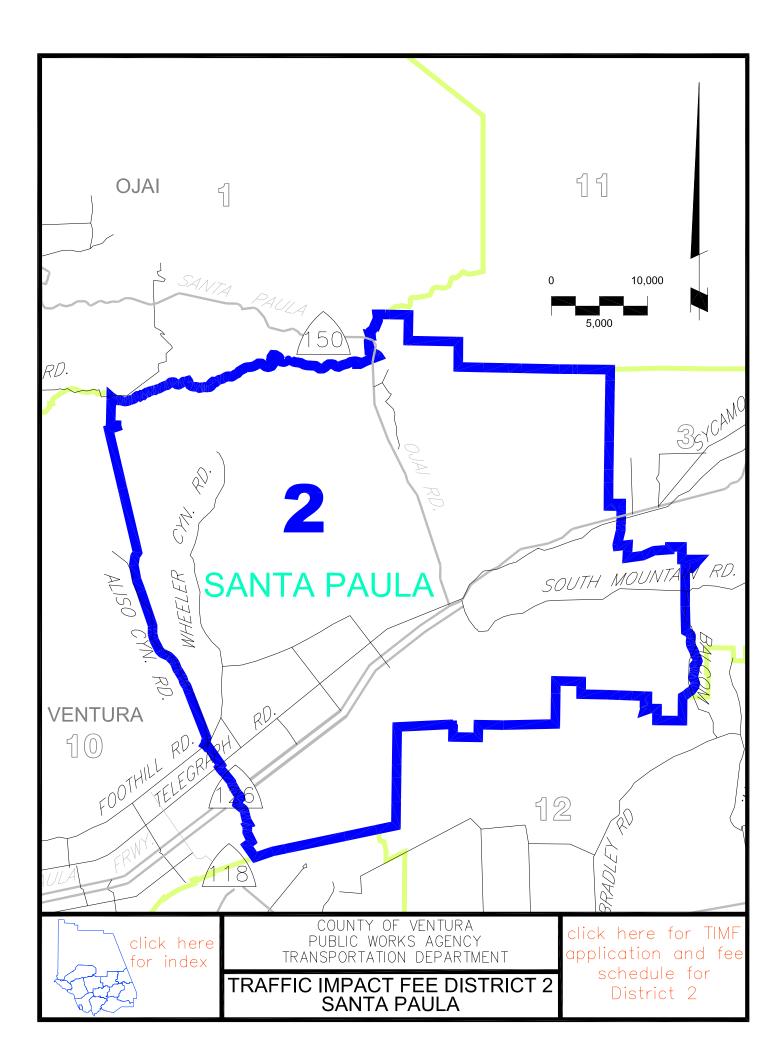
# County of Ventura CITY OF OJAI TRAFFIC IMPACT MITIGATION FEE IN ACCORDANCE WITH THE OJAI RECIPROCAL TRAFFIC AGREEMENT FEE CALCULATION WORKSHEET

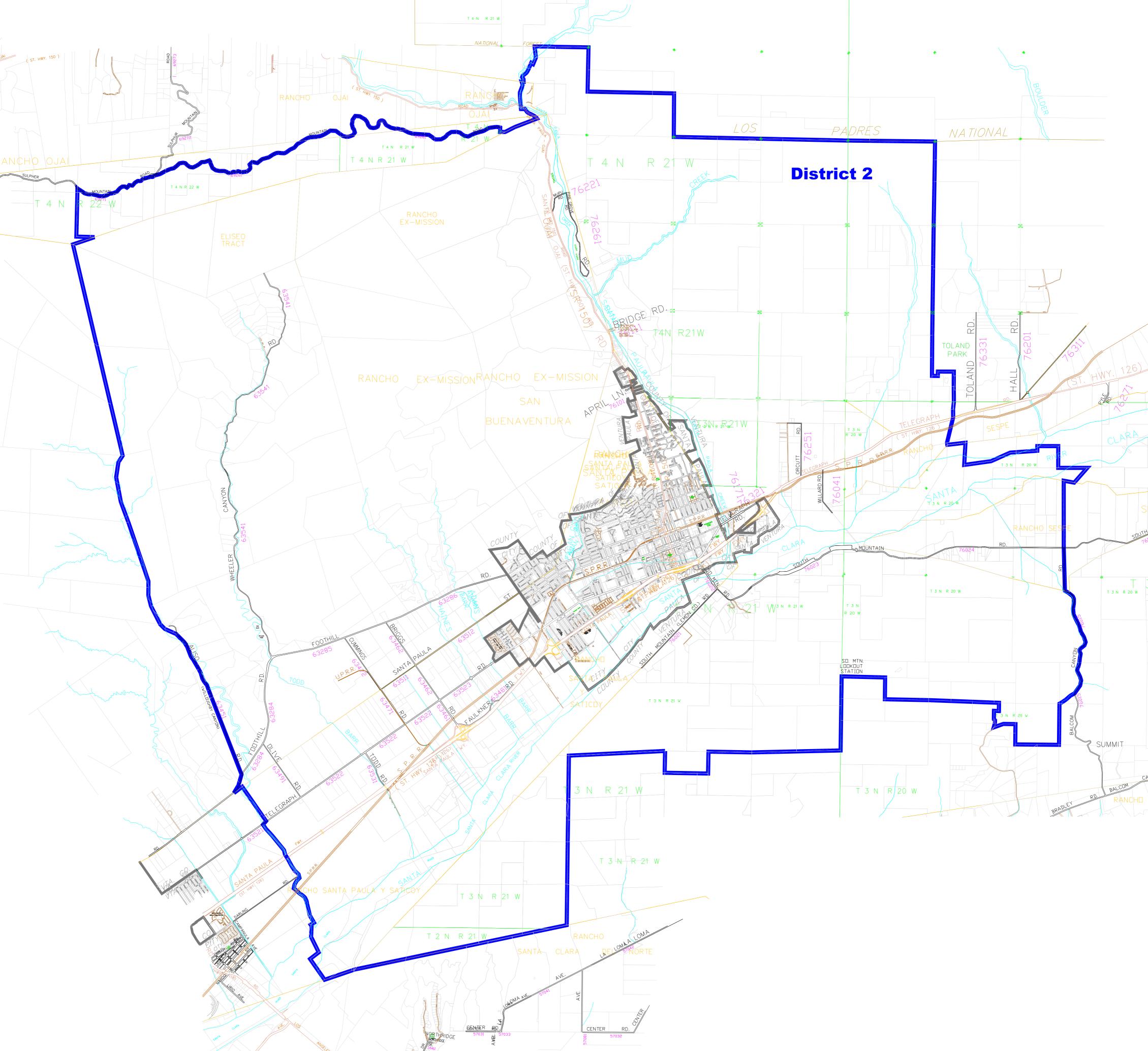
(USE TO CALCULATE THE CITY FEE FOR PROJECTS IN THE UNINCORPORATED AREA AND IN CITY OF OJAI AREA OF INTEREST)

Applicant:	Phone:
Mailing Address:	Project Address:
City & Zip Code:	Project Description:

Land Use Category	Land Use Sub-Category	Number of Units	Units of Measure	X	Fees (\$) per Unit	=	Fee (\$)
Residential	Single Family		DU	x	\$430.00	=	
	Senior Housing		DU	X	\$129.00	=	
	Other Housing		DU	х	\$301.00	=	
Commercial/ Industrial	General Commercial Retail		TSF	x	\$574.00	=	
	General Industrial		TSF	x	\$115.00	=	
	General Office		TSF	X	\$459.00	=	
	Gas Station		VFS	X	\$1,076.00	=	
	Automatic Car Wash		Site	x	\$2,870.00	=	
	Self Service Car Wash		Stall	X	\$1,435.00	=	
	Hotel		Room	x	\$323.00	=	
	Food ServiceQuality		TSF	x	\$2,224.00	=	
	Food ServiceHigh Turnover Sitdown		TSF	x	\$4,663.00	=	
	Food ServiceFast Food		TSF	x	\$6,528.00	=	
Hospitals	HospitalsGeneral		TSF	X	\$5,381.00	=	
Care Facilities	Convalescent Care		Bed	x	\$72.00	=	
	Day Care		Person	X	\$54.00	=	
Traffic Study	Case by Case		ADT	X	\$35.87	=	
City Fee per City-	County Reciprocal Agreement	(Transfer total O	iai fee to TIMI	F Form	.)	=	

When complete -- copies to: Pink (Applicant); White (Transportation Department); and others as directed by the Deputy Director of Public Works, Transportation Department.





[COUNTY FEE]					<b>F N</b> 1		
					Fee Number		
					Date	·	
	TRANS 800 South	<b>T MITIG</b> UBLIC WOI SPORTATIO Victoria Avenue 805) 654-2055	RKS AGENC ON DEPART e, Ventura, CA 9 fax (805) 654	C <b>Y</b> C <b>MENT</b> 03003-16 -5169	Г 20		DISTRICT)
	THIS SECTION	TO BE CO	MPLETED B	Y APP	LICANT		
			scribed below. Applicant: Mailing Addres City & ZIP: Phone:	ss:	y Ordinance Cod		
		DI ETED RV	THE TRANS	PORT	ATION DEP	ARTM	ENT
	THIS SECTION TO BE COME	LETED DI					
Land Use	THIS SECTION TO BE COMP	Number	Units of		Fee (\$) per		
Land Use Category	Land Use Sub-Category		Units of Measure		Unit	=	
Land Use	LandUse	Number	Units of	x			
Land Use Category	Land Use Sub-Category	Number	Units of Measure DU DU	x	Unit	=	
Land Use Category	Land Use Sub-Category Single Family	Number	Units of Measure DU	x x x x x	Unit \$ 757.00	=	

VSF

Site

Stall

Room

TSF

TSF

TSF

TSF

Bed

Person

ADT

\$

\$

\$

x \$

\$

\$

\$

\$

х

x \$

X

x

х

х

х

х

х

х

1,894.00

5,047.00

2,525.00

569.00

3,912.00

8,204.00

11,487.00

949.00

124.00

97.00

63.13

Check

Cash

Received by:

=

=

4

=

=

=

TOTAL FEE:

Gas Station

Hotel

Sit-down

Hospitals --

Care Facilities

Traffic Study

Payee Name:

City, State, ZIP: \_

Automatic Car Wash

Self Service Car Wash

Food Service -- Quality

Food Service -- Fast Food

City of Santa Paula Fee per Reciprocal Agreement, (if applicable):

District Trust Fund Number: 6195-6102

Address: -

Phone: -

Hospitals -- General

Convalescent

Case by Case

Day Care

Food Service -- High Turnover

Check # \_

### SANTA PAULA

## **County of Ventura**

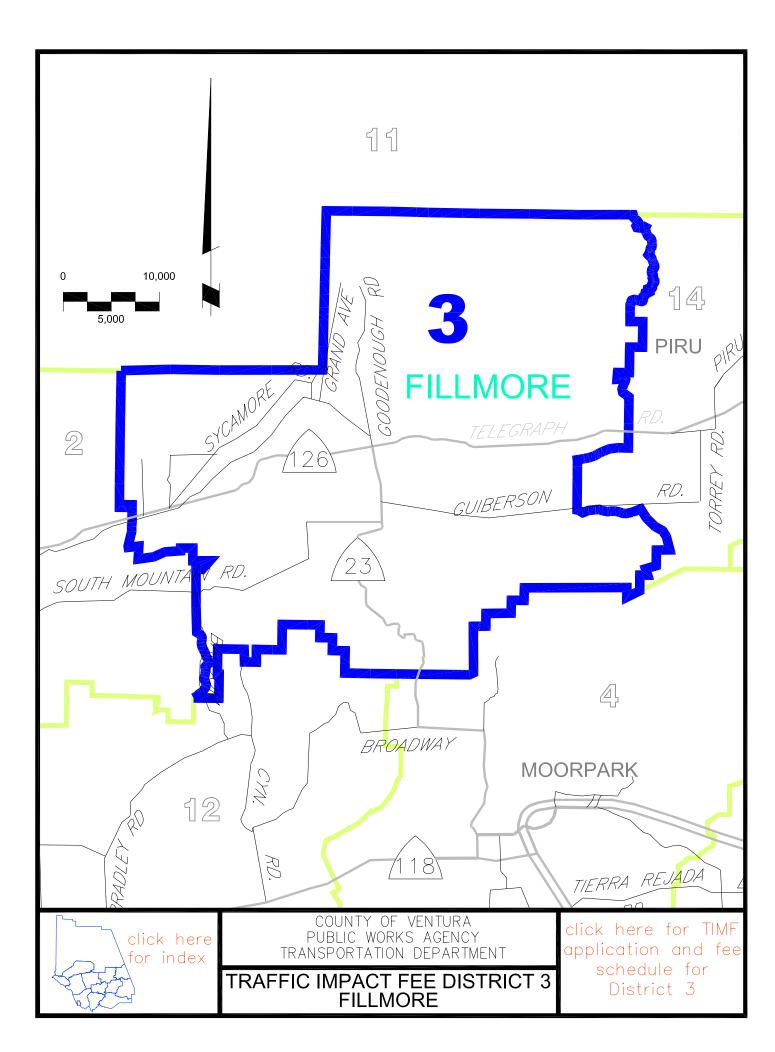
# CITY OF SANTA PAULA TRAFFIC IMPACT MITIGATION FEE IN ACCORDANCE WITH THE SANTA PAULA RECIPROCAL TRAFFIC AGREEMENT FEE CALCULATION WORKSHEET

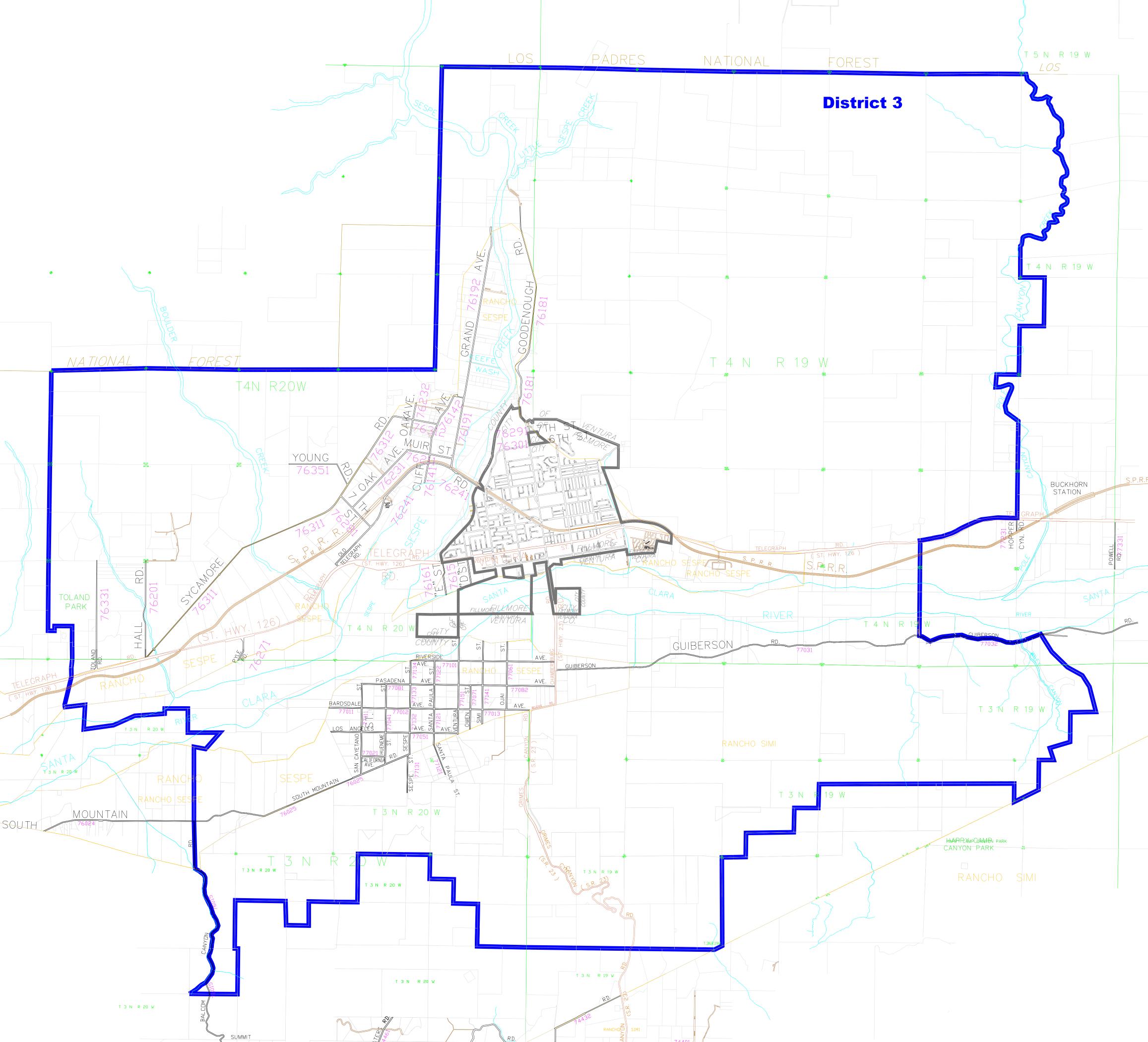
(USE TO CALCULATE THE CITY FEE FOR PROJECTS IN THE UNINCORPORATED AREA AND IN CITY OF SANTA PAULA AREA OF INTEREST)

Applicant:	Phone:
Mailing Address:	Project Address:
City & Zip Code:	Project Description:

Land Use Category	Land Use Sub-Category	Number of Units	Units of Measure	X	Fees (\$) per Unit	=	Fee	(\$)
Residential	Single Family		DU	x	\$2,230.00	=		
	Senior Housing		DU	х	\$1,167.00	=		
	Other Housing		DU	х	\$1,489.00	=		
Commercial/ Industrial	General Commercial Retail		TSF	х	\$2,095.00	=		
	General Industrial		TSF	х	\$1,146.00	=		
	General Office		TSF	x	\$2,095.00	=		
	Gas Station		VSF	x		=		
	Automatic Car Wash		Site	x		=		
	Self Service Car Wash		Stall	x		=		
	Hotel		Room	х		=		
	Food ServiceQuality		TSF	х	\$2,095.00	=		
	Food ServiceHigh Turnover Sitdown		TSF	x	\$2,095.00	=		
	Food ServiceFast Food		TSF	x	\$2,095.00	=		
Hospitals	HospitalsGeneral		TSF	x	\$2,095.00	=		
Care Facilities	Convalescent Care		Bed	x		=		
	Day Care		Person	х		=		
Traffic Study	Case by Case		ADT	x		=		
City Fee per City	-County Reciprocal Agreeme	ent (Transfer tota	l Santa Paula	fee to	TIMF Form)	=		

When complete -- copies to: Pink (Applicant); White (Transportation Department); and others as directed by the Deputy Director of Public Works, Transportation Department.





					Fee I	Number					
						Date:				_	
	TRANS 800 South V (8	BLIC WOR PORTATIO ictoria Avenue, 05) 654-2055	ATION FE KS AGEN ON DEPAR , Ventura, CA fax (805) 654	CY FMEN 93003-1 4-5169	<b>T</b> 620						
USI	TO CALCULATE COUNTY FEE FOR PRO						E TIMF DI	STRICT)		٦	
unt to Ordin	THIS SECTION						nliaghla	City Count		4	
Reciprocal Traffic	Agreement, and according to the Chapt	er 6 of Division	8 of the Vent								
entura Traffic Im	pact Mitigation Fee in connection with										
gent Name:			Applicant:								
Mailing Address:			Mailing Addre	ess:							
Xity & ZIP:	0. 7		City & ZIP: _								
hone:			Phone:								
Project Add											
Project Address:											
roject Description											
gent Signature:			Applicant Sig	gnature:							
										_	
	THIS SECTION TO BE COMP	ETED BY	THE TRAN	SPOR	ΓΑΤΙ	ON DEPA	RTMI	ENT		]	
Land Use	Land Use	Number	Units of	SPORT	Fee	e (\$) per		ENT			
Land Use Category	Land Use Sub-Category		Units of Measure	SPORT	Fee	e (\$) per Unit	RTMI = =	ENT			
Land Use Category	Land Use Sub-Category Single Family	Number	Units of Measure DU	SPOR	Fee	e (\$) per	=	ENT			
Land Use Category	Land Use Sub-Category	Number	Units of Measure	SPORT X X X	Fee	e (\$) per Unit 173.00	=	ENT			
Land Use Category Residential	Land Use Sub-Category Single Family Senior Housing	Number	Units of Measure DU DU	x x x	Fee	e (\$) per Unit 173.00 50.00	=	ENT			
Land Use Category Residential	Land Use Sub-Category Single Family Senior Housing Other Housing	Number	Units of Measure DU DU DU	x x x	Fee \$ \$ \$	e (\$) per Unit 173.00 50.00 119.00	=				
Land Use	Land Use Sub-Category Single Family Senior Housing Other Housing General CommercialRetail	Number	Units of Measure DU DU DU TSF	x x x	Fee \$ \$ \$ \$	e (\$) per Unit 173.00 50.00 119.00 232.00	=	ENT			
Land Use Category Residential	Land Use Sub-Category Single Family Senior Housing Other Housing General CommercialRetail General Industrial	Number	Units of Measure DU DU DU TSF TSF	x x x	Fee \$ \$ \$ \$	e (\$) per Unit 173.00 50.00 119.00 232.00 44.00 184.00 429.00	=				
Land Use Category Residential	Land Use Sub-Category Single Family Senior Housing Other Housing General CommercialRetail General Industrial General Office Gas Station Automatic Car Wash	Number	Units of Measure DU DU DU TSF TSF TSF VSF Site	x x x x x x x	Fee \$ \$ \$ \$ \$ \$ \$ \$ \$ \$ \$ \$ \$ \$ \$ \$ \$ \$	e (\$) per Unit 173.00 50.00 119.00 232.00 44.00 184.00 429.00 1,153.00	=				
Land Use Category Residential	Land Use Sub-CategorySingle FamilySenior HousingOther HousingGeneral CommercialRetailGeneral IndustrialGeneral OfficeGas StationAutomatic Car WashSelf Service Car Wash	Number	Units of Measure DU DU DU TSF TSF TSF VSF Site Stall	x x x x x x x x x x x x x x x x x x x	Fee \$ \$ \$ \$ \$ \$ \$ \$ \$ \$ \$ \$ \$ \$ \$ \$ \$ \$	e (\$) per Unit 173.00 50.00 119.00 232.00 44.00 184.00 429.00 1,153.00 574.00	=				
Land Use Category Residential	Land Use Sub-CategorySingle FamilySenior HousingOther HousingGeneral CommercialRetailGeneral IndustrialGeneral OfficeGas StationAutomatic Car WashSelf Service Car WashHotel	Number	Units of Measure DU DU UU TSF TSF TSF VSF Site Stall Room	x x x x x x x x x x x x x x x x x x x	Fee \$ \$ \$ \$ \$ \$ \$ \$ \$ \$ \$ \$ \$ \$ \$ \$ \$ \$	e (\$) per Unit 173.00 50.00 119.00 232.00 44.00 184.00 429.00 1.153.00 574.00 130.00	=		9		
Land Use Category Residential	Land Use Sub-CategorySingle FamilySenior HousingOther HousingGeneral CommercialRetailGeneral IndustrialGeneral OfficeGas StationAutomatic Car WashSelf Service Car WashHotelFood Service Quality	Number	Units of Measure DU DU DU TSF TSF TSF VSF Site Stall Room TSF	x x x x x x x x x x x x x x x x x x x	Fec \$ \$ \$ \$ \$ \$ \$ \$ \$ \$ \$ \$ \$ \$ \$ \$ \$ \$ \$	e (\$) per Unit 173.00 50.00 119.00 232.00 44.00 184.00 429.00 1,153.00 574.00 130.00 891.00	=				
Land Use Category Residential	Land Use Sub-CategorySingle FamilySenior HousingOther HousingGeneral CommercialRetailGeneral IndustrialGeneral OfficeGas StationAutomatic Car WashSelf Service Car WashHotel	Number	Units of Measure DU DU UU TSF TSF TSF VSF Site Stall Room	x x x x x x x x x x x x x x x x x x x	Fee \$ \$ \$ \$ \$ \$ \$ \$ \$ \$ \$ \$ \$ \$ \$ \$ \$ \$	e (\$) per Unit 173.00 50.00 119.00 232.00 44.00 184.00 429.00 1.153.00 574.00 130.00	=				
Land Use Category Residential	Land Use Sub-CategorySingle FamilySenior HousingOther HousingOther HousingGeneral CommercialRetailGeneral IndustrialGeneral OfficeGas StationAutomatic Car WashSelf Service Car WashHotelFood Service QualityFood Service High Turnover	Number	Units of Measure DU DU DU TSF TSF TSF VSF Site Stall Room TSF	x x x x x x x x x x x x x x x	Fec \$ \$ \$ \$ \$ \$ \$ \$ \$ \$ \$ \$ \$	e (\$) per Unit 173.00 50.00 119.00 232.00 44.00 184.00 429.00 1,153.00 574.00 130.00 891.00	=				
Land Use Category Residential	Land Use Sub-CategorySingle FamilySenior HousingOther HousingOther HousingGeneral CommercialRetailGeneral IndustrialGeneral OfficeGas StationAutomatic Car WashSelf Service Car WashHotelFood Service QualityFood Service High TurnoverSit-down	Number	Units of Measure DU DU DU TSF TSF VSF Site Stall Room TSF TSF	x x x x x x x x x x x x x x	Fec \$ \$ \$ \$ \$ \$ \$ \$ \$ \$ \$ \$ \$	e (\$) per Unit 173.00 50.00 119.00 232.00 44.00 184.00 429.00 1,153.00 574.00 130.00 891.00 1,867.00					
Land Use Category Residential	Land Use Sub-CategorySingle FamilySenior HousingOther HousingOther HousingGeneral CommercialRetailGeneral IndustrialGeneral OfficeGas StationAutomatic Car WashSelf Service Car WashHotelFood Service QualityFood Service High Turnover Sit-downFood Service Fast Food	Number	Units of Measure DU DU TSF TSF TSF VSF Site Stall Room TSF TSF	x x x x x x x x x x x x x x x x x x x	Fec \$ \$ \$ \$ \$ \$ \$ \$ \$ \$ \$ \$ \$	e (\$) per Unit 173.00 50.00 119.00 232.00 44.00 184.00 429.00 1,153.00 574.00 130.00 891.00 1,867.00 2,618.00					
Land Use Category Residential	Land Use Sub-CategorySingle FamilySenior HousingOther HousingOther HousingGeneral CommercialRetailGeneral IndustrialGeneral OfficeGas StationAutomatic Car WashSelf Service Car WashHotelFood Service QualityFood Service High TurnoverSit-downFood Service Fast FoodHospitals General	Number	Units of Measure DU DU TSF TSF TSF VSF Site Stall Room TSF TSF TSF	x x x x x x x x x x x x x x x x x x x	Fec \$ \$ \$ \$ \$ \$ \$ \$ \$ \$ \$ \$ \$	e (\$) per Unit 173.00 50.00 119.00 232.00 44.00 184.00 429.00 1,153.00 574.00 3574.00 130.00 891.00 1,867.00 2,618.00 215.00					
Land Use Category Residential	Land Use Sub-CategorySingle FamilySenior HousingOther HousingOther HousingGeneral CommercialRetailGeneral IndustrialGeneral OfficeGas StationAutomatic Car WashSelf Service Car WashHotelFood Service QualityFood Service High Turnover Sit-downFood Service Fast FoodHospitals GeneralConvalescent	Number	Units of Measure DU DU TSF TSF VSF Site Stall Room TSF TSF TSF TSF TSF Bed	x x x x x x x x x x x x x x x x x x x	Fee \$ \$ \$ \$ \$ \$ \$ \$ \$ \$ \$ \$ \$	e (\$) per Unit 173.00 50.00 119.00 232.00 44.00 184.00 429.00 1,153.00 574.00 130.00 891.00 1,867.00 2,618.00 215.00 29.00					
Land Use Category Residential Commercial/ ndustrial Iospitals Care Facilities	Land Use Sub-CategorySingle FamilySenior HousingOther HousingOther HousingGeneral CommercialRetailGeneral IndustrialGeneral OfficeGas StationAutomatic Car WashSelf Service Car WashHotelFood Service QualityFood Service High Turnover Sit-downFood Service Fast FoodHospitals General ConvalescentDay CareCase by CaseFee per Reciprocal Agreement, (if a	Number of Units	Units of Measure DU DU TSF TSF TSF VSF Site Stall Room TSF TSF TSF TSF TSF TSF Bed Person	x x x x x x x x x x x x x x x x x x x	Fec \$ \$ \$ \$ \$ \$ \$ \$ \$ \$ \$ \$ \$	e (\$) per Unit 173.00 50.00 119.00 232.00 44.00 184.00 429.00 1,153.00 574.00 130.00 891.00 1,867.00 2,618.00 215.00 29.00 23.00					
Land Use Category desidential	Land Use Sub-CategorySingle FamilySenior HousingOther HousingOther HousingGeneral CommercialRetailGeneral IndustrialGeneral OfficeGas StationAutomatic Car WashSelf Service Car WashHotelFood Service QualityFood Service High Turnover Sit-downFood Service Fast FoodHospitals GeneralConvalescentDay CareCase by Case	Number of Units	Units of Measure DU DU TSF TSF TSF VSF Site Stall Room TSF TSF TSF TSF TSF TSF Bed Person	x x x x x x x x x x x x x x x x x x x	Fec \$ \$ \$ \$ \$ \$ \$ \$ \$ \$ \$ \$ \$	e (\$) per Unit 173.00 50.00 119.00 232.00 44.00 184.00 429.00 1,153.00 574.00 130.00 891.00 1,867.00 2,618.00 215.00 23.00 14.38					

#### **FILLMORE**

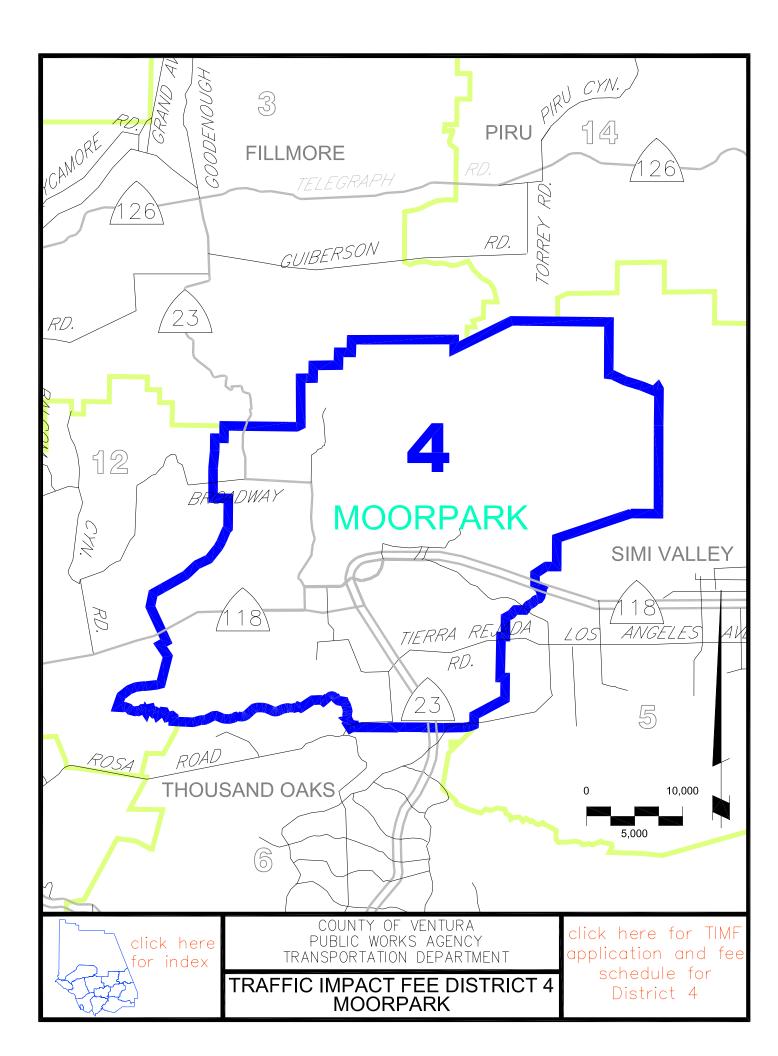
## County of Ventura CITY OF FILLMORE TRAFFIC IMPACT MITIGATION FEE IN ACCORDANCE WITH THE FILLMORE RECIPROCAL TRAFFIC AGREEMENT FEE CALCULATION WORKSHEET

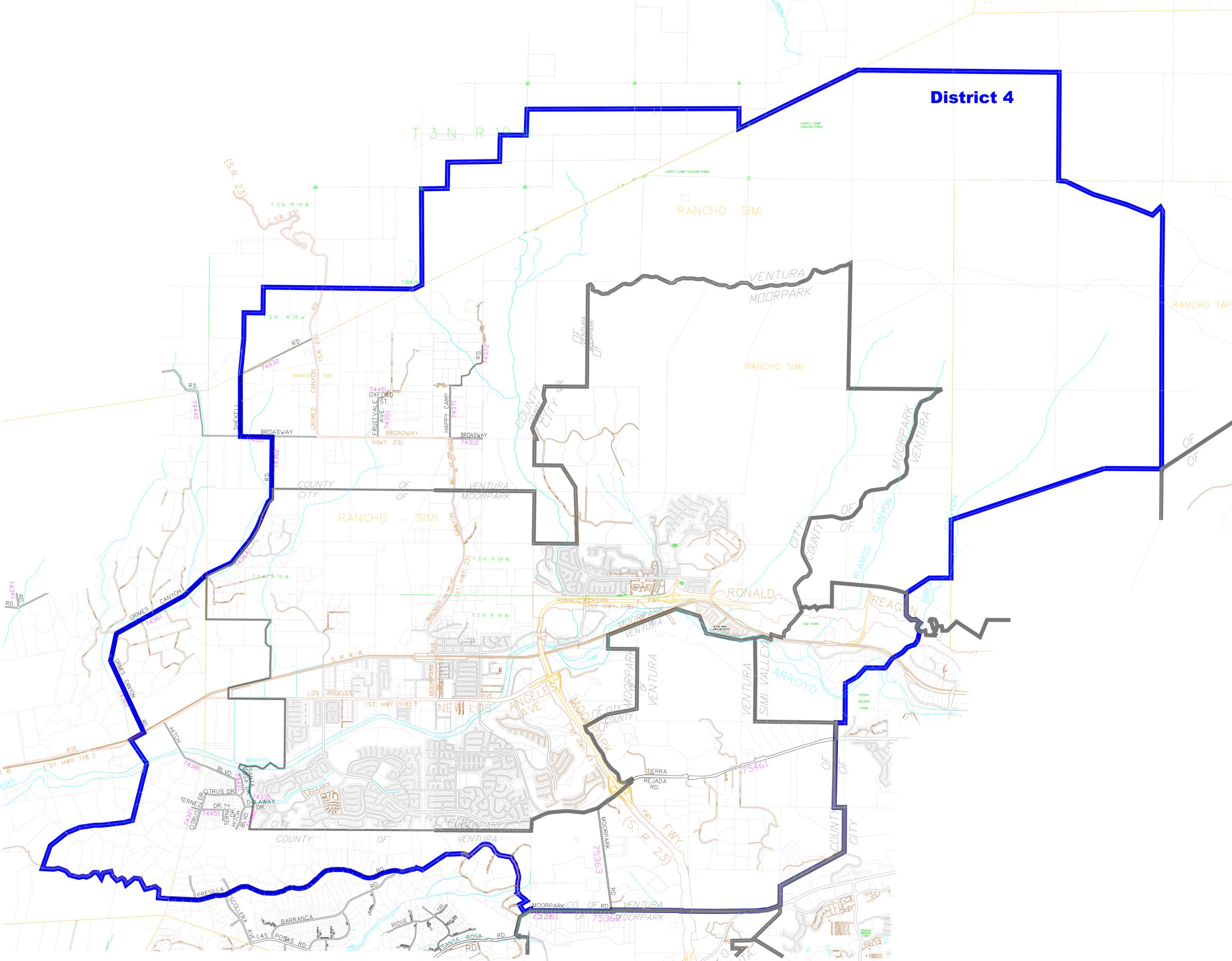
(USE TO CALCULATE THE CITY FEE FOR PROJECTS IN THE UNINCORPORATED AREA AND IN CITY OF FILLMORE AREA OF INTEREST)

Applicant:	Phone:
Mailing Address:	Project Address:
City & Zip Code:	Project Description:

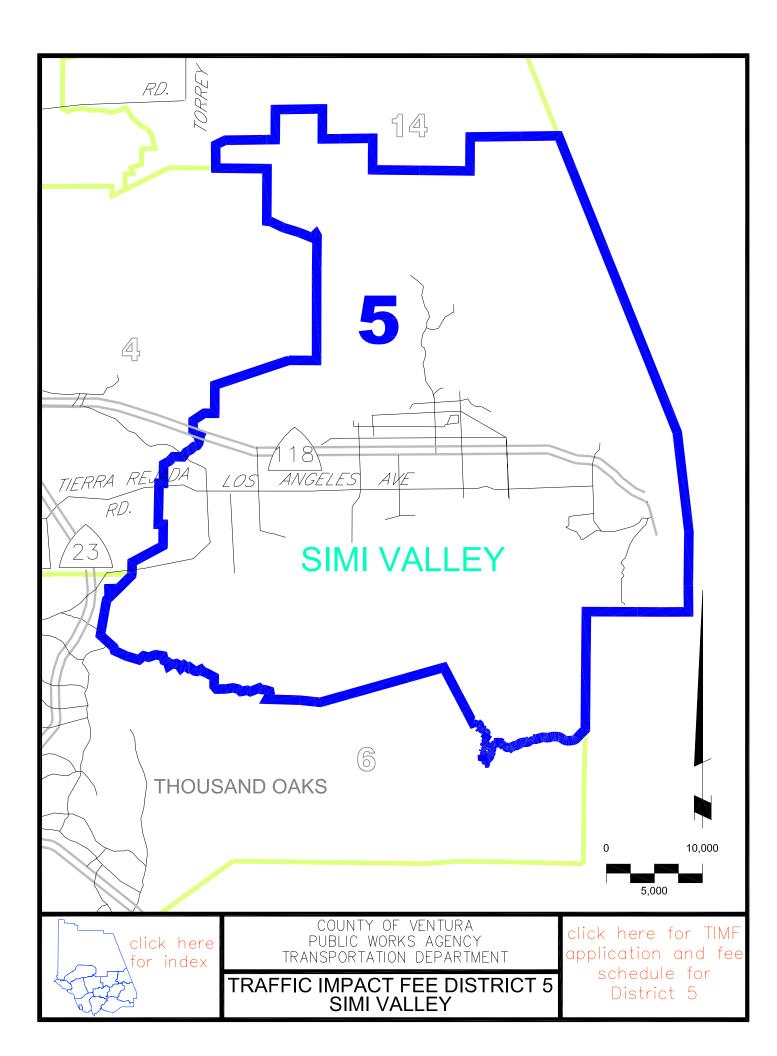
Land Use Category	Land Use Sub-Category	Number of Units	Units of Measure	X	Fees (\$) per Unit	=	Fee (\$)
Residential	Single Family		DU	x	\$766.00	=	
	Senior Housing		DU	x	\$230.00	=	
	Other Housing		DU	x	\$536.00	=	
Commercial/ Industrial	General Commercial Retail		TSF	x	\$1,021.00	=	
	General Industrial		TSF	x	\$204.00	=	
	General Office		TSF	x	\$817.00	=	
	Gas Station		VFS	x	\$1,915.00	=	
	Automatic Car Wash		Site	x	\$5,106.00	=	
	Self Service Car Wash		Stall	x	\$2,553.00	=	
	Hotel		Room	x	\$574.00	=	
	Food ServiceQuality		TSF	x	\$3,957.00	=	
	Food ServiceHigh Turnover Sitdown		TSF	x	\$8,298.00	=	
	Food ServiceFast Food		TSF	х	\$11,617.00	=	
Hospitals	HospitalsGeneral		TSF	x	\$9,575.00	=	
Care Facilities	Convalescent Care		Bed	x	\$128.00	=	
	Day Care		Person	x	\$96.00	=	
Traffic Study	Case by Case		ADT	x	\$63.83	=	
City Fee per City	-County Reciprocal Agreeme	ent (Transfer total	l Fillmore fee	to TIN	MF Form)	=	

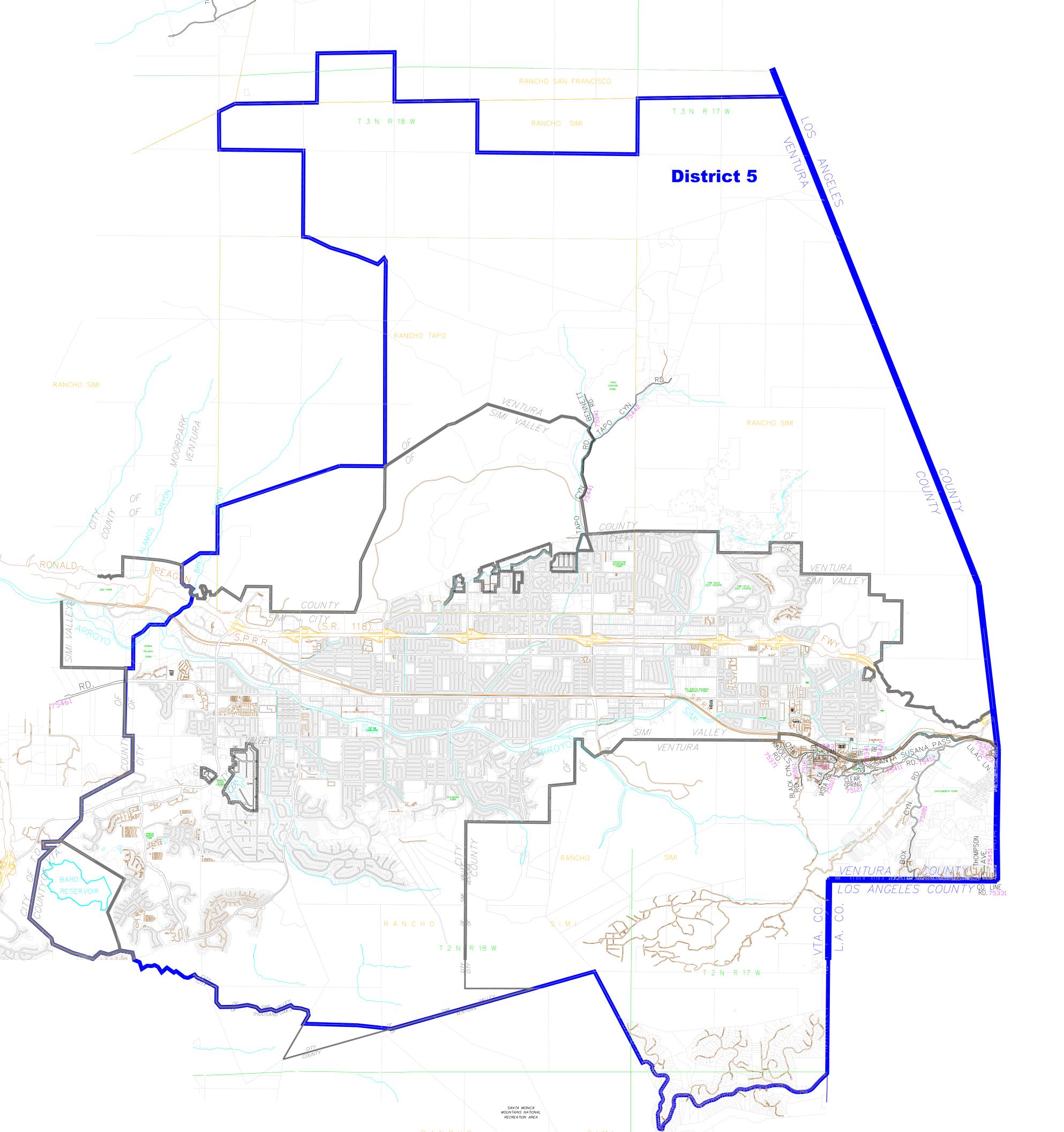
When complete -- copies to: Pink (Applicant); White (Transportation Department); and others as directed by the Deputy Director of Public Works, Transportation Department.





					Fee 1	Number			_	
						Date:			-	
(USE	TRANS 800 South V	BLIC WOR PORTATIC Tictoria Avenue 05) 654-2055	TION FE KS AGEN N DEPAR , Ventura, CA fax (805) 654	CY FMEN <sup>*</sup> 93003-10 4-5169	<b>T</b> 620			DISTRICT)		
	THIS SECTION	TO BE COM	MPLETED I	BY API	PLIC	ANT				
Reciprocal Traffic	nce Number 4246 as approved by the C Agreement, and according to the Chapt pact Mitigation Fee in connection with	er 6 of Divisior	n 8 of the Ventu							
Agent Name:			Applicant:							
Mailing Address:			Mailing Addre	ess:						
City & ZIP:			City & ZIP: _							
Phone:			Phone:							
Phone:			Phone:							
Project Address:										
Project Description	n:	7								
Agant Signatura	0, 5		Annligent Sig	matura						
Agent Signature:			Applicant Sig	inature:						
				CDOD			DTM		ח	
Land Use	THIS SECTION TO BE COMP Land Use	Number	Units of	SPOR	1	SN DEPA				
Category	Sub-Category	of Units	Measure	X		Unit	=			
Residential	Single Family		DU	x	\$	264.00	=		1	
	Senior Housing		DU	x	\$	81.00	=			
	Senior Housing Other Housing		DU DU	x x	\$ \$	81.00 187.00	=		-	
				x x x	\$ \$ \$				-	
	Other Housing	6	DU	x x x x x	\$ \$ \$ \$	187.00	=			
	Other Housing General CommercialRetail	0	DU TSF TSF TSF	x x x x x x	\$	187.00 355.00 71.00 284.00	=			
	Other Housing General CommercialRetail General Industrial	<b>C</b> Q	DU TSF TSF TSF VSF	x x x x x x x		187.00 355.00 71.00 284.00 663.00	=		 	
	Other Housing General CommercialRetail General Industrial General Office Gas Station Automatic Car Wash	0	DU TSF TSF TSF VSF Site	x x x	\$ \$ \$ \$	187.00 355.00 71.00 284.00 663.00 1.774.00	=			
	Other Housing General CommercialRetail General Industrial General Office Gas Station Automatic Car Wash Self Service Car Wash		DU TSF TSF TSF VSF Site Stall	x x x x x x x x	\$ \$ \$ \$ \$	187.00 355.00 71.00 284.00 663.00 1.774.00 888.00	=			
	Other Housing General CommercialRetail General Industrial General Office Gas Station Automatic Car Wash Self Service Car Wash Hotel		DU TSF TSF TSF VSF Site Stall Room	x x x x x	\$ \$ \$ \$ \$ \$	187.00 355.00 71.00 284.00 663.00 1.774.00 888.00 200.00	=			
	Other Housing General CommercialRetail General Industrial General Office Gas Station Automatic Car Wash Self Service Car Wash Hotel Food Service Quality		DU TSF TSF TSF VSF Site Stall	x x x x x x x x	\$ \$ \$ \$ \$ \$	187.00 355.00 71.00 284.00 663.00 1.774.00 888.00	=			
	Other Housing General CommercialRetail General Industrial General Office Gas Station Automatic Car Wash Self Service Car Wash Hotel		DU TSF TSF TSF VSF Site Stall Room	x x x x x x x x	\$ \$ \$ \$ \$ \$	187.00 355.00 71.00 284.00 663.00 1.774.00 888.00 200.00	=			
	Other Housing         General CommercialRetail         General Industrial         General Office         Gas Station         Automatic Car Wash         Self Service Car Wash         Hotel         Food Service Quality         Food Service High Turnover		DU TSF TSF TSF VSF Site Stall Room TSF	x x x x x x x x x x	\$ \$ \$ \$ \$ \$ \$ \$ \$ \$ \$ \$ \$ \$ \$ \$ \$ \$ \$	187.00 355.00 71.00 284.00 663.00 1.774.00 888.00 200.00 1.374.00	=			
Industrial Hospitals	Other Housing         General CommercialRetail         General Industrial         General Office         Gas Station         Automatic Car Wash         Self Service Car Wash         Hotel         Food Service Quality         Food Service High Turnover         Sit-down		DU TSF TSF VSF Site Stall Room TSF TSF	x x x x x x x x x x x x x x x x x x x	\$ \$ \$ \$ \$ \$ \$ \$ \$ \$ \$ \$ \$ \$ \$ \$ \$ \$ \$	187.00 355.00 71.00 284.00 663.00 1.774.00 888.00 200.00 1.374.00 2.880.00				
Industrial Hospitals	Other Housing         General CommercialRetail         General Industrial         General Office         Gas Station         Automatic Car Wash         Self Service Car Wash         Hotel         Food Service Quality         Food Service High Turnover         Sit-down         Food Service Fast Food		DU TSF TSF VSF Site Stall Room TSF TSF TSF	x x x x x x x x x x x x x x x	\$ \$ \$ \$ \$ \$ \$ \$ \$ \$ \$ \$ \$ \$ \$ \$ \$ \$ \$	187.00 355.00 71.00 284.00 663.00 1,774.00 888.00 200.00 1,374.00 2,880.00 4,033.00				
Industrial Hospitals	Other Housing         General CommercialRetail         General Industrial         General Office         Gas Station         Automatic Car Wash         Self Service Car Wash         Hotel         Food Service Quality         Food Service High Turnover         Sit-down         Food Service Fast Food         Hospitals General		DU TSF TSF VSF Site Stall Room TSF TSF TSF TSF	X X X X X X X X X X X X X X X X X X X	\$ \$ \$ \$ \$ \$ \$ \$ \$ \$ \$ \$ \$ \$ \$ \$ \$ \$ \$	187.00 355.00 71.00 284.00 663.00 1.774.00 888.00 200.00 1.374.00 2,880.00 4,033.00 330.00				
Industrial Hospitals Care Facilities	Other Housing         General CommercialRetail         General Industrial         General Office         Gas Station         Automatic Car Wash         Self Service Car Wash         Hotel         Food Service Quality         Food Service High Turnover         Sit-down         Food Service Fast Food         Hospitals General         Convalescent		DU TSF TSF VSF Site Stall Room TSF TSF TSF TSF Bed	x x x x x x x x x x x x x x x x x x x	\$ \$ \$ \$ \$ \$ \$ \$ \$ \$ \$ \$ \$ \$ \$ \$ \$ \$ \$	187.00 355.00 71.00 284.00 663.00 1.774.00 888.00 200.00 1.374.00 2.880.00 4,033.00 41.00				
Industrial Hospitals Care Facilities Traffic Study	Other Housing         General CommercialRetail         General Industrial         General Office         Gas Station         Automatic Car Wash         Self Service Car Wash         Hotel         Food Service Quality         Food Service High Turnover         Sit-down         Food Service Fast Food         Hospitals General         Convalescent         Day Care	applicable):	DU TSF TSF VSF Site Stall Room TSF TSF TSF TSF TSF Bed Person	X X X X X X X X X X X X X X X X X X X	\$ \$ \$ \$ \$ \$ \$ \$ \$ \$ \$ \$ \$ \$ \$ \$ \$ \$ \$	187.00 355.00 71.00 284.00 663.00 1.774.00 888.00 200.60 1.374.00 2,880.00 4,033.00 41.00 34.00				
Industrial Hospitals Care Facilities Traffic Study	Other HousingGeneral CommercialRetailGeneral IndustrialGeneral OfficeGas StationAutomatic Car WashSelf Service Car WashHotelFood Service QualityFood Service High TurnoverSit-downFood Service Fast FoodHospitals GeneralConvalescentDay CareCase by Case		DU TSF TSF VSF Site Stall Room TSF TSF TSF TSF TSF Bed Person	X X X X X X X X X X X X X X X X X X X	\$ \$ \$ \$ \$ \$ \$ \$ \$ \$ \$ \$ \$ \$ \$ \$ \$ \$ \$	187.00 355.00 71.00 284.00 663.00 1.774.00 888.00 200.00 1.374.00 2,880.00 4,033.00 330.00 41.00 34.00 22.14				
	Other Housing         General CommercialRetail         General Industrial         General Office         Gas Station         Automatic Car Wash         Self Service Car Wash         Hotel         Food Service Quality         Food Service High Turnover         Sit-down         Food Service Fast Food         Hospitals General         Convalescent         Day Care         Case by Case         k Fee per Reciprocal Agreement, (iff         District Trust Fund Number:	6195-6104	DU TSF TSF VSF Site Stall Room TSF TSF TSF TSF Bed Person ADT	X X X X X X X X X X X X X X X X X X X	\$ \$ \$ \$ \$ \$ \$ \$ \$ \$ \$ \$ \$ \$ \$ \$ \$ \$ \$	187.00 355.00 71.00 284.00 663.00 1.774.00 888.00 200.00 1.374.00 2.880.00 4,033.00 330.00 41.00 34.00 22.14				
Industrial Hospitals Care Facilities Traffic Study City of Moorpar Payee Name: _	Other Housing         General CommercialRetail         General Industrial         General Office         Gas Station         Automatic Car Wash         Self Service Car Wash         Hotel         Food Service Quality         Food Service High Turnover         Sit-down         Food Service Fast Food         Hospitals General         Convalescent         Day Care         Case by Case         k Fee per Reciprocal Agreement, (iff         District Trust Fund Number:	6195-6104 Address:	DU TSF TSF VSF Site Stall Room TSF TSF TSF TSF Bed Person ADT	x x x x x x x x x x x x x x x x x x x	\$ \$ \$ \$ \$ \$ \$ \$ \$ \$ \$ \$ \$ \$ \$ \$ \$ \$ \$	187.00 355.00 71.00 284.00 663.00 1.774.00 888.00 200.00 1.374.00 2,880.00 4,033.00 330.00 41.00 34.00 22.14				





					Fee 1	Number				_	
						Date:				_	
	TRANSI 800 South V	BLIC WOR PORTATIO ictoria Avenue, 05) 654-2055	TION FE KS AGEN N DEPAR , Ventura, CA fax (805) 654	CY FMEN 93003-1 4-5169	<b>T</b> 620			DISTRICT)		_	
	THIS SECTION	TO BE CON	MPLETED I	BY AP	PLIC	ANT					
Reciprocal Traffic	nce Number 4246 as approved by the C Agreement, and according to the Chapter pact Mitigation Fee in connection with	er 6 of Division	n 8 of the Vent	n Octobe ura Cour	er 23, 2 nty Ord	001, the app inance Code	plicable e, I am p	City-Count baying Coun	y nty of		
Agent Name:			Applicant:								
Mailing Address:			Mailing Addro								
City & ZIP:	0 1		City & ZIP: _								
Phone:			Phone:								
none.			1 110110.								
Project Address:											
Project Description	n:										
Agent Signature:			Applicant Sig	anature:							
8				,							
	THIS SECTION TO BE COMP	FTFD BV	THE TRAN	SPOR	гаті	ON DEPA	RTM	ENT		٦	
				SI UK.							
Land Use	LandUse	Number	Units of	SIOK		e (\$) per					
Land Use Category	Land Use Sub-Category		Units of Measure		Fee	e (\$) per Unit	=				
Land Use	Land Use Sub-Category Single Family	Number	Units of Measure DU	x		e (\$) per Unit 69.00	=			_	
Land Use Category	Land Use Sub-Category Single Family Senior Housing	Number	Units of Measure DU DU	x	Fee	e (\$) per Unit 69.00 22.00	=			-	
Land Use Category Residential	Land Use Sub-Category Single Family Senior Housing Other Housing	Number	Units of Measure DU DU DU	x x x x	Fee \$ \$	e (\$) per Unit 69.00 22.00 46.00	=			-	
Land Use Category	Land Use Sub-Category Single Family Senior Housing Other Housing General CommercialRetail	Number	Units of Measure DU DU DU TSF	x	Fee \$ \$ \$ \$	e (\$) per Unit 69.00 22.00 46.00 87.00	=				
Land Use Category Residential	Land Use Sub-Category Single Family Senior Housing Other Housing General CommercialRetail General Industrial	Number	Units of Measure DU DU DU TSF TSF	x	Fee \$ \$	e (\$) per Unit 69.00 22.00 46.00 87.00 13.00	=				
Land Use Category Residential	Land Use Sub-Category Single Family Senior Housing Other Housing General CommercialRetail General Industrial General Office	Number	Units of Measure DU DU DU TSF TSF	x x x x x x x	Fee \$ \$ \$ \$ \$ \$ \$	e (\$) per Unit 69.00 22.00 46.00 87.00 13.00 73.00	=				
Land Use Category Residential	Land Use Sub-Category Single Family Senior Housing Other Housing General CommercialRetail General Industrial	Number	Units of Measure DU DU DU TSF TSF	x	Fee \$ \$ \$ \$	e (\$) per Unit 69.00 22.00 46.00 87.00 13.00 73.00 168.00	=				
Land Use Category Residential	Land Use Sub-Category Single Family Senior Housing Other Housing General CommercialRetail General Industrial General Office Gas Station	Number	Units of Measure DU DU DU TSF TSF TSF VSF	x x x x x x x x x x	Fee \$ \$ \$ \$ \$ \$ \$ \$ \$ \$ \$ \$ \$ \$ \$ \$ \$ \$	e (\$) per Unit 69.00 22.00 46.00 87.00 13.00 73.00	=				
Land Use Category Residential	Land Use Sub-CategorySingle FamilySenior HousingOther HousingGeneral CommercialRetailGeneral IndustrialGeneral OfficeGas StationAutomatic Car Wash	Number	Units of Measure DU DU TSF TSF TSF VSF Site	x x x x x x x x x x x x x	Fee \$ \$ \$ \$ \$ \$ \$ \$ \$ \$ \$ \$ \$ \$ \$ \$ \$ \$	e (\$) per Unit 69.00 22.00 46.00 87.00 13.00 73.00 168.00 449.00					
Land Use Category Residential	Land Use Sub-CategorySingle FamilySenior HousingOther HousingGeneral CommercialRetailGeneral IndustrialGeneral OfficeGas StationAutomatic Car WashSelf Service Car Wash	Number	Units of Measure DU DU TSF TSF TSF VSF Site Stall	x x x x x x x x x x x x x x x	Fee \$ \$ \$ \$ \$ \$ \$ \$ \$ \$ \$ \$ \$ \$ \$ \$ \$ \$	e (\$) per Unit 69.00 22.00 46.00 87.00 13.00 73.00 168.00 449.00 221.00					
Land Use Category Residential	Land Use Sub-CategorySingle FamilySenior HousingOther HousingOther HousingGeneral CommercialRetailGeneral IndustrialGeneral OfficeGas StationAutomatic Car WashSelf Service Car WashHotelFood Service QualityFood Service High TurnoverSit-down	Number	Units of Measure DU DU TSF TSF TSF VSF Site Stall Room	x x x x x x x x x x x x x x x	Fee \$ \$ \$ \$ \$ \$ \$ \$ \$ \$ \$ \$ \$ \$ \$ \$ \$ \$	e (\$) per Unit 69.00 22.00 46.00 87.00 13.00 73.00 168.00 449.00 221.00 50.00 347.00 729.00					
Land Use Category Residential Commercial/ Industrial	Land Use Sub-CategorySingle FamilySenior HousingOther HousingOther HousingGeneral CommercialRetailGeneral IndustrialGeneral OfficeGas StationAutomatic Car WashSelf Service Car WashHotelFood Service QualityFood Service High Turnover Sit-downFood Service Fast Food	Number	Units of Measure DU DU TSF TSF TSF VSF Site Stall Room TSF	x x x x x x x x x x x x x x x	Fee \$ \$ \$ \$ \$ \$ \$ \$ \$ \$ \$ \$ \$ \$ \$ \$ \$ \$	e (\$) per Unit 69.00 22.00 46.00 87.00 13.00 73.00 168.00 449.00 221.00 50.00 347.00 729.00 1,020.00					
Land Use Category Residential Commercial/ Industrial	Land Use Sub-CategorySingle FamilySenior HousingOther HousingOther HousingGeneral CommercialRetailGeneral IndustrialGeneral OfficeGas StationAutomatic Car WashSelf Service Car WashHotelFood Service QualityFood Service High TurnoverSit-down	Number	Units of Measure DU DU TSF TSF VSF Site Stall Room TSF TSF	x x x x x x x x x x x x x x x	Fee \$ \$ \$ \$ \$ \$ \$ \$ \$ \$ \$ \$ \$ \$ \$ \$ \$ \$	e (\$) per Unit 69.00 22.00 46.00 87.00 13.00 73.00 168.00 449.00 221.00 50.00 347.00 729.00					
Land Use Category Residential Commercial/ Industrial	Land Use Sub-CategorySingle FamilySenior HousingOther HousingOther HousingGeneral CommercialRetailGeneral IndustrialGeneral OfficeGas StationAutomatic Car WashSelf Service Car WashHotelFood Service QualityFood Service High Turnover Sit-downFood Service Fast Food	Number	Units of Measure DU DU TSF TSF TSF VSF Site Stall Room TSF TSF TSF	x x x x x x x x x x x x x x x x x x x	Fee \$ \$ \$ \$ \$ \$ \$ \$ \$ \$ \$ \$ \$ \$ \$ \$ \$ \$	e (\$) per Unit 69.00 22.00 46.00 87.00 13.00 73.00 168.00 449.00 221.00 50.00 347.00 729.00 1,020.00					
Land Use Category Residential Commercial/ Industrial	Land Use Sub-CategorySingle FamilySenior HousingOther HousingOther HousingGeneral CommercialRetailGeneral IndustrialGeneral OfficeGas StationAutomatic Car WashSelf Service Car WashHotelFood Service QualityFood Service High TurnoverSit-downFood Service Fast FoodHospitals General	Number	Units of Measure DU DU TSF TSF VSF Site Stall Room TSF TSF TSF TSF	x x x x x x x x x x x x x x x x x x x	Fee \$ \$ \$ \$ \$ \$ \$ \$ \$ \$ \$ \$ \$	e (\$) per Unit 69.00 22.00 46.00 87.00 13.00 73.00 168.00 449.00 221.00 50.00 347.00 729.00 1,020.00 83.00					
Land Use Category Residential Commercial/ Industrial	Land Use Sub-CategorySingle FamilySenior HousingOther HousingOther HousingGeneral CommercialRetailGeneral IndustrialGeneral OfficeGas StationAutomatic Car WashSelf Service Car WashHotelFood Service QualityFood Service High Turnover Sit-downFood Service Fast FoodHospitals GeneralConvalescent	Number	Units of Measure DU DU TSF TSF VSF Site Stall Room TSF TSF TSF TSF TSF	x x x x x x x x x x x x x x x x x x x	Fee \$ \$ \$ \$ \$ \$ \$ \$ \$ \$ \$ \$ \$	e (\$) per Unit 69.00 22.00 46.00 87.00 13.00 73.00 168.00 449.00 221.00 50.00 347.00 729.00 1,020.00 83.00 10.00					
Land Use Category Residential Commercial/ Industrial Hospitals Care Facilities	Land Use Sub-CategorySingle FamilySenior HousingOther HousingOther HousingGeneral CommercialRetailGeneral IndustrialGeneral OfficeGas StationAutomatic Car WashSelf Service Car WashHotelFood Service QualityFood Service High Turnover Sit-downFood Service Fast FoodHospitals GeneralConvalescentDay CareCase by Caseley Fee per Reciprocal Agreement, (	Number of Units	Units of Measure DU DU TSF TSF VSF Site Stall Room TSF TSF TSF TSF TSF TSF Bed Person ADT	x x x x x x x x x x x x x x x x x x x	Fee \$ \$ \$ \$ \$ \$ \$ \$ \$ \$ \$ \$ \$	e (\$) per Unit 69.00 22.00 46.00 87.00 13.00 73.00 168.00 449.00 221.00 50.00 347.00 729.00 1,020.00 83.00 10.00 6.00 5.61					
Land Use Category Residential Commercial/ Industrial Hospitals Care Facilities	Land Use Sub-CategorySingle FamilySenior HousingOther HousingOther HousingGeneral CommercialRetailGeneral IndustrialGeneral OfficeGas StationAutomatic Car WashSelf Service Car WashHotelFood Service QualityFood Service High Turnover Sit-downFood Service Fast FoodHospitals GeneralConvalescentDay CareCase by Case	Number of Units	Units of Measure DU DU TSF TSF VSF Site Stall Room TSF TSF TSF TSF TSF TSF Bed Person ADT	x x x x x x x x x x x x x x x x x x x	Fee \$ \$ \$ \$ \$ \$ \$ \$ \$ \$ \$ \$ \$	e (\$) per Unit 69.00 22.00 46.00 87.00 13.00 73.00 168.00 449.00 221.00 50.00 347.00 729.00 1,020.00 83.00 10.00 6.00 5.61					

[CITY RECIPROCAL FEE]

Fee Number

Date: \_\_\_\_\_

# **County of Ventura** TRAFFIC IMPACT MITIGATION FEE APPLICATION IN ACCORDANCE WITH THE SIMI VALLEY RECIPROCAL TRAFFIC AGREEMENT FEE CALCULATION WORKSHEET

800 South Victoria Avenue, Ventura, CA 93003-1620 (805) 654-2055 fax (805) 654-5169

(USE TO CALCULATE CITY FEE FOR PROJECTS IN THE UNINCORPORATED AREA AND IN CITY OF SIMI VALLEY AREA OF INTEREST)

#### THIS SECTION TO BE COMPLETED BY APPLICANT

Pursuant to Ordinance Number 4246 as approved by the County Board of Supervisors on October 23, 2001, the applicable City-County Reciprocal Traffic Agreement, and according to the Chapter 6 of Division 8 of the Ventura County Ordinance Code, I am paying County of Ventura Traffic Impact Mitigation Fee in connection with the project described below.

Agent Name: \_\_\_\_

Mailing Address: \_\_\_\_\_ Mailing Address: \_\_\_\_\_

Applicant:

City & ZIP: \_\_\_\_\_ City & ZIP: \_\_\_\_\_

Phone: \_\_\_\_\_

Project Address: \_\_\_\_

Phone:

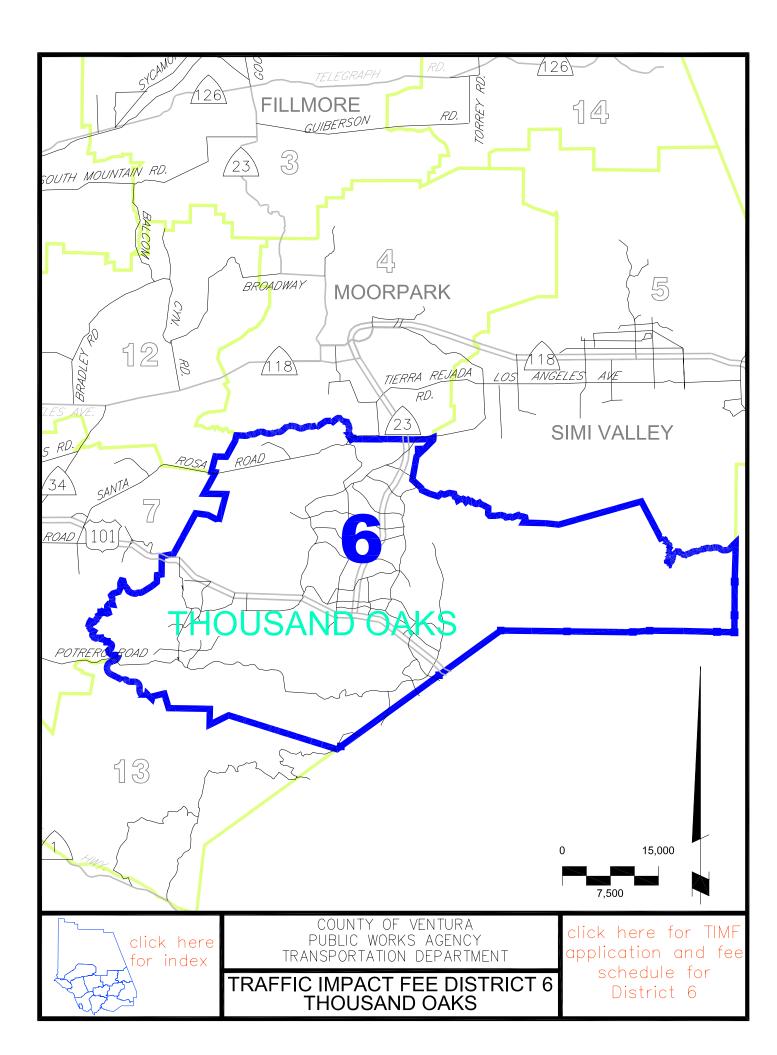
Project Description:

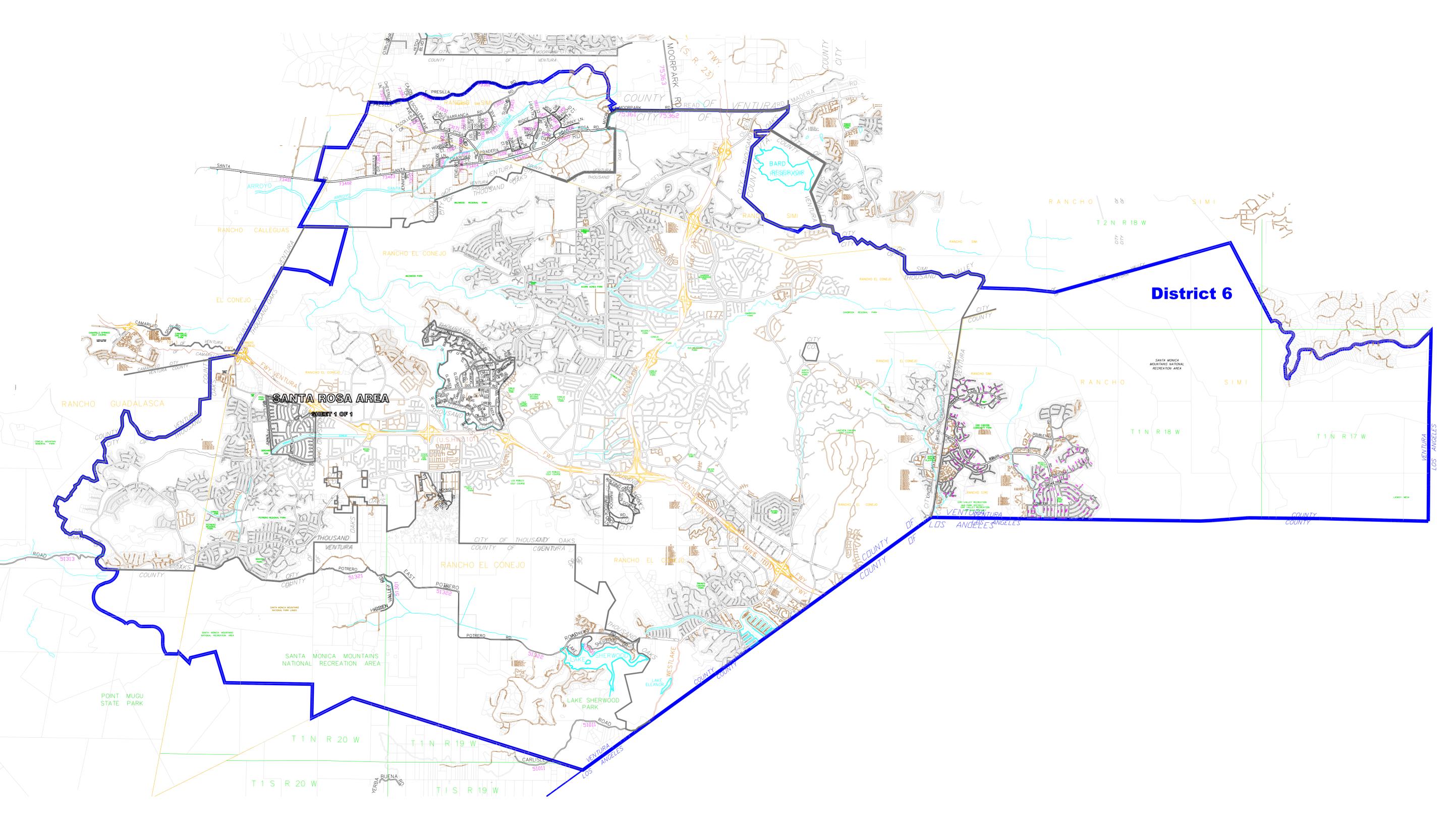
Agent Signature: \_\_\_\_

\_\_\_\_\_ Applicant Signature: \_\_\_\_

THIS SECTION TO BE COMPLETED BY THE TRANSPORTATION DEPARTMENT									
Land Use	Land Use	Number	Units of		Fee (\$) per				
Category	Sub-Category	of Units	Measure	х	Unit	=			
Residential	Single Family		DU	х	\$1,200.00	=			
	Senior Housing		DU	х	\$360.00	=			
	Other Housing		DU	х	\$840.00	=			
Commercial/	General CommercialRetail		TSF	х	\$1,600.00	=			
Industrial	General Industrial		TSF	х	\$320.00	=			
	General Office		TSF	х	\$1,280.00	=			
	Gas Station		VSF	х	\$3,000.00	=			
	Automatic Car Wash		Site	х	\$8,000.00	=			
	Self Service Car Wash		Stall	х	\$4,000.00	=			
	Hotel		Room	х	\$900.00	=			
	Food Service Quality		TSF	х	\$6,200.00	=			
	Food Service High Turnover Sit-down		TSF	x	\$13,000.00	I			
	Food Service Fast Food		TSF	х	\$18,200.00	=			
Hospitals	Hospitals General		TSF	х	\$15,000.00	=			
Care Facilities	Convalescent		Bed	х	\$200.00	=			
	Day Care		Person	x	\$150.00	=			
Traffic Study	Residential Case by Case		ADT	x	\$100.00	=			
Traffic Study	Non-Residential Case by Case		ADT	x	\$47.00	=			
City of Simi Valle	ey Fee per Reciprocal Agreement,	(if applicable	):		+	=			
	District Trust Fund Number:	6195-6105			TOTA	L FEE:			
Payee Name:		Address:			Check		Check #		
City, State, ZIP:		Phone:			Cash				
					Received by:				

Effective: Dec. 20, 2021. Valid until amended by written notification from City to County





[COUNTY FEE]				l	Fee Number					
	County of Ventura TRAFFIC IMPACT MITIGATION FEE APPLICATION PUBLIC WORKS AGENCY TRANSPORTATION DEPARTMENT 800 South Victoria Avenue, Ventura, CA 93003-1620 (805) 654-2055 fax (805) 654-5169 (USE TO CALCULATE COUNTY FEE FOR PROJECTS IN THE UNINCORPORATED AREA WITHIN THOUSAND OAKS TIMF DISTRICT									
	THIS SECTION	N TO BE CO	MPLETED B	BY APP	LICANT					
Reciprocal Traffic	nce Number 4246 as approved by the Agreement, and according to the Chaj npact Mitigation Fee in connection wit	pter 6 of Divisio	on 8 of the Ventu escribed below.	ra County	y Ordinance Co	de, I am	paying County of			
Agent Name:			Applicant:							
Mailing Address:			Mailing Addres	ss:						
City & ZIP:			City & ZIP:							
Phone:			Phone:							
Project Address:										
Project Description	n:									
Project Descriptio										
Project Descriptio			Applicant Sig	nature:						
Agent Signature:	0,									
Agent Signature:		PLETED BY								
Agent Signature:	THIS SECTION TO BE COM	Number	THE TRANS		ATION DEP Fee (\$) per	ARTM				
Agent Signature:	THIS SECTION TO BE COM Land Use Sub-Category		THE TRANS	SPORT	ATION DEP Fee (\$) per Unit	ARTM				
Agent Signature:	THIS SECTION TO BE COM Land Use Sub-Category Single Family	Number	THE TRANS	SPORT	ATION DEP Fee (\$) per Unit \$ 97.00	ARTM = =				
Agent Signature:	THIS SECTION TO BE COM Land Use Sub-Category Single Family Senior Housing	Number	THE TRANS	SPORT/	ATION DEP Fee (\$) per Unit \$ 97.00 \$ 27.00	<b>ARTM</b> = = = =				
Agent Signature:	THIS SECTION TO BE COM Land Use Sub-Category Single Family Senior Housing Other Housing	Number	THE TRANS	SPORTA x x x x	ATION DEP Fee (\$) per Unit \$ 97.00 \$ 27.00 \$ 67.00	ARTM = = = =				
Agent Signature: Land Use Category Residential	THIS SECTION TO BE COM Land Use Sub-Category Single Family Senior Housing Other Housing General CommercialRetail	Number	THE TRANS	SPORTA X X X X	ATION DEP Fee (\$) per Unit \$ 97.00 \$ 27.00 \$ 67.00 \$ 123.00	ARTM = = = =				
Agent Signature: Land Use Category Residential Commercial/	THIS SECTION TO BE COM Land Use Sub-Category Single Family Senior Housing Other Housing General CommercialRetail General Industrial	Number	THE TRANS Units of Measure DU DU DU TSF TSF	SPORTA X X X X	ATION DEP Fee (\$) per Unit \$ 97.00 \$ 27.00 \$ 67.00 \$ 123.00 \$ 25.00	ARTM = = = = =				
Agent Signature: Land Use Category Residential Commercial/	THIS SECTION TO BE COMI         Land Use         Sub-Category         Single Family         Senior Housing         Other Housing         General CommercialRetail         General Industrial         General Office	Number	THE TRANS	SPORTA X X X X X X X	ATION DEP           Fee (\$) per           Unit           \$ 97.00           \$ 27.00           \$ 67.00           \$ 123.00           \$ 25.00           \$ 101.00	ARTM = = = = = =				
Agent Signature: Land Use Category Residential Commercial/	FITIS SECTION TO BE COMI         Land Use         Sub-Category         Single Family         Senior Housing         Other Housing         General CommercialRetail         General Industrial         General Office         Gas Station	Number	THE TRANS	SPORTA X X X X X X X X X X	ATION DEP Fee (\$) per Unit \$ 97.00 \$ 27.00 \$ 67.00 \$ 123.00 \$ 25.00 \$ 101.00 \$ 237.00	ARTM = = = = =				
Agent Signature: Land Use Category Residential Commercial/	THIS SECTION TO BE COMI         Land Use       Sub-Category         Single Family       Senior Housing         Other Housing       Other Housing         General CommercialRetail       General Industrial         General Office       Gas Station         Automatic Car Wash       Description	Number	THE TRANS Units of Measure DU DU DU TSF TSF TSF VSF Site	SPORTA x x x x x x x x x x x x x	ATION DEP           Fee (\$) per           Unit           \$ 97.00           \$ 27.00           \$ 67.00           \$ 123.00           \$ 25.00           \$ 101.00           \$ 237.00           \$ 25.00	ARTM				
Agent Signature: Land Use Category Residential Commercial/	FHIS SECTION TO BE COMI         Land Use       Sub-Category         Single Family       Senior Housing         Other Housing       Other Housing         General CommercialRetail       General Industrial         General Office       Gas Station         Automatic Car Wash       Self Service Car Wash	Number	THE TRANS Units of Measure DU DU DU TSF TSF TSF TSF VSF Site Stall	SPORTA x x x x x x x x x x x x x	ATION DEP           Fee (\$) per           Unit           \$ 97.00           \$ 27.00           \$ 27.00           \$ 27.00           \$ 27.00           \$ 27.00           \$ 27.00           \$ 27.00           \$ 27.00           \$ 27.00           \$ 123.00           \$ 25.00           \$ 101.00           \$ 237.00           \$ 625.00           \$ 314.00	ARTM				
Agent Signature: Land Use Category Residential Commercial/	THIS SECTION TO BE COMI         Land Use       Sub-Category         Single Family       Senior Housing         Other Housing       Other Housing         General CommercialRetail       General Industrial         General Office       Gas Station         Automatic Car Wash       Description	Number	THE TRANS Units of Measure DU DU DU TSF TSF TSF VSF Site	SPORTA x x x x x x x x x x x x x	ATION DEP           Fee (\$) per           Unit           \$ 97.00           \$ 27.00           \$ 67.00           \$ 123.00           \$ 25.00           \$ 101.00           \$ 237.00           \$ 25.00	ARTM				

Sit-down

Hospitals --

Care Facilities

Traffic Study

Payee Name:

City, State, ZIP: \_

Food Service -- Fast Food

City of Thousand Oaks Fee per Reciprocal Agreement, (if applicable):

District Trust Fund Number: 6195-6106

Address: -

Phone: -

Hospitals -- General

Convalescent

Case by Case

Day Care

Roy .

Check # \_

1,427.00

117.00

12.00

10.00

7.83

Check

Cash

Received by:

=

=

=

TOTAL FEE:

\$ х

\$

\$

\$

х

х

х \$

х

TSF

TSF

Bed

Person

ADT

# **THOUSAND OAKS**

Fee Number

Date:

#### **County of Ventura CITY OF THOUSAND OAKS TRAFFIC IMPACT MITIGATION FEE** IN ACCORDANCE WITH THE THOUSAND OAKS RECIPROCAL TRAFFIC AGREEMENT FEE CALCULATION WORKSHEET

(USE TO CALCULATE THE CITY FEE FOR PROJECTS IN THE UNINCORPORATED AREA AND IN CITY OF THOUSAND OAKS AREA OF INTEREST)

Applicant: \_\_\_\_\_

Mailing Address: \_\_\_\_\_

Phone: \_\_\_\_\_

Project Address:

City & Zip Code: \_\_\_\_\_

Project Description:

Use	Land Use	
ory	Sub-Category	

Land Use Category	Land Use Sub-Category	Number of Units	Units of Measure	x	Fe	e (\$) per Unit	=	Fee (\$)
Residential	Single-Family		DU	х	\$	6,834.00	=	
	Multi-Family		DU	х	\$	4,210.00	=	
	Senior Housing		DU	х		(1)	=	
	Other Housing		DU	х		(2)	=	
Commercial/	General Commercial Retail		SF	х	\$	9.34	=	
Industrial	General Industrial Industrial Park		SF	х	\$	3.17	=	
	General Office Office		SF	х	\$	11.10	=	
	Gas Station		SF	х		(1)	=	
	Automatic Car Wash		SF	х		(1)	=	
	Self Service Car Wash		SF	х		(1)	=	
	Hotel		Room	х	\$	3,906.00	=	
	Food Service Quality		SF	х		(1)	=	
	Food Service High Turnover Sit-Down		SF	x		(1)		
	Food Service Fast Food		SF	х		(1)	=	
Hospitals Care Facilities	Hospitals General		SF	х		(1)	=	
Care Facinities	Convalescent - Assisted Living		Bed	x	\$	1,465.00	=	
	Day Care		Person	x		(1)	=	
Traffic Study	Case by Case		ADT	х		(1)	II	
City Fee per City	-County Reciprocal Agreement (Tr	ransfer total Th	nousand Oaks f	fee to T	IMF I	Form)	=	

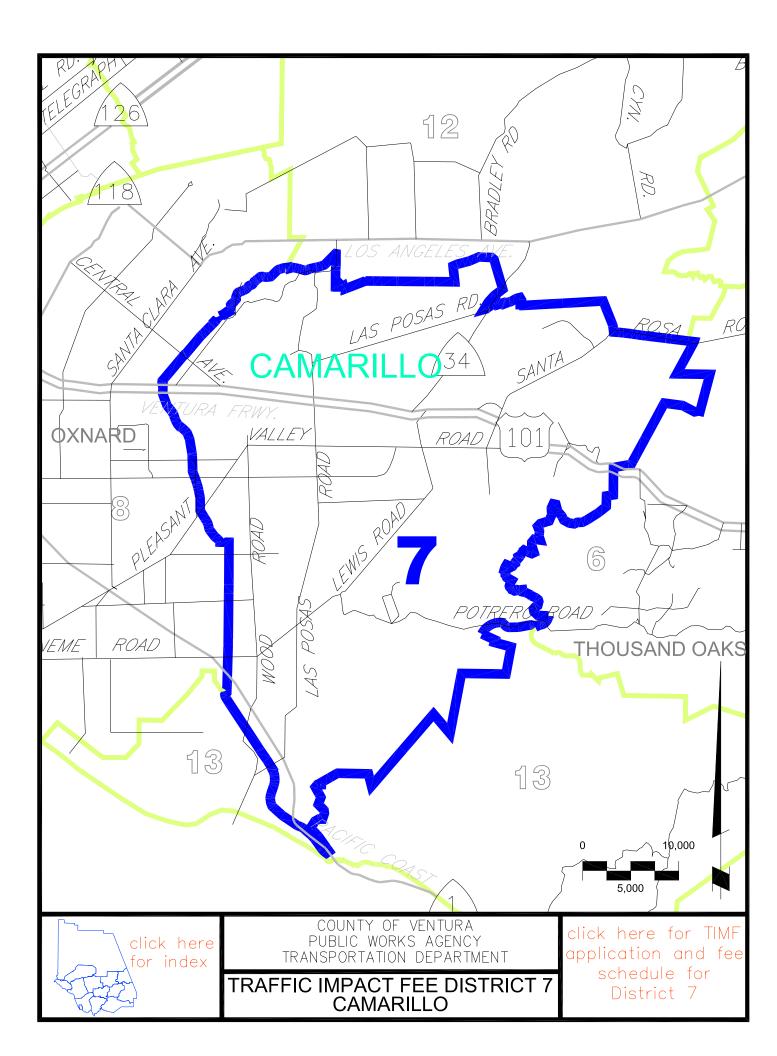
When complete -- copies to: Pink (Applicant); White (Transportation Department); and others as directed by the Deputy Director of Public Works, Transportation Department.

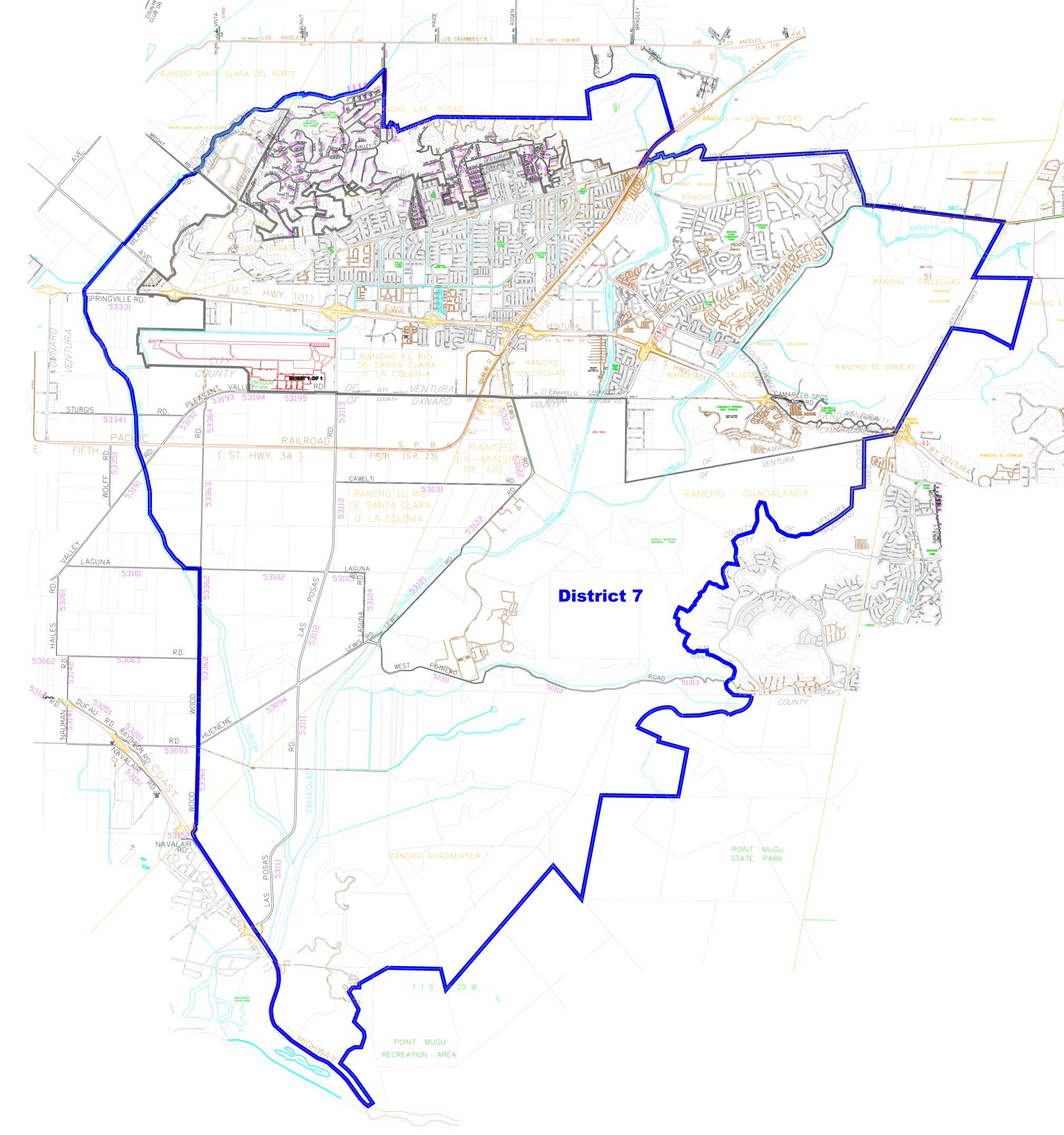
Fees verified August 2023. Valid until amended by written notification from City to County.

(1) For fees not listed for specific land use, applicant must contact City of Thousand Oaks for fee.

(2) For Accessory Dwelling Units, computation as follows: Fee = ADU SF / SFDU SF x SFDU Rate.

**REVISED**:





# **DISTRICT 7 (Camarillo)**

[COUNTY FEE]

Fee Number \_\_\_\_\_\_ Date: \_\_\_\_\_

# County of Ventura TRAFFIC IMPACT MITIGATION FEE APPLICATION PUBLIC WORKS AGENCY TRANSPORTATION DEPARTMENT

800 South Victoria Avenue, Ventura, CA 93003-1620 (805) 654-2055 fax (805) 654-5169 (USE TO CALCULATE COUNTY FEE FOR PROJECTS IN THE UNINCORPORATED AREA WITHIN CAMARILLO TIMF DISTRICT)

#### THIS SECTION TO BE COMPLETED BY APPLICANT

Pursuant to Ordinance Number 4246 as approved by the County Board of Supervisors on October 23, 2001, the applicable City-County Reciprocal Traffic Agreement, and according to the Chapter 6 of Division 8 of the Ventura County Ordinance Code, I am paying County of Ventura Traffic Impact Mitigation Fee in connection with the project described below. Λ, 

Agent Name:	Applicant:
Mailing Address:	Mailing Address:
City & ZIP:	City & ZIP:
Phone:	Phone:
Project Address:	
Project Description:	
Agent Signature:	Applicant Signature:

									=
r	THIS SECTION TO BE COMP	LETED BY	THE TRAN	SPORT	ATI	ON DEPA	RTMI	ENT	
Land Use Category	Land Use Sub-Category	Number of Units	Units of Measure	X	Fe	e (\$) per Unit	=		
Residential	Single Family		DU	X	\$	870.00	=		
	Senior Housing		DU	x	\$	259.00	=		
	Other Housing	<b>C</b>	DU	х	\$	609.00	=		
Commercial/	General CommercialRetail	8	TSF	х	\$	1,159.00	=		
Industrial	General Industrial		TSF	X	\$	232.00	=		
	General Office		TSF	х	\$	930.00	2		
	Gas Station		VSF	х	\$	2,172.00	Ē		
	Automatic Car Wash		Site	х	\$	5,787.00	=	0	
	Self Service Car Wash		Stall	x	\$	2,894.00	=		
	Hotel		Room	x	\$	651.00	-		
	Food Service Quality		TSF	х	\$	4,487.00	=		
	Food Service High Turnover Sit-down		TSF	x	\$	9,408.00	=		0
	Food Service Fast Food		TSF	х	\$	13,168.00	=	<b>C</b>	
Hospitals	Hospitals General		TSF	х	\$	1,085.00	=		
Care Facilities	Convalescent		Bed	х	\$	147.00	=		
	Day Care		Person	х	\$	109.00	=		
Traffic Study	Case by Case		ADT	х	\$	72.18	=		
City of Camarille	b Fee per Reciprocal Agreement, (it	f applicable):	·				=		]
	District Trust Fund Number:	6195-6107				TOTA	L FEE:		1
Payee Name:		Address:				Check		Check #	
City, State, ZIP:		Phone:				Cash			
					Re	ceived by:			

[CITY RECIPROCAL FEE]

Date

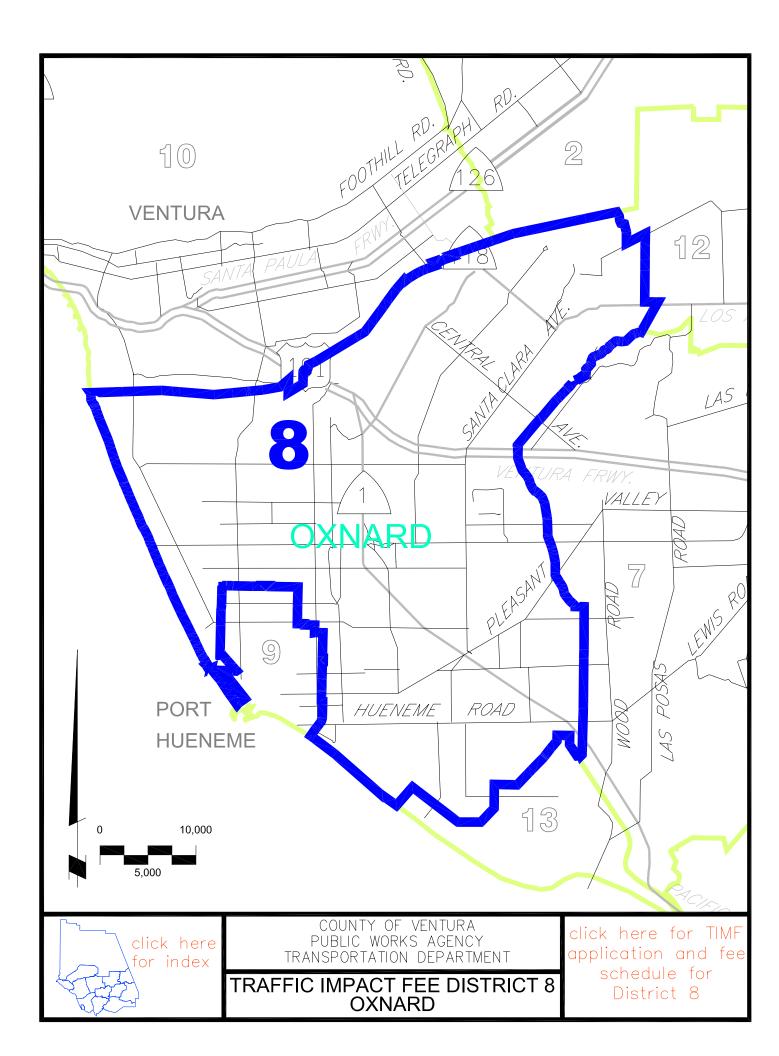
## County of Ventura CITY OF CAMARILLO TRAFFIC IMPACT MITIGATION FEE IN ACCORDANCE WITH THE CAMARILLO RECIPROCAL TRAFFIC AGREEMENT FEE CALCULATION WORKSHEET

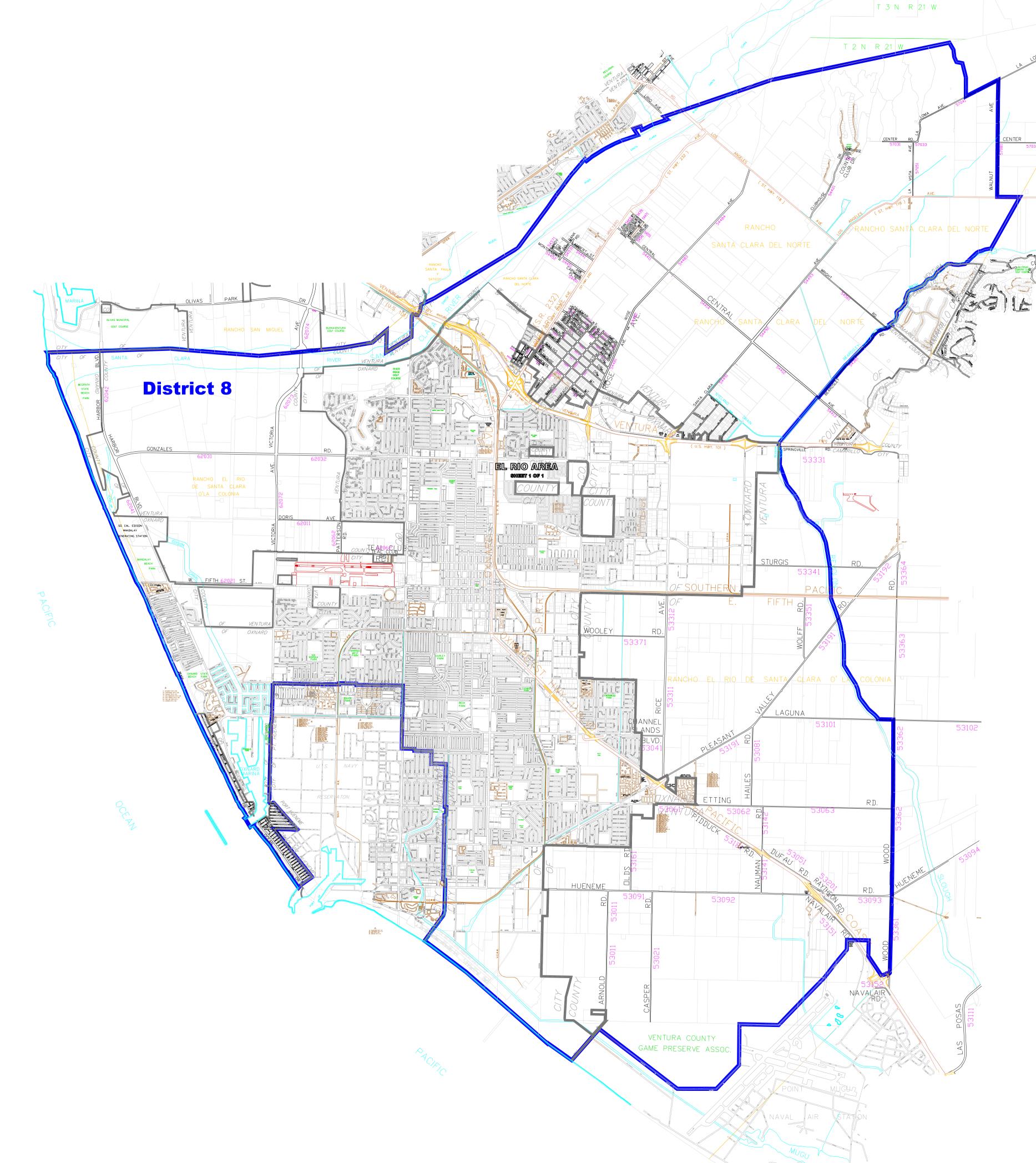
(USE TO CALCULATE THE CITY FEE FOR PROJECTS IN THE UNINCORPORATED AREA AND IN CITY OF CAMARILLO AREA OF INTEREST)

Applicant:	Phone:
Mailing Address:	Project Address:
City & Zip Code:	Project Description:

Land Use Category	Land Use Sub-Category	Number of Units	Units of Measure	X	Fees (\$) per Unit	=	Fee (\$)
Residential	Single Family		DU	x	\$828.00	=	
	Senior Housing		DU	x	\$248.00	=	
	Other Housing		DU	х	\$580.00	=	
Commercial/ Industrial	General Commercial Retail		TSF	х	\$1,104.00	=	
	General Industrial		TSF	x	\$220.00	=	
	General Office		TSF	x	\$884.00	=	
	Gas Station		VFS	x	\$2,070.00	=	
	Automatic Car Wash		Site	х	\$5,520.00	=	
	Self Service Car Wash		Stall	х	\$2,760.00	=	
	Hotel		Room	x	\$621.00	=	
	Food ServiceQuality		TSF	х	\$4,278.00	=	
	Food ServiceHigh Turnover Sitdown		TSF	x	\$8,970.00	=	
	Food ServiceFast Food		TSF	х	\$12,558.00	=	
Hospitals	HospitalsGeneral		TSF	х	\$10,350.00	=	
Care Facilities	Convalescent Care		Bed	х	\$138.00	=	
	Day Care		Person	x	\$104.00	=	
Traffic Study	Case by Case		ADT	х	\$69.00	=	
City Fee per City	-County Reciprocal Agreeme	ent (Transfer tota	l Camarillo fe	e to T	IMF Form)	=	

When complete -- copies to: Pink (Applicant); White (Transportation Department); and others as directed by the Deputy Director of Public Works, Transportation Department.





					-				
					Fee N				
						Date:			
		County of	Ventura		ND7				
0	TRAFFIC IMPAC	F MITÍGA blic wor	ATION FE	£E AP CY	PLIC	ATIO	N		
	TRANSI	PORTATIO	N DEPAR	TMEN					
<b>Q</b>		ictoria Avenue 05) 654-2055			620				
USE	TO CALCULATE COUNTY FEE FOR PRO						D TIMF C	ISTRICT)	
	THIS SECTION								
	Agreement, and according to the Chap								
	apact Mitigation Fee in connection with				unty Ord		Jue, I an	n paying v	
Agent Name:			Applicant:						
Ň									
Mailing Address:			Mailing Addr	ess:					
City & ZIP:			City & ZIP: _						
Phone:			Phone:						
Project Address:									
Project Description	n:								
Agent Signature:	0, •		Applicant Sig	mature					
Agent Signature.				gnature.					
									_
75		THE DAY		CDOD	TITIO	NDDD			
	HIS SECTION TO BE COMPL			SPOR	1		ARTM	ENT	
Land Use	Land Use	Number	Units of	SPOR	Fee (	\$) per		ENT	
	Land Use Sub-Category		Units of Measure	SPOR	Fee ( U		+ RTM = =	ENT	
Land Use Category	Land Use	Number	Units of	SPOR	Fee ( U \$	\$) per nit	=	ENT	
Land Use Category	Land Use Sub-Category Single Family Senior Housing	Number	Units of Measure DU		Fee ( U \$	\$) per nit 891.00	=		
Land Use Category	Land Use Sub-Category Single Family	Number	Units of Measure DU DU	x	Fee ( U \$ \$	\$) per nit 891.00 265.00 623.00	=		
Land Use Category Residential	Land Use Sub-Category Single Family Senior Housing Other Housing	Number	Units of Measure DU DU DU TSF	x	Fee ( U \$ \$ \$ \$ \$ \$	\$) per nit 891.00 265.00 623.00 190.00	=		 
Land Use Category Residential Commercial/	Land Use         Sub-Category         Single Family         Senior Housing         Other Housing         General CommercialRetail	Number	Units of Measure DU DU DU TSF TSF	x	Fee ( U \$ \$ \$ \$ \$ \$ \$ \$ \$ \$	\$) per nit 891.00 265.00 623.00	=		
Land Use Category Residential Commercial/	Land Use         Sub-Category         Single Family         Senior Housing         Other Housing         General CommercialRetail         General Industrial	Number	Units of Measure DU DU DU TSF	x	Fee ( U \$ \$ \$ \$ \$ \$ \$ \$ \$ \$	\$) per nit 891.00 265.00 623.00 190.00 242.00 951.00	=		
Land Use Category Residential Commercial/	Land Use         Sub-Category         Single Family         Senior Housing         Other Housing         General CommercialRetail         General Industrial         General Office	Number	Units of Measure DU DU DU TSF TSF TSF	x x x x x x x	Fee ( U \$ \$ \$ \$ \$ \$ \$ \$ \$ \$ \$ \$ \$ \$ \$ \$ \$ \$	\$) per nit 891.00 265.00 623.00 190.00 242.00 951.00 228.00	=		
Land Use Category Residential Commercial/	Land Use         Sub-Category         Single Family         Senior Housing         Other Housing         General CommercialRetail         General Industrial         General Office         Gas Station	Number	Units of Measure DU DU DU TSF TSF TSF VSF Site	x x x x x x x x x x x	Fee ( U \$ \$ \$ \$ \$ \$ \$ \$ \$ \$ \$ \$ \$ \$ \$ \$ \$ \$	\$) per nit 891.00 265.00 623.00 190.00 242.00 951.00 228.00 942.00			
Land Use Category Residential Commercial/	Land Use Sub-CategorySingle FamilySenior HousingOther HousingGeneral CommercialRetailGeneral IndustrialGeneral OfficeGas StationAutomatic Car Wash	Number	Units of Measure DU DU DU TSF TSF TSF TSF VSF	x x x x x x x x x x x	Fee ( U \$ \$ \$ \$ \$ \$ \$ \$ \$ \$ \$ \$ \$ \$ \$ \$ \$ \$	\$) per nit 891.00 265.00 623.00 190.00 242.00 951.00 228.00			
Land Use Category Residential Commercial/	Land Use         Sub-Category         Single Family         Senior Housing         Other Housing         General CommercialRetail         General Industrial         General Office         Gas Station         Automatic Car Wash         Self Service Car Wash	Number	Units of Measure DU DU DU TSF TSF TSF VSF Site Stall	x x x x x x x x x x x	Fee ( U \$ \$ \$ \$ \$ \$ \$ \$ \$ \$ \$ \$ \$ \$ \$ \$ \$ \$	\$) per nit 891.00 265.00 623.00 190.00 242.00 951.00 228.00 942.00 970.09			
Land Use Category Residential Commercial/	Land Use         Sub-Category         Single Family         Senior Housing         Other Housing         General CommercialRetail         General Industrial         General Office         Gas Station         Automatic Car Wash         Self Service Car Wash         Hotel	Number	Units of Measure DU DU DU TSF TSF TSF VSF Site Stall Room TSF	x x x x x x x x x x x x x x x x x x x	Fee ( U \$ \$ \$ \$ \$ \$ \$ \$ \$ \$ \$ \$ \$ \$ \$ \$ \$ \$	\$) per nit 891.00 265.00 623.00 190.00 242.00 951.00 228.00 942.00 970.00 668.00 608.00			
Land Use Category Residential Commercial/	Land Use Sub-CategorySingle FamilySenior HousingOther HousingOther HousingGeneral CommercialRetailGeneral IndustrialGeneral OfficeGas StationAutomatic Car WashSelf Service Car WashHotelFood Service QualityFood Service High Turnover Sit-down	Number	Units of Measure DU DU DU TSF TSF TSF VSF Site Stall Room	x x x x x x x x x x x x x x x x x x	Fee ( U S S S S S S S S S S S S S S S S S S	\$) per nit 891.00 265.00 623.00 190.00 242.00 951.00 942.00 942.00 942.00 668.00 608.00 655.00			
Land Use Category Residential Commercial/ Industrial	Land Use Sub-CategorySingle FamilySenior HousingOther HousingOther HousingGeneral CommercialRetailGeneral IndustrialGeneral OfficeGas StationAutomatic Car WashSelf Service Car WashHotelFood Service QualityFood Service High Turnover	Number	Units of Measure DU DU DU TSF TSF TSF VSF Site Stall Room TSF	x x x x x x x x x x x x x x x x x x x	Fee ( U S S S S S S S S S S S S S S S S S S	\$) per nit 891.00 265.00 623.00 190.00 242.00 951.00 228.00 942.00 970.00 668.00 608.00			
Land Use Category Residential Commercial/ Industrial Hospitals	Land Use Sub-CategorySingle FamilySenior HousingOther HousingOther HousingGeneral CommercialRetailGeneral IndustrialGeneral OfficeGas StationAutomatic Car WashSelf Service Car WashHotelFood Service QualityFood Service High Turnover Sit-down	Number	Units of Measure DU DU DU TSF TSF TSF VSF Site Stall Room TSF TSF	X X X X X X X X X X X X X X X X X X X	Fee ( U \$ \$ \$ \$ \$ \$ \$ \$ \$ \$ \$ \$ \$ \$ \$ \$ \$ \$	\$) per nit 891.00 265.00 623.00 190.00 242.00 951.00 942.00 942.00 942.00 668.00 608.00 655.00			
Land Use Category Residential Commercial/ Industrial	Land Use Sub-CategorySingle FamilySenior HousingOther HousingOther HousingGeneral CommercialRetailGeneral IndustrialGeneral OfficeGas StationAutomatic Car WashSelf Service Car WashHotelFood Service QualityFood Service High TurnoverSit-downFood Service Fast Food	Number	Units of Measure DU DU DU TSF TSF TSF Site Stall Room TSF TSF TSF	x x x x x x x x x x x x x x x x x x x	Fee ( U S S S S S S S S S S S S S S S S S S	\$) per nit 891.00 265.00 623.00 242.00 951.00 228.00 942.00 942.00 668.00 668.00 668.00 655.00 520.00			
Land Use Category Residential Commercial/ Industrial Hospitals	Land Use Sub-CategorySingle FamilySenior HousingOther HousingOther HousingGeneral CommercialRetailGeneral IndustrialGeneral OfficeGas StationAutomatic Car WashSelf Service Car WashHotelFood Service QualityFood Service High TurnoverSit-downFood Service Fast FoodHospitals General	Number	Units of Measure DU DU TSF TSF TSF VSF Site Stall Room TSF TSF TSF TSF	X X X X X X X X X X X X X X X X X X X	Fee ( U \$ \$ \$ \$ \$ \$ \$ \$ \$ \$ \$ \$ \$ \$ \$ \$ \$ \$	\$) per nit 891.00 265.00 623.00 190.00 242.00 951.00 228.00 942.00 942.00 668.00 668.00 608.00 655.00 520.00 115.00			
Land Use Category Residential Commercial/ Industrial Hospitals	Land Use Sub-CategorySingle FamilySenior HousingOther HousingOther HousingGeneral CommercialRetailGeneral IndustrialGeneral OfficeGas StationAutomatic Car WashSelf Service Car WashHotelFood Service QualityFood Service High Turnover Sit-downFood Service Fast FoodHospitals GeneralConvalescent	Number	Units of Measure DU DU DU TSF TSF VSF Site Stall Room TSF TSF TSF TSF TSF	x x x x x x x x x x x x x x x x x x x	Fee ( U \$ \$ \$ \$ \$ \$ \$ \$ \$ \$ \$ \$ \$ \$ \$ \$ \$ \$	\$) per nit 891.00 265.00 623.00 190.00 242.00 951.00 942.00 942.00 942.00 668.00 668.00 655.00 520.00 115.00 149.00			
Land Use Category Residential Commercial/ Industrial Hospitals Care Facilities Traffic Study	Land Use Sub-CategorySingle FamilySenior HousingOther HousingOther HousingGeneral CommercialRetailGeneral IndustrialGeneral OfficeGas StationAutomatic Car WashSelf Service Car WashHotelFood Service QualityFood Service High Turnover Sit-downFood Service Fast FoodHospitals GeneralConvalescentDay CareCase by Case	Number of Units	Units of Measure DU DU TSF TSF TSF VSF Site Stall Room TSF TSF TSF TSF TSF TSF Bed Person	x x x x x x x x x x x x x x x x x x x	Fee ( U \$ \$ \$ \$ \$ \$ \$ \$ \$ \$ \$ \$ \$ \$ \$ \$ \$ \$	\$) per nit 891.00 265.00 623.00 190.00 242.00 951.00 228.00 942.00 970.00 668.00 608.00 655.00 520.00 115.00 149.00 111.00			
Land Use Category Residential Commercial/ Industrial Hospitals Care Facilities Traffic Study	Land Use Sub-CategorySingle FamilySenior HousingOther HousingOther HousingGeneral CommercialRetailGeneral IndustrialGeneral OfficeGas StationAutomatic Car WashSelf Service Car WashHotelFood Service QualityFood Service High Turnover Sit-downFood Service Fast FoodHospitals GeneralConvalescentDay CareCase by CaseFee per Reciprocal Agreement, (if approximation of the second secon	Number of Units	Units of Measure DU DU TSF TSF TSF VSF Site Stall Room TSF TSF TSF TSF TSF TSF Bed Person	x x x x x x x x x x x x x x x x x x x	Fee ( U \$ \$ \$ \$ \$ \$ \$ \$ \$ \$ \$ \$ \$ \$ \$ \$ \$ \$	\$) per nit 891.00 265.00 623.00 190.00 242.00 951.00 228.00 942.00 942.00 942.00 668.00 668.00 655.00 520.00 115.00 149.00 111.00 74.28			
Land Use Category Residential Commercial/ Industrial Hospitals Care Facilities Traffic Study City of Oxnard F	Land Use Sub-CategorySingle FamilySenior HousingOther HousingOther HousingGeneral CommercialRetailGeneral IndustrialGeneral OfficeGas StationAutomatic Car WashSelf Service Car WashHotelFood Service QualityFood Service High Turnover Sit-downFood Service Fast FoodHospitals GeneralConvalescentDay CareCase by Case	Number of Units	Units of Measure DU DU TSF TSF TSF VSF Site Stall Room TSF TSF TSF TSF TSF TSF Bed Person ADT	x x x x x x x x x x x x x x x x x x x	Fee ( U \$ \$ \$ \$ \$ \$ \$ \$ \$ \$ \$ \$ \$ \$ \$ \$ \$ \$	\$) per nit 891.00 265.00 623.00 190.00 242.00 951.00 228.00 942.00 970.00 668.00 608.00 655.00 520.00 115.00 149.00 111.00			

When complete -- copies to: Pink (Applicant); Yellow (Building and Safety), White and Goldenrod (Transportation Department); and others as directed by the Transportation Director.

X

# **DISTRICT 8 (Oxnard)**

[COUNTY RECIPROCAL FEE FOR CITY PROJECTS]

Fee Number

Date: \_\_\_\_\_

#### County of Ventura TRAFFIC IMPACT MITIGATION FEE APPLICATION PUBLIC WORKS AGENCY TRANSPORTATION DEPARTMENT

800 South Victoria Avenue, Ventura, CA 93003-1620

(805) 654-2055 fax (805) 654-5169

(USE TO CALCULATE COUNTY FEE FOR PROJECTS IN THE INCORPORATED AREA AND IN CITY OF OXNARD AREA OF INTEREST)

# THIS SECTION TO BE COMPLETED BY APPLICANT

Pursuant to Ordinance Number 4246 as approved by the County Board of Supervisors on October 23, 2001, the applicable City-County Reciprocal Traffic Agreement, and according to the Chapter 6 of Division 8 of the Ventura County Ordinance Code, I am paying County of Ventura Traffic Impact Mitigation Fee in connection with the project described below.



THIS	SECTION TO BE COMPLE	TED BY	THE TRAN	SPOR	TATION DE	PART	IMENT
Land Use Category	Land Use Sub-Category	Number of Units	Units of Measure	х	Fee (\$) per Unit		
Residential	Single Family		DU	X	\$ 367.18	=	
	Senior Housing	C	DU	x	\$ 110.00	=	
	Other Housing	8	DU	х	\$ 256.96	=	
Commercial/	General CommercialRetail	-	TSF	X	\$ 489.72	=	
Industrial	General Industrial		TSF	X	\$ 97.90	=	
	General Office		TSF	х	\$ 391.82	<b>S</b>	
	Gas Station		VSF	C	\$ 918.06	=	
	Automatic Car Wash		Site	X	\$ 2,448.60	=	
	Self Service Car Wash		Stall	х	\$ 1,224.30	-	
	Hotel		Room	X	\$ 275.44	-	
	Food Service Quality		TSF	Х	\$ 1,897,50	=	00
	Food Service High Turnover Sit-down		TSF	x	\$ 3,978.70	=	
	Food Service Fast Food		TSF	х	\$ 5,569.96	=	
Hospitals	Hospitals General		TSF	Х	\$ 459.14	=	
Care Facilities	Convalescent		Bed	Х	\$ 61.16	=	
	Day Care		Person	Х	\$ 45.76	=	
Traffic Study	Case by Case		ADT	х	\$ 30.58	=	
City of Oxnard Fe	e per Reciprocal Agreement, (if	applicable):				=	
	District Trust Fund Number: 6	5195-6108			TOTAL	FEE:	
Payee Name:		Address: _			Check		Check #
City, State, ZIP:		Phone:			Cash Received by	r:	

When complete -- copies to: Pink (Applicant); Yellow (Building and Safety), White and Goldenrod (Transportation Department); and others as directed by the Transportation Department.

## **DISTRICT 8 (Oxnard)** [RIVERPARK DEVELOPMENT] [COUNTY FEE]

Fee	N	um	be	r
Fee	N	um	be	

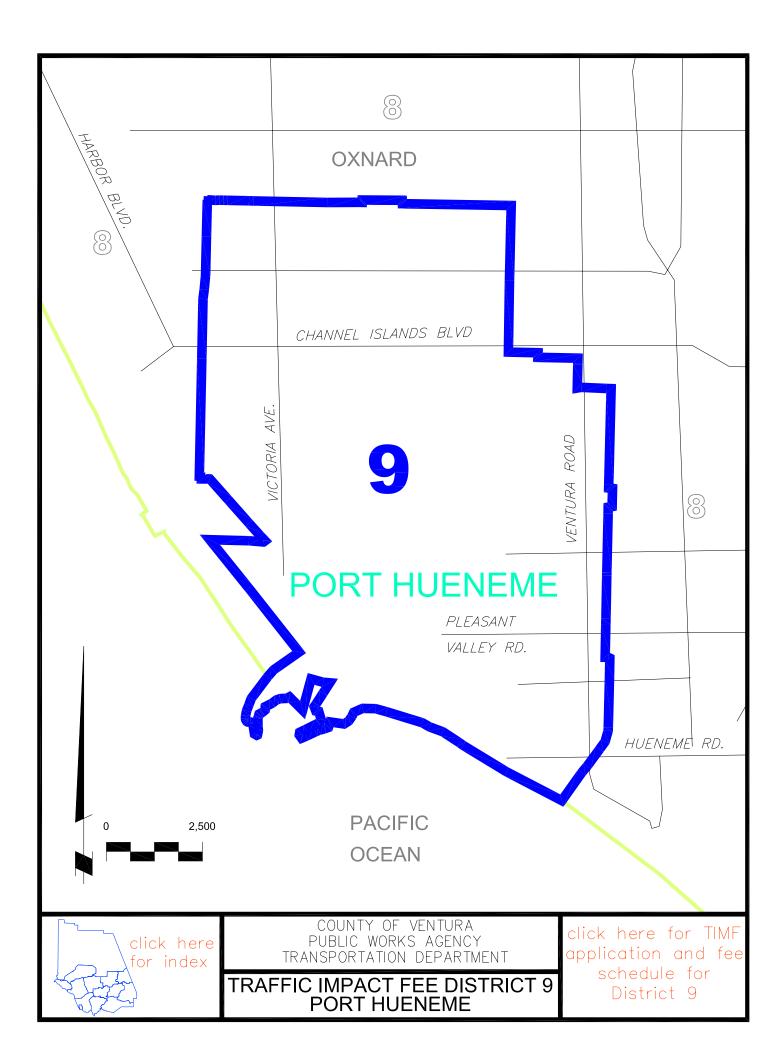
Date:

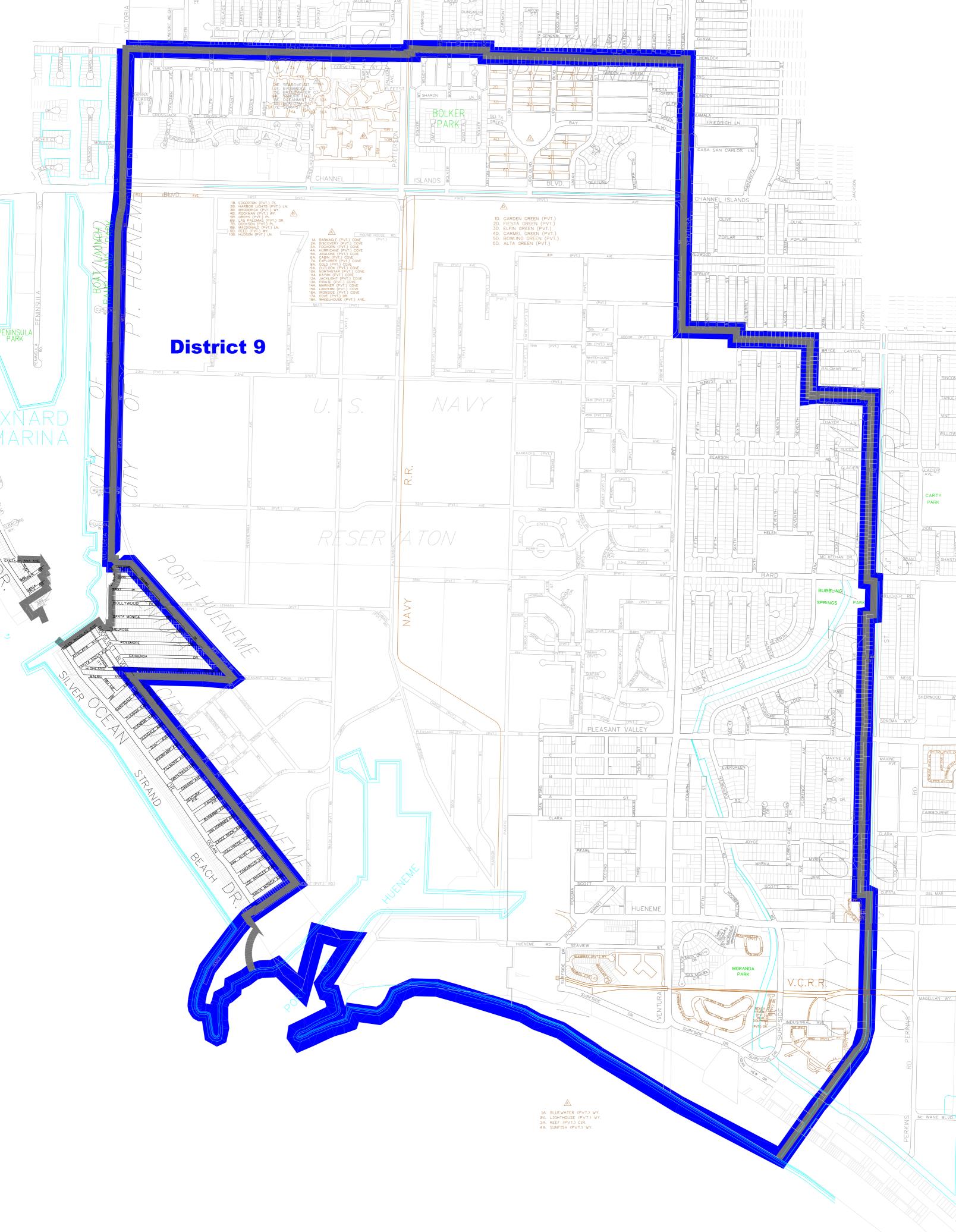
# County of Ventura SETTLEMENT FEE APPLICATION PUBLIC WORKS AGENCY TRANSPORTATION DEPARTMENT

800 South Victoria Avenue, Ventura, CA 93009-1620

	(80) THIS SECTION	5) 654-2047 TO BE CC		) BY A	PPLICANT					
	lement Agreement between the County of Ventur vith the project described below.	a and Riverp	ark Developm	ent dated	l July 15,2003. I	am payii	ng County o	of Ventura Set	tlement	
Agent Name:			Applicant:							
Mailing Address:	Mailing Address:									
City & ZIP:			City & ZIP:							
Phone:	City & ZIP: Phone:									
Project Address:										
Project Description:										
					·					
	THIS SECTION TO BE COMPI	LETED BY	THE TRA	NSPOI	RTATION DE	EPART	MENT			
Land Use Category	Land Use Sub-Category	Number of Units	Units of Measure	x	Fee (\$) per Unit					
Residential	Single Family		DU	x	\$ 1,038.82	=	\$		-	
	Other Housing		DU	х	\$ 727.78	=	\$		_	
Commercial/	Commercial					=				
Industrial	ee per Reciprocal Agreement, (if applicable):		TSF	X	\$ 1,385.78	=	\$		-	
		<b>ENALTIE</b>	s							
	Building Permit Issuance Date:		5							
	TIMF Application Date:			- #	of Days over 5					
				-	,		_			
		100/								
					pplication Date ate $= > 6$ days		\$		0.00	
			11		-	Total \$	·		0.00	
	80/ Annual Interest non days if Duilding									
	8% Annual Interest-per day: if Building Application Date and Settlement			Inte	erest Charged =					
	Application Date $=>6$ days		Sub Total	*.08/36	5 * days over 5	5	\$		0.00	
	District Trust Fund Number: 6195-	5108			ТОТ	AL FEE	: \$		-	
Payee Name:		Address:			Check	ζ.	Check			
City, State, ZIP:		Phone:			Cash			•		
					Received by:					

Valid: Oct 2024 to Oct 2025



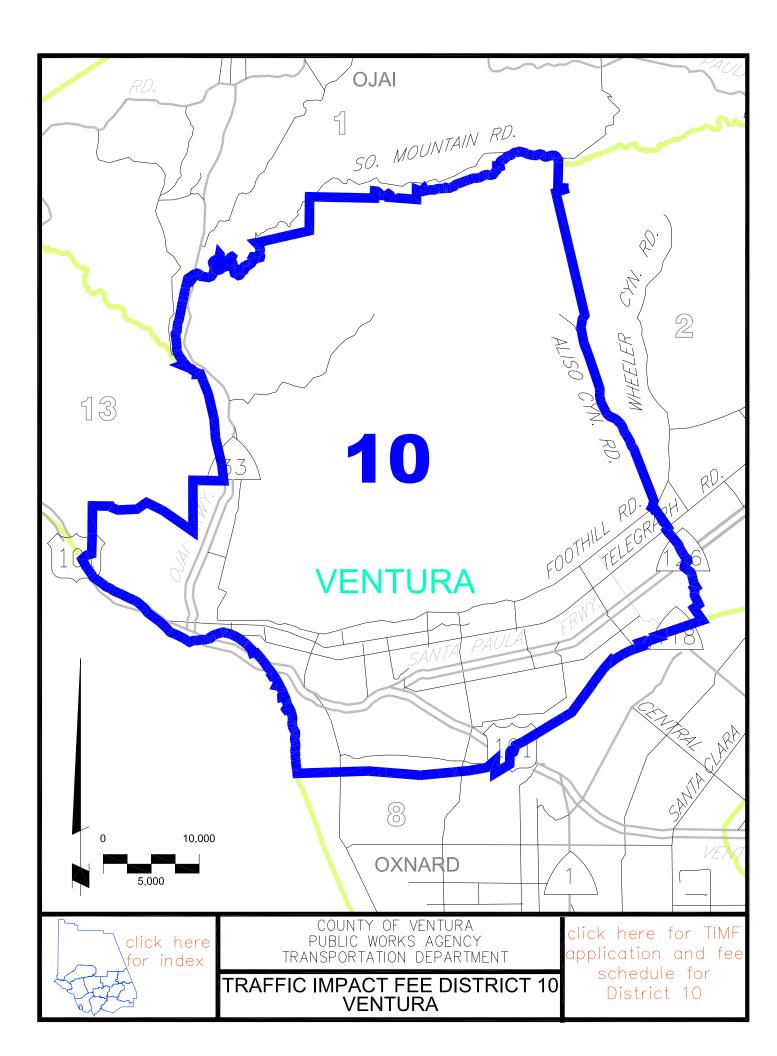


# **DISTRICT 9 (Port Hueneme)** [COUNTY RECIPROCAL FEE FOR CITY PROJECTS]

County of Ventura TRAFFIC IMPACT MITIGATION FEE APPLICATION PUBLIC WORKS AGENCY INTERNATION DEPARTMENT.         B00 South Victoria Avenue, Ventura, CA 93003-1620 (805) 654-2055 fax (805) 654-5103         OUSE TO CALCULATE COUNTY FEE FOR PROJECTS IN THE INCORPORATED AREA OF PORT HUENEME]         Pursuant to Ordinance Number 4246 as approved by the County Board of Supervisors on October 23, 2001, the applicable City-County Reciprocal Traffic Agreement, and according to the Chapter 6 of Division 8 of the Ventura County Ordinance Code, I am paying County of Venture, Traffic Impact Mitigation Fee in connection with the project described below.         Agent Name:	TRAFFIC IMPACT MITIGATION FEE APPLICATION PUBLIC WORKS AGENCY ITANSPORTATION DEPARTMENT. 800 South Victoria Avenue, Ventura, CA 93003-1620 (805) 654-2055 fax (805) 654-5169         Outer to CALCULATE COUNTY FEE FOR PROJECTS IN THE INCORPORATED AREA OF PORT HUENEME]         Pursuant to Ordinance Number 4246 as approved by the County Board of Supervisors on October 23, 2001, the applicable City-County Reciprocal Traffic Agreement, and according to the Chapter 6 of Division 8 of the Ventura County Ordinance Code, I am paying County of Ventura, Traffic Impact Mitigation Fee in connection with the project described below.         Agent Name:		Date:
Reciprocal Traffic Agreement, and according to the Chapter 6 of Division 8 of the Ventura County Ordinance Code, I am paying County of Ventura Traffic Impact Mitigation Fee in connection with the project described below.         Agent Name:	Reciprocal Traffic Agreement, and according to the Chapter 6 of Division 8 of the Ventura County Ordinance Code, I am paying County of Ventura Traffic Impact Mitigation Fee in connection with the project described below.         Agent Name:		IPACT MITIGATION FEE APPLICATION PUBLIC WORKS AGENCY RANSPORTATION DEPARTMENT South Victoria Avenue, Ventura, CA 93003-1620 (805) 654-2055 fax (805) 654-5169
Reciprocal Traffic Agreement, and according to the Chapter 6 of Division 8 of the Ventura County Ordinance Code, I am paying County of Ventura Traffic Impact Mitigation Fee in connection with the project described below.         Agent Name:	Reciprocal Traffic Agreement, and according to the Chapter 6 of Division 8 of the Ventura County Ordinance Code, I am paying County of Ventura Traffic Impact Mitigation Fee in connection with the project described below.         Agent Name:		
Ventura Traffic Impact Mitigation Fee in connection with the project described below.         Agent Name:       Applicant:         Mailing Address:       Mailing Address:         City & ZIP:       City & ZIP:         Phone:       Phone:         Project Address:       Phone:	Ventura Traffic Impact Mitigation Fee in connection with the project described below.         Agent Name:		
Mailing Address:     Mailing Address:       City & ZIP:     City & ZIP:       Phone:     Phone:       Project Address:     Phone:	Mailing Address:     Mailing Address:       City & ZIP:     City & ZIP:       Phone:     Phone:       Project Address:     Phone:		
Mailing Address:     Mailing Address:       City & ZIP:     City & ZIP:       Phone:     Phone:       Project Address:     Phone:	Mailing Address:		
City & ZIP:        Phone:        Project Address:        Project Description:	City & ZIP: City & ZIP: Phone: Phone: Project Address: Project Description:	Agent Name:	Applicant:
City & ZIP:        Phone:        Project Address:	City & ZIP:        Phone:        Project Address:	Mailing Address	Mailing Address
Phone:     Phone:       Project Address:     Project Description:	Phone:     Phone:       Project Address:     Project Description:	Maning Address:	Maining Address:
Phone:     Phone:       Project Address:     Project Description:	Phone: Phone: Project Address: Project Description:	City & ZIP:	City & ZIP:
Project Address: Project Description:	Project Address: Project Description:		
Project Description	Project Description	Phone:	Phone:
Project Description	Project Description		
		Project Address:	
Agent Signature: Applicant Signature:	Agent Signature: Applicant Signature:	Project Description:	
Agent Signature: Applicant Signature:	Agent Signature: Applicant Signature:		
		Agent Signature:	Applicant Signature:

т	HIS SECTION TO BE COMP	FTED DV	THE TO AN	SDOD	гат	ION DED	DTM	IENIT	ור
				SFUR					4
Land Use Category	Land Use Sub-Category	Number of Units	Units of Measure	x	Fe	ee (\$) per Unit	=		
Residential	Single Family		DU	Ox .	\$	985.00	=		-
	Senior Housing		DU	×	\$	294.00	=		
	Other Housing		DU	x	\$	693.00	=		
Commercial/	General CommercialRetail		TSF	Х	\$	1,317.00	=		
Industrial	General Industrial		TSF	x	\$	260.00	_		
	General Office		TSF	X	\$	1,054.00	5		
	Gas Station		VSF	x	\$	2,465.00			
	Automatic Car Wash		Site	х	\$	6,572.00		6	1
	Self Service Car Wash		Stall	X	\$	3,287.00	=	5	
	Hotel		Room	x	\$	741.00		0	
	Food Service Quality		TSF	x	\$	5,092.00	=		
	Food Service High Turnover Sit-down		TSF	x	\$	10,679.00	=	*	6
	Food Service Fast Food		TSF	х	\$	14,951.00	=		
Hospitals Care Facilities	Hospitals General		TSF	х	\$	1,232.00	O-		
Care Facilities	Convalescent		Bed	х	\$	164.00	-		
	Day Care		Person	х	\$	121.00	=		
Traffic Study	Case by Case		ADT	х	\$	81.60	=		1
City of Port Hue	neme Fee per Reciprocal Agreeme	nt, (if applicab	ole):				=		]
	District Trust Fund Number:	6195-6109				TOTA	L FEE:		1
Payee Name:		Address:				Check		Check #	
City, State, ZIP:		Phone:				Cash			
					Re	eceived by:			

Fee Number





					Faal	Numbar				
					гее .	Number Date:				
						21				
0	TRAFFIC IMPAC	County of F MITIGA	f Ventura ATION FI	CE AF	ргл	CATIO	N			
5	PU	BLIC WOF	RKS AGEN	CY			. 1			
6	800 South V	ictoria Avenue	<b>DN DEPAR</b> ' e, Ventura, CA	93003-1						
	(80 TO CALCULATE COUNTY FEE FOR PRO		fax (805) 65							
	THIS SECTION							bioritiory		
Pursuant to Ordina	nce Number 4246 as approved by the						applicat	ole City-Co	ounty	
	Agreement, and according to the Chap pact Mitigation Fee in connection with				unty O	rdinance Co	ode, I ar	n paying C	County of	
	ipact watgation ree in connection with									
Agent Name:			Applicant:							
Mailing Address:			Mailing Addr	ess:						
City & ZIP:			City & ZIP: _							
Phone:			Phone:							
									_	
Project Address:										
Project Description	n:									
Agent Signature:	0.		Applicant Sig	mature						
Т	HIS SECTION TO BE COMPL	FTFD BY	THE TRAN	SPOR'	гаті	ON DEP	ARTM	FNT		
	HIS SECTION TO BE COMPL			SPOR'			ARTM	ENT		
T Land Use Category	HIS SECTION TO BE COMPL Land Use Sub-Category	ETED BY Number of Units	THE TRAN Units of Measure	SPOR'	Fee	ON DEPA e (\$) per Unit	ARTM =	ENT		
Land Use	Land Use	Number	Units of	SPOR	Fee	e (\$) per				
Land Use Category	Land Use Sub-Category	Number	Units of Measure DU DU	SPOR	Fee	e (\$) per Unit	=			
Land Use Category Residential	Land Use Sub-Category Single Family	Number	Units of Measure DU	x	Fee \$	e (\$) per Unit 709.00	=			
Land Use Category Residential Commercial/	Land Use Sub-Category Single Family Senior Housing	Number	Units of Measure DU DU	x x x	Fee \$ \$	e (\$) per Unit 709.00 210.00 498.00 948.00	=			
Land Use Category Residential	Land Use         Sub-Category         Single Family         Senior Housing         Other Housing         General CommercialRetail         General Industrial	Number	Units of Measure DU DU DU TSF	x x x	Fee \$ \$ \$ \$ \$	e (\$) per Unit 709.00 210.00 498.00 948.00 189.00	=			
Land Use Category Residential Commercial/	Land Use Sub-Category Single Family Senior Housing Other Housing General CommercialRetail General Industrial General Office	Number	Units of Measure DU DU DU TSF TSF TSF	x x x	Fee \$ \$ \$ \$ \$ \$ \$	e (\$) per Unit 709.00 210.00 498.00 948.00 189.00 755.00	=			
Land Use Category Residential Commercial/	Land Use Sub-Category Single Family Senior Housing Other Housing General CommercialRetail General Industrial General Office Gas Station	Number	Units of Measure DU DU DU TSF TSF TSF VSF	x x x	Fee \$ \$ \$ \$ \$ \$ \$ \$ \$ \$ \$	e (\$) per Unit 709.00 210.00 498.00 948.00 189.00 755.00 1,775.00				
Land Use Category Residential Commercial/	Land Use Sub-Category Single Family Senior Housing Other Housing General CommercialRetail General Industrial General Office Gas Station Automatic Car Wash	Number	Units of Measure DU DU DU TSF TSF TSF VSF Site	x x x x x x x	Fee \$ \$ \$ \$ \$ \$ \$ \$ \$ \$ \$ \$ \$ \$ \$ \$ \$ \$	e (\$) per Unit 709.00 210.00 498.00 948.00 189.00 755.00 1,775.00 4,728.00				
Land Use Category Residential Commercial/	Land Use Sub-CategorySingle FamilySenior HousingOther HousingGeneral CommercialRetailGeneral IndustrialGeneral OfficeGas StationAutomatic Car WashSelf Service Car Wash	Number	Units of Measure DU DU TSF TSF TSF VSF Site Stall	x x x x x x x x x	Fee \$ \$ \$ \$ \$ \$ \$ \$ \$ \$ \$ \$ \$ \$ \$ \$ \$ \$	e (\$) per Unit 709.00 210.00 498.00 948.00 189.00 755.00 1,775.00 4,728.00 2,362.00				
Land Use Category Residential Commercial/	Land Use         Sub-Category         Single Family         Senior Housing         Other Housing         General CommercialRetail         General Industrial         General Office         Gas Station         Automatic Car Wash         Self Service Car Wash         Hotel	Number	Units of Measure DU DU TSF TSF TSF VSF Site Stall Room	x x x x x x x x x x x x x x x	Fee \$ \$ \$ \$ \$ \$ \$ \$ \$ \$ \$ \$ \$	e (\$) per Unit 709.00 210.00 498.00 948.00 189.00 755.00 1,775.00 4,728.00 2,362.00 533.00				
Land Use Category Residential Commercial/	Land Use Sub-CategorySingle FamilySenior HousingOther HousingGeneral CommercialRetailGeneral IndustrialGeneral OfficeGas StationAutomatic Car WashSelf Service Car WashHotelFood Service Quality	Number	Units of Measure DU DU TSF TSF TSF VSF Site Stall	x x x x x x x x x	Fee \$ \$ \$ \$ \$ \$ \$ \$ \$ \$ \$ \$ \$	e (\$) per Unit 709.00 210.00 498.00 948.00 189.00 755.00 1,775.00 4,728.00 2,362.00 533.00 3,663.00				
Land Use Category Residential Commercial/	Land Use         Sub-Category         Single Family         Senior Housing         Other Housing         General CommercialRetail         General Industrial         General Office         Gas Station         Automatic Car Wash         Self Service Car Wash         Hotel	Number	Units of Measure DU DU TSF TSF TSF VSF Site Stall Room	x x x x x x x x x x x x x x x	Fee \$ \$ \$ \$ \$ \$ \$ \$ \$ \$ \$ \$ \$	e (\$) per Unit 709.00 210.00 498.00 948.00 189.00 755.00 1,775.00 4,728.00 2,362.00 533.00				
Land Use Category Residential Commercial/	Land Use Sub-CategorySingle FamilySenior HousingOther HousingOther HousingGeneral CommercialRetailGeneral IndustrialGeneral OfficeGas StationAutomatic Car WashSelf Service Car WashHotelFood Service QualityFood Service High Turnover	Number	Units of Measure DU DU TSF TSF TSF VSF Site Stall Room TSF	x x x x x x x x x x x x x x x x	Fee \$ \$ \$ \$ \$ \$ \$ \$ \$ \$ \$ \$ \$	e (\$) per Unit 709.00 210.00 498.00 948.00 189.00 755.00 1,775.00 4,728.00 2,362.00 533.00 3,663.00				
Land Use Category Residential Commercial/ Industrial Hospitals	Land Use Sub-CategorySingle FamilySenior HousingOther HousingOther HousingGeneral CommercialRetailGeneral IndustrialGeneral OfficeGas StationAutomatic Car WashSelf Service Car WashHotelFood Service QualityFood Service High TurnoverSit-down	Number	Units of Measure DU DU TSF TSF TSF VSF Site Stall Room TSF TSF	x x x x x x x x x x x x x x x x x x x	Fee \$ \$ \$ \$ \$ \$ \$ \$ \$ \$ \$ \$ \$	e (\$) per Unit 709.00 210.00 498.00 948.00 948.00 189.00 755.00 1,775.00 4,728.00 2,362.00 533.00 3,663.00 7,681.00				
Land Use Category Residential Commercial/ Industrial	Land Use Sub-CategorySingle FamilySenior HousingOther HousingOther HousingGeneral CommercialRetailGeneral IndustrialGeneral OfficeGas StationAutomatic Car WashSelf Service Car WashHotelFood Service QualityFood Service High Turnover Sit-downFood Service Fast Food	Number	Units of Measure DU DU TSF TSF TSF VSF Site Stall Room TSF TSF TSF	x x x x x x x x x x x x x x x x x x x	Fee \$ \$ \$ \$ \$ \$ \$ \$ \$ \$ \$ \$ \$	e (\$) per Unit 709.00 210.00 498.00 948.00 189.00 755.00 1,775.00 4,728.00 2,362.00 533.00 3,663.00 7,681.00				
Land Use Category Residential Commercial/ Industrial Hospitals	Land Use Sub-CategorySingle FamilySenior HousingOther HousingOther HousingGeneral CommercialRetailGeneral IndustrialGeneral OfficeGas StationAutomatic Car WashSelf Service Car WashHotelFood Service QualityFood Service High TurnoverSit-downFood Service Fast FoodHospitals General	Number	Units of Measure DU DU TSF TSF TSF VSF Site Stall Room TSF TSF TSF TSF	x x x x x x x x x x x x x x x x x x x	Fee \$ \$ \$ \$ \$ \$ \$ \$ \$ \$ \$ \$ \$	e (\$) per Unit 709.00 210.00 498.00 948.00 189.00 755.00 1,775.00 4,728.00 2,362.00 533.00 3,663.00 7,681.00 10,754.00 888.00				
Land Use Category Residential Commercial/ Industrial Hospitals	Land Use Sub-CategorySingle FamilySenior HousingOther HousingOther HousingGeneral CommercialRetailGeneral IndustrialGeneral OfficeGas StationAutomatic Car WashSelf Service Car WashHotelFood Service QualityFood Service High TurnoverSit-downFood Service Fast FoodHospitals GeneralConvalescent	Number	Units of Measure DU DU TSF TSF TSF VSF Site Stall Room TSF TSF TSF TSF TSF	x x x x x x x x x x x x x x x x x x x	Fee \$ \$ \$ \$ \$ \$ \$ \$ \$ \$ \$ \$ \$	e (\$) per Unit 709.00 210.00 498.00 948.00 948.00 189.00 755.00 1,775.00 4,728.00 2,362.00 533.00 3,663.00 7,681.00 888.00 117.00				
Land Use Category Residential Commercial/ Industrial Hospitals Care Facilities Traffic Study	Land Use Sub-CategorySingle FamilySenior HousingOther HousingGeneral CommercialRetailGeneral IndustrialGeneral OfficeGas StationAutomatic Car WashSelf Service Car WashHotelFood Service QualityFood Service High Turnover Sit-downFood Service Fast FoodHospitals GeneralConvalescentDay Care	Number of Units	Units of Measure DU DU TSF TSF TSF VSF Site Stall Room TSF TSF TSF TSF TSF TSF TSF TSF	x x x x x x x x x x x x x x x x x x x	Fee \$ \$ \$ \$ \$ \$ \$ \$ \$ \$ \$ \$ \$	e (\$) per Unit 709.00 210.00 498.00 948.00 189.00 755.00 1,775.00 4,728.00 2,362.00 533.00 3,663.00 7,681.00 10,754.00 888.00 117.00 87.00				
Land Use Category Residential Commercial/ Industrial Hospitals Care Facilities Traffic Study	Land Use Sub-CategorySingle FamilySenior HousingOther HousingOther HousingGeneral CommercialRetailGeneral IndustrialGeneral OfficeGas StationAutomatic Car WashSelf Service Car WashHotelFood Service QualityFood Service High Turnover Sit-downFood Service Fast FoodHospitals GeneralConvalescentDay CareCase by Case	Number of Units	Units of Measure DU DU TSF TSF TSF VSF Site Stall Room TSF TSF TSF TSF TSF TSF TSF TSF	x x x x x x x x x x x x x x x x x x x	Fee \$ \$ \$ \$ \$ \$ \$ \$ \$ \$ \$ \$ \$	e (\$) per Unit 709.00 210.00 498.00 948.00 189.00 755.00 1,775.00 4,728.00 2,362.00 533.00 3,663.00 7,681.00 10,754.00 888.00 117.00 87.00				
Land Use Category Residential Commercial/ Industrial Hospitals Care Facilities Traffic Study City of Ventura I	Land Use Sub-CategorySingle FamilySenior HousingOther HousingGeneral CommercialRetailGeneral IndustrialGeneral OfficeGas StationAutomatic Car WashSelf Service Car WashHotelFood Service QualityFood Service High Turnover Sit-downFood Service Fast FoodHospitals GeneralConvalescentDay CareCase by CaseFee per Reciprocal Agreement, (if a	Number of Units	Units of Measure DU DU TSF TSF TSF Site Stall Room TSF TSF TSF TSF TSF TSF FSF Person ADT	x x x x x x x x x x x x x x x x x x x	Fee \$ \$ \$ \$ \$ \$ \$ \$ \$ \$ \$ \$ \$	e (\$) per Unit 709.00 210.00 498.00 948.00 948.00 189.00 755.00 1,775.00 4,728.00 2,362.00 533.00 3,663.00 7,681.00 888.00 117.00 87.00 59.09				

# **DISTRICT 10 (Ventura)**

[COUNTY RECIPROCAL FEE FOR CITY PROJECTS]

Fee Number \_\_\_\_\_

Date: \_\_\_\_

# County of Ventura TRAFFIC IMPACT MITIGATION FEE APPLICATION PUBLIC WORKS AGENCY TRANSPORTATION DEPARTMENT

800 South Victoria Avenue, Ventura, CA 93003-1620 (805) 654-2055 fax (805) 654-5169

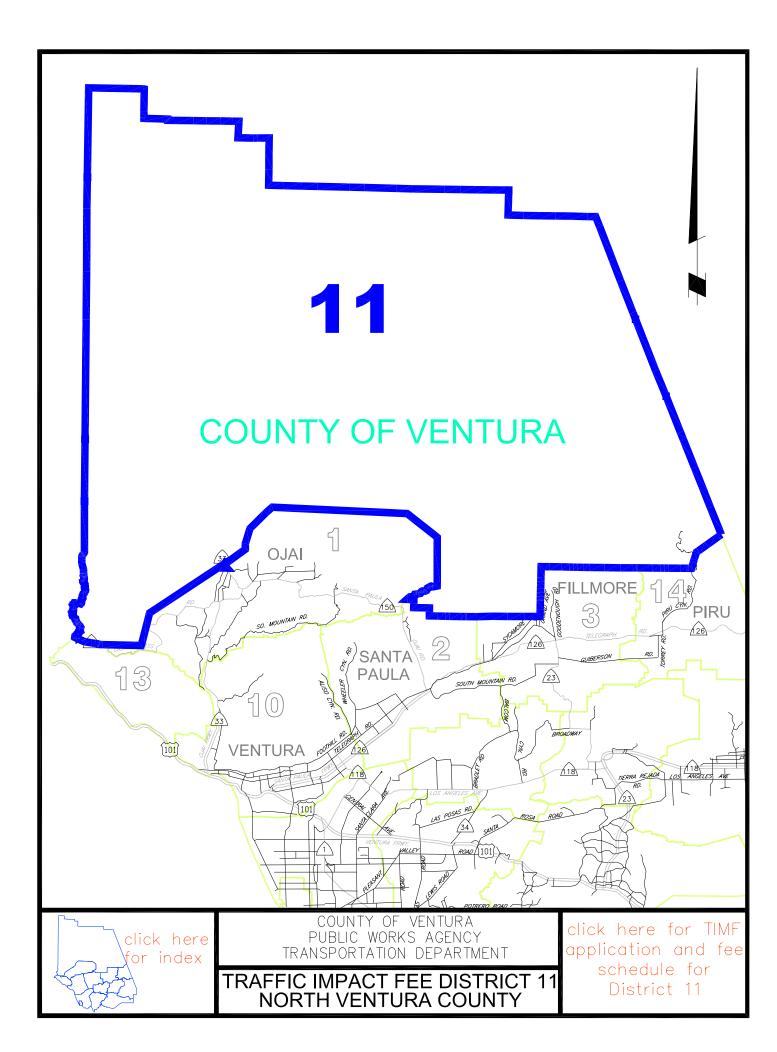
WESE TO CALCULATE COUNTY FEE FOR PROJECTS IN THE INCORPORATED AREA AND IN CITY OF VENTURA AREA OF INTEREST)

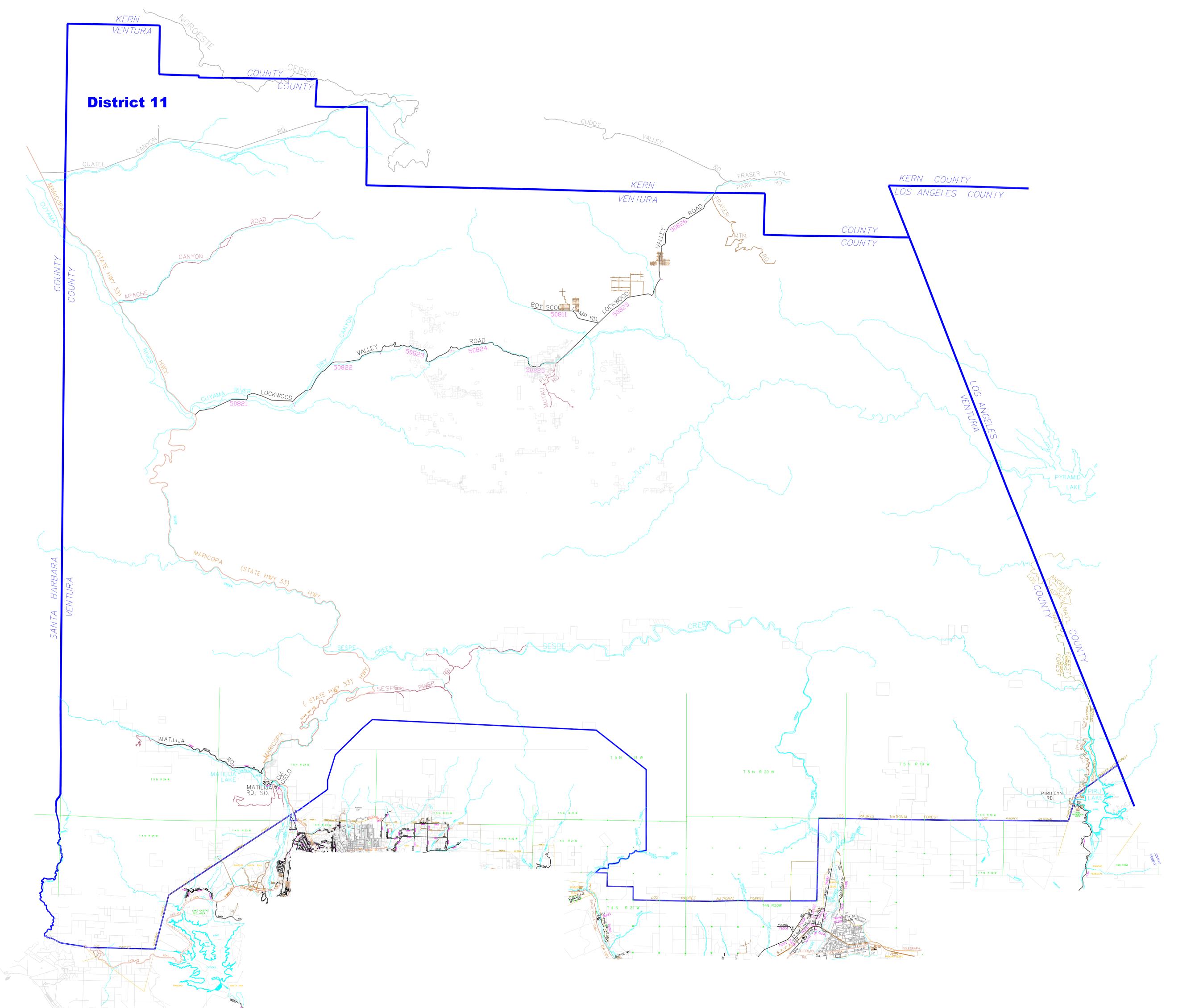
## THIS SECTION TO BE COMPLETED BY APPLICANT

Pursuant to Ordinance Number 4246 as approved by the County Bo	pard of Supervisors on October 23, 2001, the applicable City-County
Reciprocal Traffic Agreement, and according to the Chapter 6 of D	ivision 8 of the Ventura County Ordinance Code, I am paying County
of Ventura Traffic Impact Mitigation Fee in connection with the pro	pject described below.
Agent Name:	Applicant:
Mailing Valley	Mailing Address
Mailing Address:	Mailing Address:
City & ZIP:	City & ZIP:
Phone:	Phone:
Project Address:	
Project Description:	
Agent Signature:	Applicant Signature:

CTION TO BE COMPLI Land Use Sub-Category ngle Family nior Housing her Housing eneral CommercialRetail	Number of Units	Units of Measure DU DU	X X	Fee (\$) per Unit \$ 415.00	=	
nior Housing her Housing		DU		\$ 415.00	=	
her Housing	C					I I
	C		X	\$ 123.00	=	
eneral CommercialRetail		DU	x	\$ 291.00	=	
	8	TSF	х	\$ 554.00	=	
eneral Industrial		TSF	X	\$ 111.00	=	
eneral Office		TSF	х	\$ 441.00	2-	
s Station		VSF	X	\$ 1,038.00	Q	
tomatic Car Wash		Site	X	\$ 2,763.00	=	0
lf Service Car Wash		Stall	x	\$ 1,382.00	-	
otel		Room	х	\$ 311.00	=	
od Service Quality		TSF	X	\$ 2,142.00	=	
od Service High rnover Sit-down		TSF	Х	\$ 4,491.00	=	0 0
od Service Fast Food		TSF	Х	\$ 6,287.00	=	
ospitals General		TSF	Х	\$ 518.00	=	
onvalescent		Bed	Х	\$ 69.00	=	
ny Care		Person	Х	\$ 52.00	=	
se by Case		ADT	х	\$ 34.55	=	
Reciprocal Agreement, (if	applicable):	:			=	
strict Trust Fund Number: 6	5195-6110			TOTA	L FEE:	
	Address:			Check		Check #
	Phone: —			Cash Received by		
	as Station atomatic Car Wash If Service Car Wash otel od Service Quality od Service High rnover Sit-down od Service Fast Food ospitals General onvalescent ty Care use by Case Reciprocal Agreement, (if strict Trust Fund Number: 6	as Station itomatic Car Wash itomatic Car Wash if Service Car Wash itomatic Car Wash	ActivationVSFas StationVSFatomatic Car WashSiteIf Service Car WashStallIf Service Car WashStallotelRoomod Service QualityTSFod Service HighTSFod Service Fast FoodTSFospitals GeneralTSFonvalescentBeduy CarePersonse by CaseADTReciprocal Agreement, (if applicable):	as Station       VSF       x         atomatic Car Wash       Site       X         If Service Car Wash       Stall       x         otel       Room       x         od Service Quality       TSF       x         od Service High       TSF       x         rnover Sit-down       TSF       x         od Service Fast Food       TSF       x         ospitals General       TSF       x         onvalescent       Bed       x         ase by Case       ADT       x         Reciprocal Agreement, (if applicable):       Address:	eneral OfficeTSFx\$ 441.00as StationVSFx\$ 1,038.00atomatic Car WashSiteX\$ 2,763.00If Service Car WashStallx\$ 1,382.00otelRoomx\$ 1,382.00od Service QualityTSFx\$ 2,142.00od Service HighTSFx\$ 2,142.00od Service HighTSFx\$ 2,142.00od Service Fast FoodTSFx\$ 6,287.00ospitals GeneralTSFx\$ 6,287.00onvalescentBedx\$ 69.00ay CarePersonx\$ 52.00se by CaseADTx\$ 34.55Reciprocal Agreement, (if applicable):TOTAI Address:Check Phone:Cash	eneral OfficeTSFx $\$$ $441.00$ $=$ as StationVSFx $\$$ $1.088.00$ $=$ atomatic Car WashSiteX $\$$ $1.088.00$ $=$ If Service Car WashStallx $\$$ $1.382.00$ $=$ otelRoomx $\$$ $341.00$ $=$ od Service QualityTSFx $\$$ $2,142.00$ $=$ od Service HighTSFx $\$$ $2,142.00$ $=$ od Service HighTSFx $\$$ $6,287.00$ $=$ od Service Fast FoodTSFx $\$$ $6,287.00$ $=$ obspitals GeneralTSFx $\$$ $69.00$ $=$ onvalescentBedx $\$$ $69.00$ $=$ new caseADTx $\$$ $34.55$ $=$ Reciprocal Agreement, (if applicable): $=$ TOTAL FEE: $=$ Address:Address: $=$ Check

When complete -- copies to: Pink (Applicant); Yellow (Building and Safety), White and Goldenrod (Transportation Department); and others as directed by the Transportation Director .





DISTRICT 11 (North [COUNTY FEE]	ern Area)
	Fee Number
	Date:
20	County of Ventura FFIC IMPACT MITIGATION FEE APPLICATION PUBLIC WORKS AGENCY TRANSPORTATION DEPARTMENT 800 South Victoria Avenue, Ventura, CA 93003-1620 (805) 654-2055 fax (805) 654-5169 ITY FEE FOR PROJECTS IN THE UNINCORPORATED AREA WITHIN NORTHERN AREA TIMF DISTRICT)
	THIS SECTION TO BE COMPLETED BY APPLICANT
Reciprocal Traffic Agreement, and a	6 as approved by the County Board of Supervisors on October 23, 2001, the applicable City-County according to the Chapter 6 of Division 8 of the Ventura County Ordinance Code, I am paying County of See in connection with the project described below.
Agent Name:	Applicant:
Mailing Address:	Mailing Address:
City & ZID	City & ZIP:

City & ZIP:

Phone:

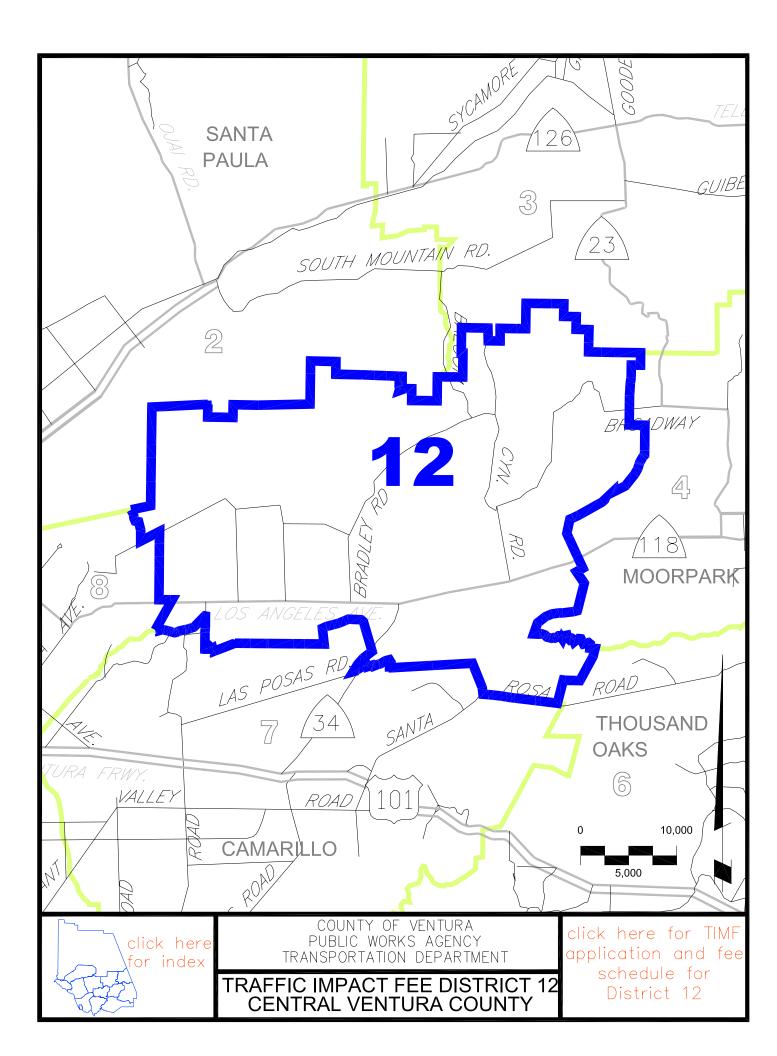
Project Address:

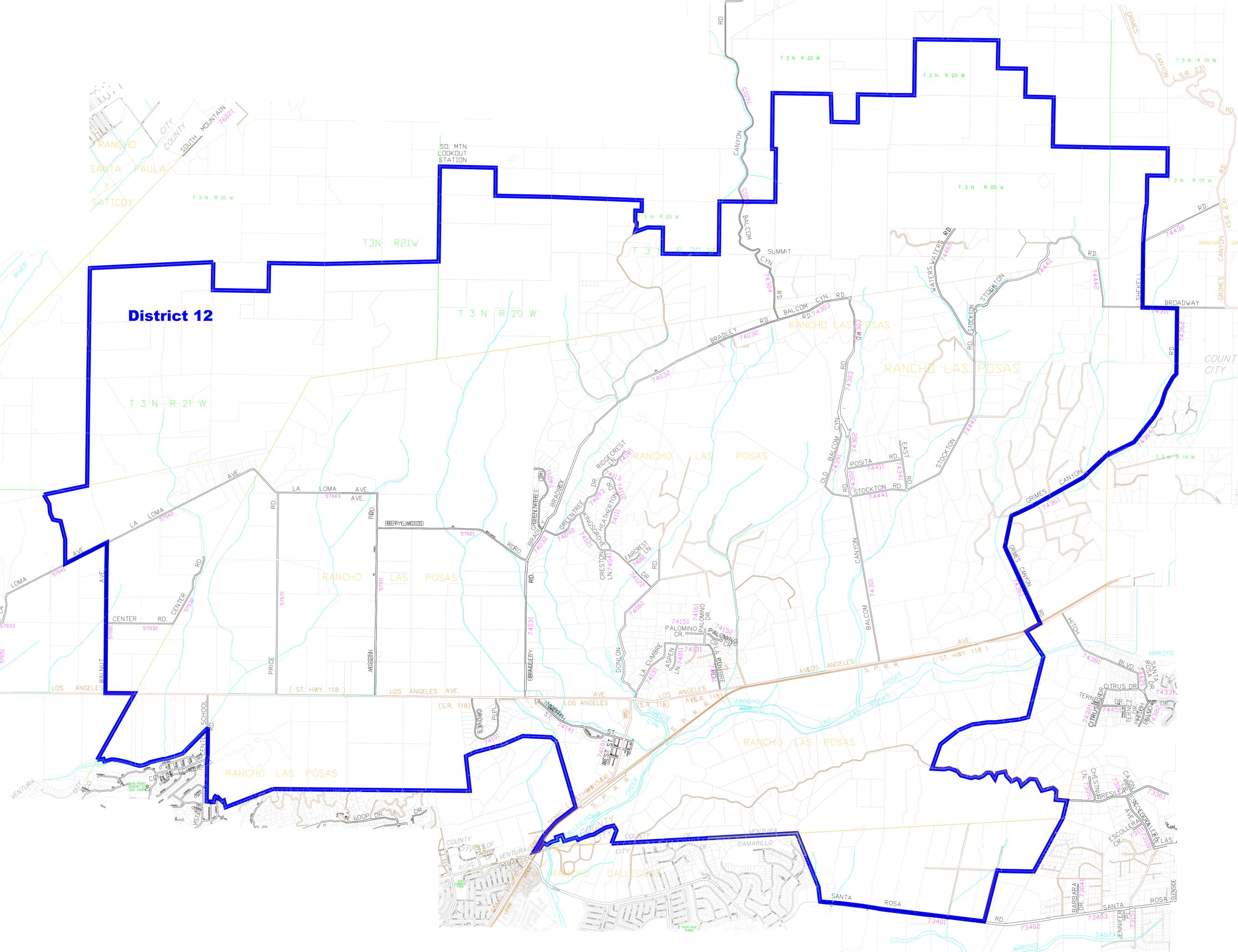
Project Description:

Agent Signature:

Applicant Signature:

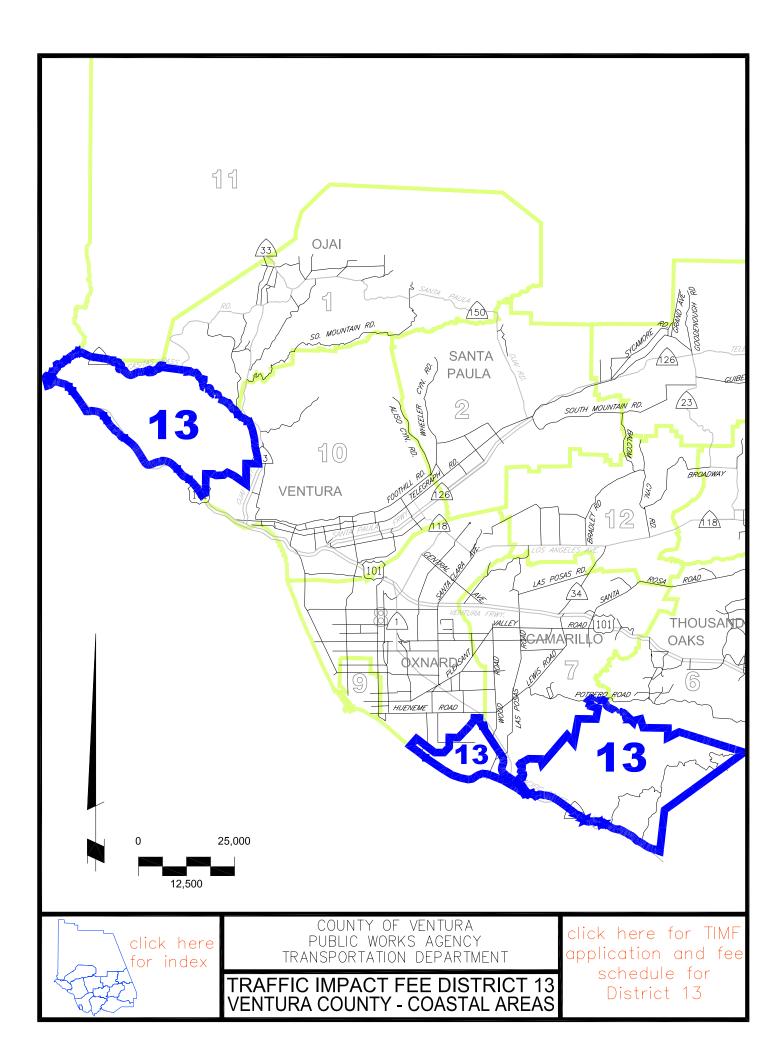
CategorySub-Categoryof UnitsResidentialSingle FamilySenior HousingSenior HousingOther HousingSenior HousingCommercial/ IndustrialGeneral CommercialRetailSenior HousingGeneral IndustrialGeneral OfficeSenior HousingGeneral OfficeGeneral OfficeSelf Service Car WashAutomatic Car WashSelf Service Car WashHotelFood Service QualityFood Service High Turnover Sit-downSit-downHospitals Care FacilitiesHospitals General ConvalescentConvalescent	Measure DU DU TSF TSF TSF Site Stall Room TSF TSF	x x x x x x x x x x x x x x x x x x x	\$ \$ \$ \$ \$ \$ \$ \$ \$ \$ \$ \$ \$ \$ \$ \$ \$ \$ \$	Unit 937.00 281.00 653.00 1,248.00 250.00 999.00 2,341.00 6,238.00 3,120.00 703.00 4,837.00 0,141.00	Ę	
Other Housing         Other Housing         Commercial/         Industrial         General CommercialRetail         General Industrial         General Office         Gas Station         Automatic Car Wash         Self Service Car Wash         Hotel         Food Service Quality         Food Service High Turnover         Sit-down         Food Service Fast Food         Hospitals         Care Facilities	DU TSF TSF VSF Site Stall Room TSF TSF	X X X X X X X X	\$ \$ \$ \$ \$ \$ \$ \$ \$ \$ \$ \$ \$ \$ \$ \$ \$ \$ \$	653.00 1,248.00 250.00 999.00 2,341.00 6,238.00 3,120.00 703.00 4,837.00		
Commercial/ Industrial General CommercialRetail General Industrial General Office Gas Station Automatic Car Wash Self Service Car Wash Hotel Food Service Quality Food Service High Turnover Sit-down Food Service Fast Food Hospitals Care Facilities	TSF TSF TSF Site Stall Room TSF TSF	X X X X X X X X	\$ \$ \$ \$ \$ \$ \$ \$ \$	1,248.00 250.00 999.00 2,341.00 6,238.00 3,120.00 703.00 4,837.00		
Industrial General Industrial General Office Gas Station Automatic Car Wash Self Service Car Wash Hotel Food Service Quality Food Service High Turnover Sit-down Food Service Fast Food Hospitals Care Facilities	TSF TSF VSF Site Stall Room TSF TSF	x x x x	\$ \$ \$ \$ \$ \$ \$ \$ \$	250.00 999.00 2,341.00 6,238.00 3,120.00 703.00 4,837.00		
Industrial General Industrial General Office Gas Station Automatic Car Wash Self Service Car Wash Hotel Food Service Quality Food Service High Turnover Sit-down Food Service Fast Food Hospitals Care Facilities	TSF VSF Site Stall Room TSF TSF	x x x x	\$ \$ \$ \$ \$ \$	999.00 2,341.00 6,238.00 3,120.00 703.00 4,837.00		<b>S</b>
Gas Station         Automatic Car Wash         Self Service Car Wash         Hotel         Food Service Quality         Food Service High Turnover         Sit-down         Food Service Fast Food         Hospitals         Care Facilities	VSF Site Stall Room TSF TSF	x x x x	\$ \$ \$ \$ \$	2,341.00 6,238.00 3,120.00 703.00 4,837.00	=	
Automatic Car Wash         Self Service Car Wash         Hotel         Food Service Quality         Food Service High Turnover         Sit-down         Food Service Fast Food         Hospitals         Care Facilities	Site Stall Room TSF TSF	x x x x	\$ \$ \$ \$	6,238.00 3,120.00 703.00 4,837.00	=	\$ \$ \$
Self Service Car Wash	Stall Room TSF TSF	x x x	\$ \$ \$	3,120.00 703.00 4,837.00	=	. 0
Hotel Food Service Quality Food Service High Turnover Sit-down Food Service Fast Food Hospitals Care Facilities	Room TSF TSF		\$ \$	703.00 4,837.00	=	
Food Service Quality         Food Service High Turnover         Sit-down         Food Service Fast Food         Hospitals         Care Facilities	TSF TSF		\$	4,837.00	Ę	
Food Service High Turnover         Sit-down         Food Service Fast Food         Hospitals         Care Facilities	TSF				F	
Sit-down       Food Service Fast Food       Hospitals       Care Facilities		x	\$ 1	0.141.00		
Hospitals Hospitals General	TSF				1	
Care Facilities		х	\$ 1	4,195.00	=	
	TSF	х	\$	1,169.00		
	Bed	x	\$	155.00	-	
Day Care	Person	х	\$	115.00	=	
Traffic Study Case by Case	ADT	x	\$	78.01	=	
District Trust Fund Number: 6195-6111				TOTA	L FEE:	
Payee Name: Address:				Check		Check #
City, State, ZIP: Phone:				Cash		

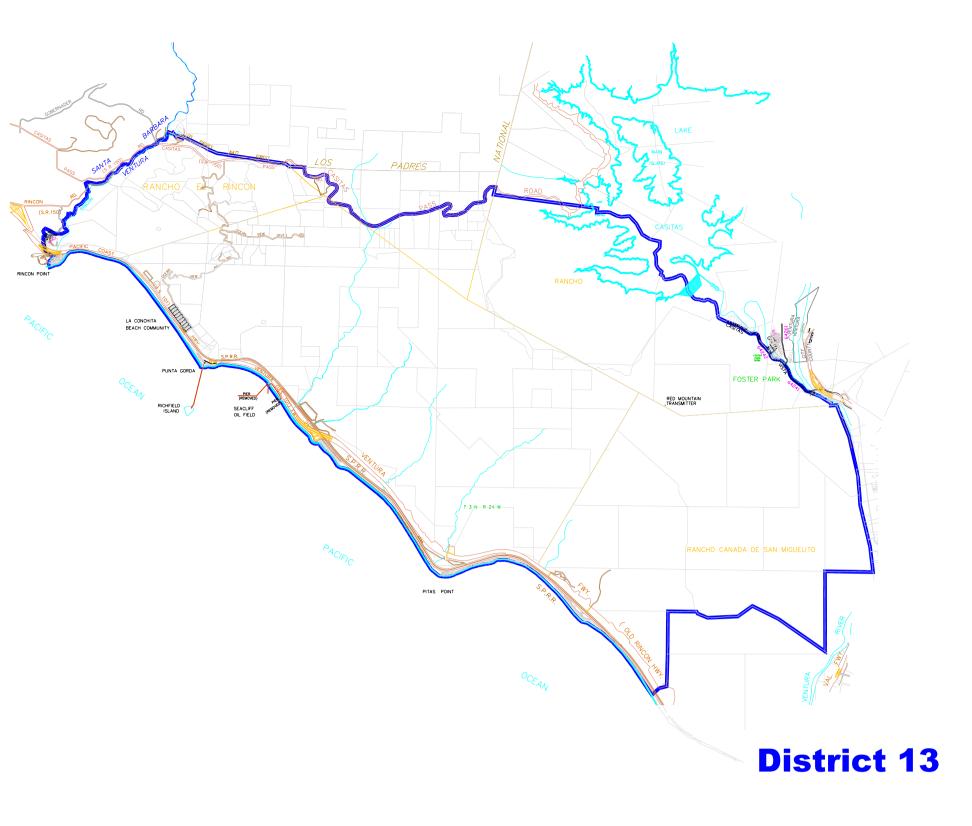


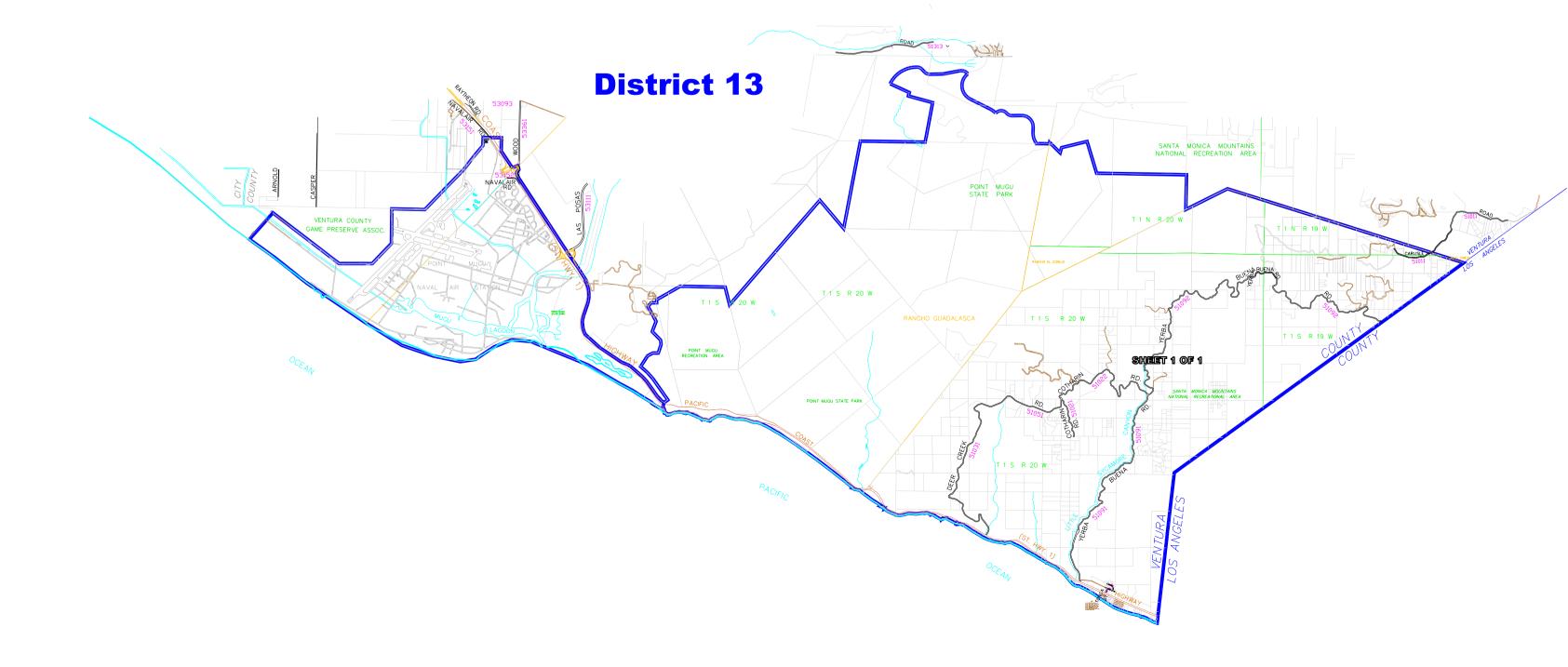




1	IIIS SECTION TO BE COM							
Land Use	Land Use	Number	Units of		Fee (\$) per			
Category	Sub-Category	of Units	Measure	x	Unit	=		
Residential	Single Family		DU	Ox )	\$ 1,661.00	=		
	Senior Housing		DU	X	\$ 500.00	=		
	Other Housing		DU	x	\$ 1,162.00	=		
Commercial/	General CommercialRetail	0	TSF	Х	\$ 2,219.00	=		
Industrial	General Industrial		TSF	X	\$ 445.00	=		
	General Office		TSF	x	\$ 1,775.00	6		
	Gas Station		VSF	x	\$ 4,158.00			
	Automatic Car Wash		Site	х	\$ 11,084.00	=		
	Self Service Car Wash		Stall	x	\$ 5,543.00	=		
	Hotel		Room	X	\$ 1,247.00	=		
	Food Service Quality		TSF	x	\$ 8,589.00	Ē		
	Food Service High Turnover Sit-down		TSF	x	\$ 18,011.00	=		
	Food Service Fast Food		TSF	x	\$ 25,217.00	=		
Hospitals	Hospitals General		TSF	х	\$ 2,078.00			
Care Facilities	Convalescent		Bed	x	\$ 278.00		0	
	Day Care		Person	х	\$ 208.00	=		0
Traffic Study	Case by Case		ADT	х	\$ 138.56	=		
	District Trust Fund Number:	6195-6112			TOTA	L FEE:		
Pavee Name:		Address:			Check		Check #	
5		Phone:			Cash			
,, Suuc, 211 .		1 none			Received by:			

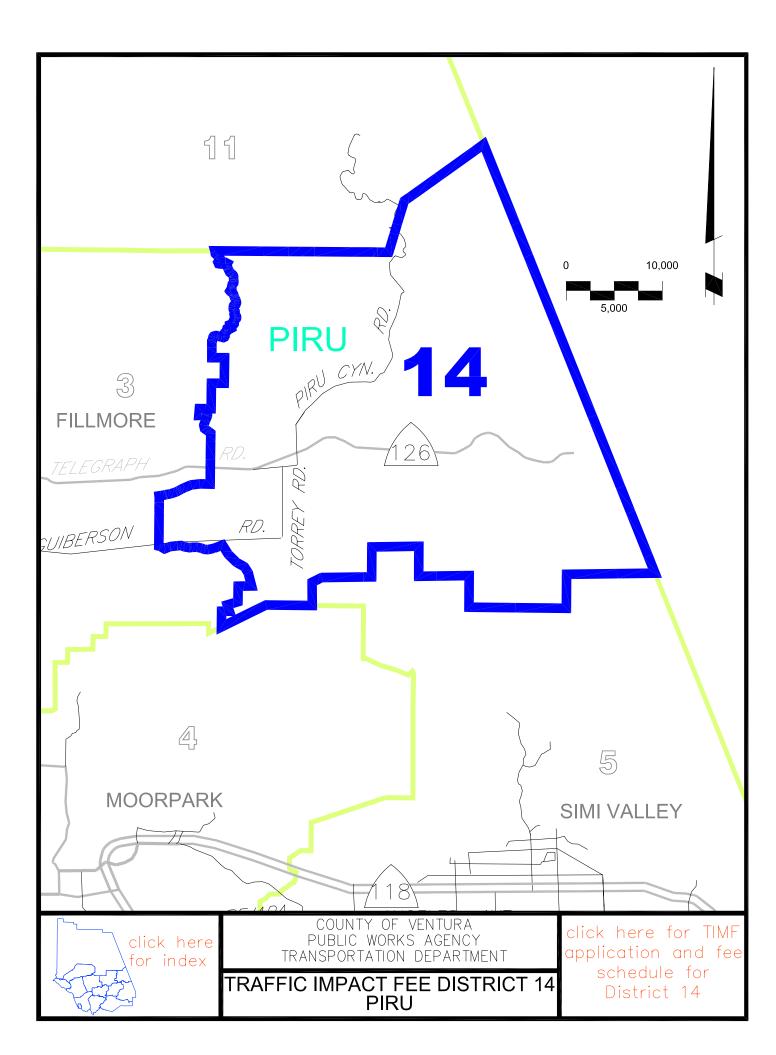


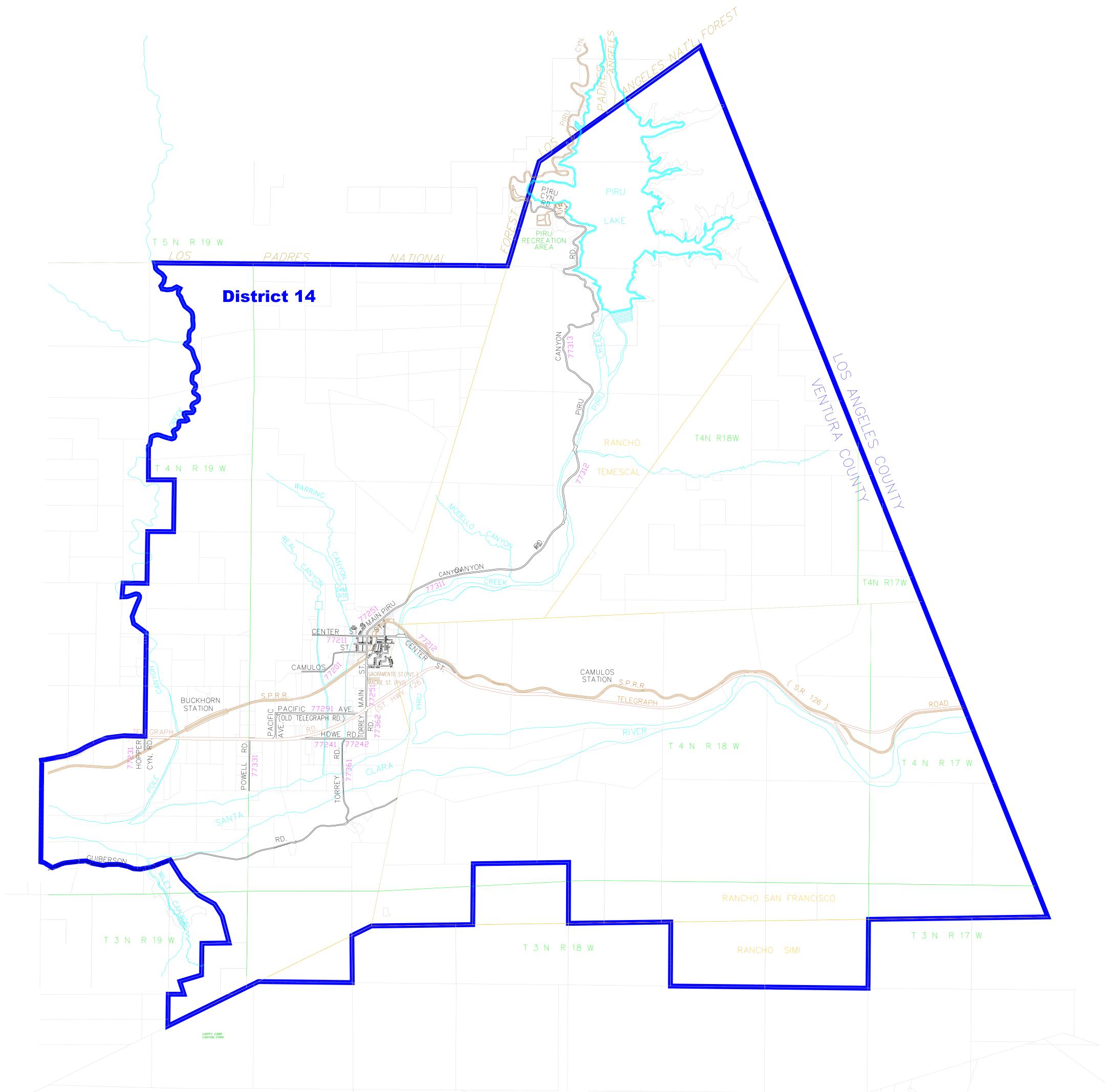






TI	HIS SECTION TO BE COMP	LETED BY	THE TRAN	SPOR	ГАТІ	ON DEP	ARTM	IENT	
Land Use Category	Land Use Sub-Category	Number of Units	Units of Measure	x		(\$) per Unit	=		
Residential	Single Family		DU	Cx	\$	123.00	=		
	Senior Housing		DU	X	\$	37.00	=		
	Other Housing		DU	х	\$	86.00	=		
Commercial/	General CommercialRetail	0	TSF	X	\$	167.00	=		
Industrial	General Industrial		TSF	X	\$	34.00	=		
	General Office		TSF	X	\$	131.00	6		
	Gas Station		VSF	x	S	313.00	-		
	Automatic Car Wash		Site	х	\$	829.00	5		
	Self Service Car Wash		Stall	x	\$	413.00	=		
	Hotel		Room	X	\$	94.00			
	Food Service Quality		TSF	x	\$	642.00	E		
	Food Service High Turnover Sit-down		TSF	x	\$	1,345.00	Ш		
	Food Service Fast Food		TSF	x	\$	1,885.00	=		
Hospitals	Hospitals General		TSF	х	\$	155.00	A		
Care Facilities	Convalescent		Bed	х	\$	22.00		0	
	Day Care		Person	x	\$	12.00	=		0
Traffic Study	Case by Case		ADT	x	\$	10.35	=		
	District Trust Fund Number:	6195-6113				TOTA	L FEE:		
Payee Name:		Address:				Check		Check #	
City, State, ZIP:		Phone:				Cash			
					Rec	eived by:			





[COUNTY FEE]					Fee Number		
(USE T	TRANS 800 South V	T MITIGA BLIC WOF PORTATIC Victoria Avenue 05) 654-2055	RKS AGENC DN DEPARTI c, Ventura, CA 93 fax (805) 654-3	Y MEN' 3003-1 5169	<b>Г</b> 620		DISTRICT)
	THIS SECTION	TO BE CO	MPLETED BY	Y API	PLICANT		
<b>Reciprocal Traffic</b>	ance Number 4246 as approved by the Agreement, and according to the Chap npact Mitigation Fee in connection wit	pter 6 of Divisi	on 8 of the Ventu	n Octol 1ra Cot	per 23, 2001, the a unty Ordinance Co	applicab ode, I an	le City-County n paying County
Agent Name:			Applicant:				
Mailing Address:			Mailing Addres	s:			
City & ZIP:			City & ZIP:				
Phone:							
Project Address: . Project Descriptio Agent Signature:		4	Applicant Sign	ature:			
			6				
	HIS SECTION TO BE COMP			PORT		ARTM	ENT
Land Use Category	Land Use Sub-Category	Number of Units	Units of Measure	х	Fee (\$) per Unit	=	
Residential	Single Family		DU	X	\$ 266.00	=	
	Senior Housing		DU	x	\$ 81.00	=	
	Other Housing		DU	x	\$ 188.00	=	
Commercial/	General CommercialRetail	-0	TSF	Х	\$ 359.00	=	
Industrial	General Industrial		TSF	x	\$ 73.00	=	
	General Office		TSF	X	\$ 285.00	4	
	Gas Station	ľ.	VSF	x	\$ 670.00	-	
	Automatic Car Wash		Site	х	\$ 1,786.00		
	Self Service Car Wash		Stall	x	\$ 895.00	=	
	Hotel		Room	x	\$ 200.00	i i	

TSF

TSF

TSF

TSF

Bed

Person

ADT

Address: \_

Phone: \_

Food Service -- Quality

Food Service -- Fast Food

Hospitals -- General

Convalescent

Case by Case

Day Care

Sit-down

Hospitals --

Care Facilities

Traffic Study

Payee Name:

City, State, ZIP: \_

Food Service -- High Turnover

District Trust Fund Number: 6195-6114

x \$

\$

\$

\$

\$

\$

х

х

х

х

х

х

1,382.00

,900.00

4,063.00

335.00

41.00

35.00

22.32

Check

Cash

Received by:

=

=

=

Check # \_\_\_\_

TOTAL FEE:

## **DISTRICT 14 (Piru Area)**

[COUNTY AUGMENTATION FEE]

Fee Number

#### Date: \_\_\_\_\_

#### **County of Ventura** TRAFFIC IMPACT MITIGATION FEE APPLICATION PUBLIC WORKS AGENCY TRANSPORTATION DEPARTMENT

800 South Victoria Avenue, Ventura, CA 93003-1620

(805) 654-2055 fax (805) 654-5169

(USE TO CALCULATE COUNTY FEE FOR PROJECTS IN THE UNINCORPORATED AREA WITHIN PIRU AREA TIMF DISTRICT)

#### THIS SECTION TO BE COMPLETED BY APPLICANT

Pursuant to Ordinance Number 4500 as approved by the County Board of Supervisors on December 13, 2016, the applicable City-County Reciprocal Traffic Agreement, and according to the Chapter 6 of Division 8 of the Ventura County Ordinance Code, I am paying County of Ventura Traffic Impact Mitigation Fee in connection with the project described below.

\_\_\_\_\_ City & ZIP: \_\_\_\_\_

Agent Name: \_\_\_\_

\_\_\_\_\_ Applicant: \_\_\_

Mailing Address: \_\_\_\_\_ Mailing Address: \_\_\_\_\_

City & ZIP: \_\_\_\_\_

Phone: \_\_\_\_

Phone: \_\_\_\_\_

Project Address: \_\_\_\_\_

Project Description:

Agent Signature: \_\_\_\_

Applicant Signature:

Т	THIS SECTION TO BE COMPLETED BY THE TRANSPORTATION DEPARTMENT										
Land Use Category	Land Use Sub-Category	Number of Units	Units of Measure	x	Fee (\$) per Unit	=					
Residential	Single Family (12 trips)		DU	x	\$ 1,495.92	=					
	Senior Housing		DU	x	\$ 448.78	=					
	Other Housing (8.4 trips)		DU	x	\$ 1,047.14	=					
Commercial/	General CommercialRetail		TSF	x	\$ 1,994.56	=					
Industrial	General Industrial		TSF	x	\$ 398.91	=					
	General Office		TSF	x	\$ 1,595.65	=					
	Gas Station		VSF	x	\$ 3,739.80	=					
	Automatic Car Wash		Site	х	\$ 9,972.80	=					
	Self Service Car Wash		Stall	х	\$ 4,986.40	=					
	Hotel		Room	х	\$ 1,121.94	=					
	Food Service Quality		TSF	x	\$ 7,728.92	=					
	Food Service High Turnover Sit-down		TSF	x	\$ 16,714.95	=					
	Food Service Fast Food		TSF	x	\$ 22,688.12	=					
Hospitals Care Facilities	Hospitals General		TSF	x	\$ 18,699.00	=					
Care Facilities	Convalescent		Bed	x	\$ 249.32	=					
	Day Care		Person	x	\$ 186.99	=					
Traffic Study	Case by Case		ADT	x	\$ 124.66	=					
	TOTA	L FEE:									
Payee Name: _	Payee Name: Address:						Check #				
City, State, ZIP:	City, State, ZIP: Phone:										

Accessory dwelling unit (ADU) is under 750 square feet (SF). Per State Senate Bill No. 13, no impact fees are to be collected effective January 1,2020.

#### TRAFFIC IMPACT MITIGATION FEES (VENTURA COUNTY ORDINANCE CODE Section 4246)

Effective: January 8, 2002

# **TABLE OF CONTENTS**

**GENERAL INFORMATION** 

Background

Why?

Affected Area

When Collected

Procedures

**Common Questions** 

Calculation Examples

LAND USE CATEGORY EXPLANATIONS

Measurement Unit Notes

TIMF Districts Map

TIMF Forms Index

#### TRAFFIC IMPACT MITIGATION FEES (VENTURA COUNTY ORDINANCE CODE Section 4246)

Effective: January 8, 2002

#### **GENERAL INFORMATION**

#### Background

Several events during the last fifteen years have impacted the ability of the County of Ventura to fund roadway and highway improvements required as a result of new development. Ventura County Ordinance 4246 established the Traffic Impact Mitigation Fee to fund these improvements. The Ordinance became effective January 8, 2002.

#### Why?

The fee provides a method of assessing on a project by project basis, a "fair share" portion of the cost of the projected road improvements in the County unincorporated area. Without the Traffic Impact Mitigation Fee, a project proponent might be expected to pay a disproportionate amount, be delayed indefinitely, or alternatively, there would be no funding for such projected road improvements.

#### Affected Area

The Ordinance affects all development projects in the unincorporated area the increase traffic. The County has been divided into fourteen districts. The fees vary amongst these districts depending on the number of projects to be funded. If the project is in the Area of Interest of a city, an additional fee to compensate for impact on city streets may be required. Projects located in cities, where there is a reciprocal traffic impact mitigation agreement in effect, may be required to pay a county fee. Reciprocal agreements are currently in effect with cities of Oxnard, Camarillo, and Agoura Hills.

#### **See District Map Index**

#### When Collected

The fee will be collected prior to the issuance of the Building Permit, unless no Building Permit is required. In such cases, the fee must be paid prior to the issuance of the zoning clearance.

#### **See District forms Index**

#### Procedures

The Traffic Impact Mitigation Fee is intended to be calculated and collected at the Transportation Encroachment Permit Counter located on the third floor in the County Government Center. You may also contact us at (805) 654-2055 and we can process

your payment and application by mail. (If a city fee is also required, you may have to contact the appropriate city.) Simple projects, such as a single-family dwelling unit can usually be handled quickly on a walk-in basis. If your project is complex, it may require traffic engineering analysis and two-three days to process.

Building and Safety will not issue a Building Permit unless the applicant can show proof of payment or verification that the project does not require payment of a Traffic Impact Mitigation Fee.

## Common Questions

- 1. Is there a traffic fee for adding on to my home? There is no fee for an addition to a residential unit, unless another dwelling unit results from the addition (e.g., a second dwelling unit).
- 2. Is there a traffic fee for a change of use? If the new use generates less or an equal amount of traffic, there is no fee. If the new use generates more traffic, the fee will be based on the difference in traffic generated, not the entire amount.
- 3. Do I have to pay the tabulated values? No, you may have a traffic study prepared by an approved engineer, and calculate the fee on a per trip basis. The per trip fee amount varies per district. You have the option of using either method, however, your traffic study must be reviewed and approved by the Public Works Agency.
- 4. Other questions, contact County Transportation Department at (805) 654-2055 or (805) 654-2047.

#### Calculation Examples

#### Example 1:

With a traffic study - use ADT and Fee per trip.

To determine the County fee, the ADT generated by the project is multiplied by the applicable fee district per trip. For example, for a project located in district 10, the per trip fee is 34.55. If the project ADT equals 100, the fee equals 100 x 34.55 = 33,455.00.

#### Example 2:

Without a traffic study - use tabulated values.

The Planning Department will determine the land use category, and the fee will be calculated using the applicable district fee. For example, if a project description consists of ten single-family dwellings in district 10, the fee equals  $10 \times 415.00 = 4,150.00$ .

See District Map Index See District forms Index

#### TRAFFIC IMPACT MITIGATION FEES (VENTURA COUNTY ORDINANCE CODE Section 4246)

Effective: January 8, 2002

#### Effective: January 8, 2002

#### LAND USE CATEGORY EXPLANATIONS

#### Example of Land Use Category Explanations:

(Note: This is a partial listing)

Single Family – Single family residential dwelling unit.

**Other Housing** - All other residential development including but not limited to duplex, triplex, second dwelling units, farm worker or caretaker units, condominiums, etc.

**General Commercial Retail** - Arcades, apparel shops, auto dealers, convenience markets, discount stores, hardware or paint stores, health clubs, gymnasiums/spas, lumber yards, private schools, retail outlets, shopping centers, specialty stores, supermarkets, truck stops, wholesale stores, hotel - convention center.

**General Industrial** - Manufacturing, repair and reconditioning facilities, agricultural processing or packaging plants, wineries, laboratories.

**General Office** - General offices, insurance offices, lending offices, real estate offices, stockbroker or financial advisor, banks, medical, dental, veterinary offices.

**Food Service** - Restaurants, cafes, cafeterias, bars, taverns, nightclubs. Food service is subdivided as follows:

Quality - turnover rates one hour or greater, generally do not serve breakfast.

High turnover/sit down - Turnover rates less than one hour, generally open for breakfast, lunch and dinner, often belong to a chain organization.

Fast Food - Large carry out clientele, extended hours of service, such as Taco Bell, Burger King, McDonalds (with or without drive-thru).

#### \* Measurement Unit Notes:

- 1. DU = Dwelling Unit
- 2. TSF = Thousand square feet of gross building area, or portion thereof
- 3. VFS = Vehicle Fueling Station
- 4. Person = Student, pupil, client, or patient served
- 5. ADT = Average Daily Traffic

See District Map Index See District forms Index